

Surname	
Other Names	
Centre Number	
Candidate Number	
Candidate Signature	

# Level 3 Certificate MATHEMATICAL STUDIES

Paper 1

1350/1

Wednesday 15 May 2019 Morning

Time allowed: 1 hour 30 minutes

For this paper you must have:

- a clean copy of the Preliminary Material and Formulae Sheet (enclosed)
- a scientific calculator or a graphics calculator
- a ruler.

At the top of the page, write your surname and other names, your centre number, your candidate number and add your signature.



#### INSTRUCTIONS

- Use black ink or black ball-point pen. Pencil should only be used for drawing.
- Answer ALL questions.
- You must answer each question in the space provided.
   Do not write on blank pages.
- Show all necessary working; otherwise marks for method may be lost.
- Do all rough work in this book. Cross through any work you do not want to be marked.
- The FINAL answer to questions should be given to an appropriate degree of accuracy.
- You may NOT refer to the copy of the Preliminary Material that was available prior to this examination.
   A clean copy is enclosed for your use.



#### **INFORMATION**

- The marks for questions are shown in brackets.
- The maximum mark for this paper is 60.
- You may ask for more answer or graph paper, which must be tagged securely to this answer booklet.
- The paper reference for this paper is 1350/1.

DO NOT TURN OVER UNTIL TOLD TO DO SO





Answer ALL of	uestions	in th	ne s	paces	provided.

1	Jenny is carrying out a survey about cars passing her school.		
1 (a)	She records the colour of each car.		
	Circle the TWO words data she is collecting.	that describe the type of [2 marks]	
	quantitative	secondary	
	primary	qualitative	
1 (b)	She records the year of registration of every 20th car that passes, starting with the first car that passes.		
	Explain why this is NC [1 mark]	OT a random sample.	





**Use STUDENT LOANS from the Preliminary Material.** 

2 Andrew started university in September 2015 and took out a student loan.

He graduated from university in July 2018 and started work with an annual salary of £18000

He receives a pay rise of 5% every January and an inflationary increase of 2% every April.

The spreadsheet shows some information about his salary.

	Α	В	С
1	2018	July	18 000.00
2	2019	Jan	18 900.00
3	2019	April	19 278.00
4	2020	Jan	20241.90
5	2020	April	
6	2021	Jan	
7	2021	April	

2 (a) Circle the formula that gives the correct value for cell C4 [1 mark]

=C3\*1.02 =C3\*1.05

=C3\*1.2 =C3\*1.5



2 (b)	Complete the spreadsheet.  Give each value correct to the nearest penny.  [2 marks]
2 (c)	In which month and year will Andrew have to start paying back his student loan? [1 mark]
	Answer





? (d)	Work out Andrew's first MONTH'S student loan repayment. [4 marks]
	Answer £



A report has claimed that, due to streaming, modern technology is responsible for reducing the length of song introductions (intros).

Steven collected data from two different time

Steven collected data from two different time periods, 1970 to 2000 and 2010 to 2018, to test this claim.

Length of intro	in seconds
1970 to 2000	2010 to 2018
120	20
78	10
65	14
65	18
52	9
32	22
50	23
20	12
68	6
41	14
39	19
56	15
72	10
59	15
61	16
87	23
48	15
62	21
27	28






3 (a)	Complete the table below to show the summary statistics for 1970 to 2000 [4 marks]

	Lowest value	Lower quartile	Median	Upper quartile	Highest value
1970 to 2000					
2010 to 2018	6	12	15	21	28



3 (b) Draw box and whisker plots on the grid below to represent the two sets of data. [3 marks]



0 10 20 30 40 50 60 70 80 90 100 110 120 Length of intro in seconds



3 (c)	Make TWO comparisons of the lengths of song intros from the two sets of data. [2 marks]
	Comparison 1
	Comparison 2



4	Yasmin wants to save money for her newborn son to go to university when he is 18
	She wants to invest some money in a savings account so he will have at least £20 000 in 18 years' time.
	She opens a savings account at 5.5% compound interest per year for 18 years.
	Work out the minimum amount she needs to invest. [3 marks]
	Answer £
	7113WGI &



5	Estimate the total amount of time PER YEAR taken by ALL the students in an average year 10 class to get ready to go to school in the morning.
	State any assumptions that you make.
	You MUST show your working. [4 marks]








6	Mia has just bought a house for £230 000
	Mia's house is expected to increase in price by 2.5% per year, correct to 2 significant figures.
	Work out the minimum expected increase in the price of her house in 2 years' time. [4 marks]
	Answer £



7	Use 'Income Tax and National Insurance 2018–2019' from the Preliminary Material.
	Mike is an engineer.
	His salary is £42 500 per year.
	He pays income tax and National Insurance but has no other deductions.
	His net pay is £2690.07 per MONTH.
	Mike wants to buy a new house but can't afford the mortgage payments.
	He says, "If my net pay increased by £270 per month I could afford the mortgage payments."
	Mike is promoted to supervisor.
	His salary increases by £5250 per YEAR.
	Can he now afford the mortgage payments?
	You MUST show your working. [10 marks]



















There are 120 applicants for a new television show.

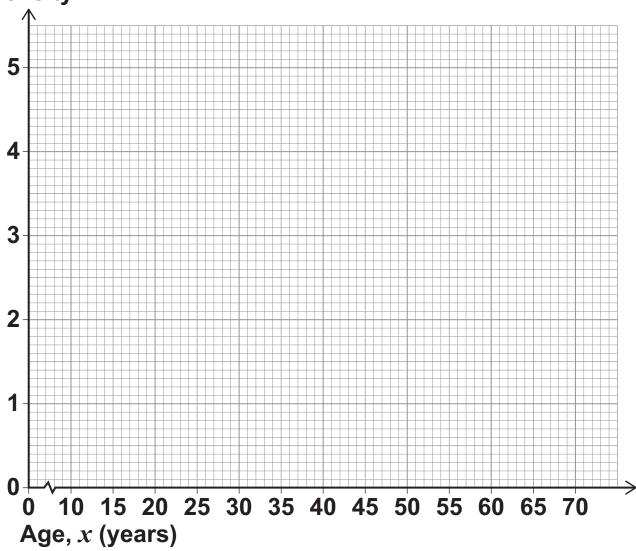
The table shows information about their ages.

Age, x (years)	Frequency
18 ≤ <i>x</i> < 25	14
$25 \leq x \leq 40$	36
<b>40</b> ≤ <i>x</i> < <b>50</b>	48
50 ≤ <i>x</i> < 70	22



8 (a) Draw a histogram to represent this information. [2 marks]



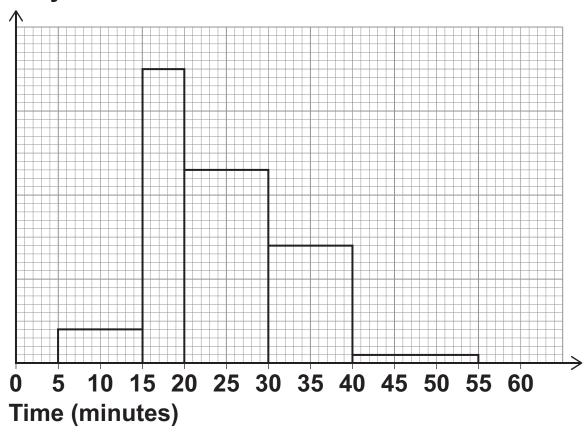




8 (b) The 120 applicants were all given a task to complete.

The histogram represents the times they took to complete the task.

## Frequency density





Those applicants who completed the task in 18 minutes or less were selected for the show.

elected	ioi tiit	<del>,</del> 31104	v. [ <del></del> 111	iai kəj	
nswer					



8 (c) The television manager wants to interview some of the applicants about their experience of doing the task.

Here is some more information about the applicants.

	Age, x (years)				
	18 ≤ <i>x</i> < 25	<b>25</b> ≤ <i>x</i> < <b>40</b>	<b>40</b> ≤ <i>x</i> < <b>50</b>	<b>50</b> ≤ <i>x</i> < <b>70</b>	
Male	5	19	12	8	
Female	9	17	36	14	

The manager wants a sample of 50 applicants, stratified by age group and gender.

How many females from the age group  $40 \le x < 50$  should he select? [2 marks]

Answer <sub>.</sub>			





9 (a) Use 'Great Britain's motorways' from the Preliminary Material.

Here is a map of the M1 motorway. It is drawn to scale.



The motorway has three lanes each way for just over half its length.

Nearly all of the remainder of the motorway is four lanes each way.

The distance from Northampton to Luton along the motorway is 36 miles.

The cost of resurfacing a motorway is £15 per square metre.

1 mile ≈ 1600 metres.



Estimate the cost of resurfacing the whole of the M1 motorway.
Your estimate should include the hard shoulder.
State any assumptions you make.
You MUST show your working. [10 marks]








9 (b)	Explain HOW your answer may have been affected by an assumption you made. [1 mark]		

#### **END OF QUESTIONS**

For Examiner's Use		
Question	Mark	
1		
2		
3		
4		
5		
6		
7		
8		
9		
TOTAL		

#### Copyright information

For confidentiality purposes, from the November 2015 examination series, acknowledgements of third-party copyright material are published in a separate booklet rather than including them on the examination paper or support materials. This booklet is published after each examination series and is available for free download from www.aqa.org.uk after the live examination series.

Permission to reproduce all copyright material has been applied for. In some cases, efforts to contact copyright-holders may have been unsuccessful and AQA will be happy to rectify any omissions of acknowledgements. If you have any queries please contact the Copyright Team, AQA, Stag Hill House, Guildford, GU2 7XJ.

Copyright © 2019 AQA and its licensors. All rights reserved.

#### G/TI/Jun19/1350/1/E3



11