

Please write clea	arly in block capitals.		
Centre number		Candidate number	
Surname			_
Forename(s)			
Candidate signat	ure		

GCSE COMBINED SCIENCE: SYNERGY



Higher Tier

Paper 1 Life and environmental sciences

Tuesday 15 May 2018

Afternoon

Time allowed: 1 hour 45 minutes

Materials

For this paper you must have:

- a ruler
- a scientific calculator
- the periodic table (enclosed)
- the Physics Equations Sheet (enclosed).

Instructions

- Use black ink or black ball-point pen.
- Fill in the boxes at the top of this page.
- Answer all questions in the spaces provided. Do not write outside the box around each page or on blank pages.
- Do all rough work in this book. Cross through any work you do not want to be marked.
- In all calculations, show clearly how you work out your answer.

Information

- The maximum mark for this paper is 100.
- The marks for questions are shown in brackets.
- You are expected to use a calculator where appropriate.
- You are reminded of the need for good English and clear presentation in your answers.

For Examiner's Use		
Question	Mark	
1		
2		
3		
4		
5		
6		
7		
8		
9		
TOTAL		



0 1

Figure 1 shows a sweet potato plant.

The sweet potatoes grow underground and can be cooked and eaten.

Figure 1

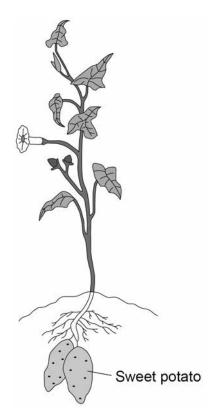


Table 1 shows some of the nutrients in cooked sweet potato.

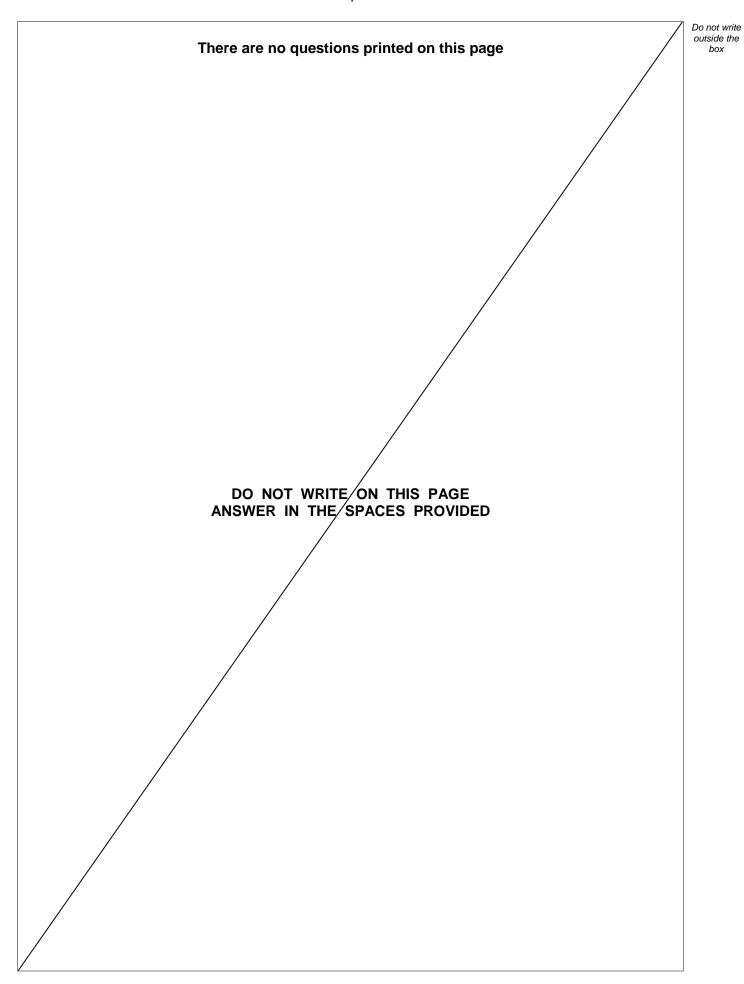
Table 1

Nutrient	Mass in grams per 100 grams of cooked sweet potato
Water	73.83
Protein	2.01
Fat	0.15
Total carbohydrate of which sugars	20.71 6.55
Fibre	3.30

Do not write outside the

		s into the blood.
	Give two other soluble molecules that would pass into the blood after potato is digested.	
		[2 marks]
	1	
	2	
1 . 2	Calculate the mass of sugars in 180 g of cooked sweet potato.	
<u> </u>		
	Use the information from Table 1 .	[1 mark]
	Mass of sugars =	g
0 1 . 3	The sweet potatoes found underground contain starch.	
<u>0 1 . </u>		
	Explain how starch in the sweet potato is produced from carbon dioxic	[6 marks]







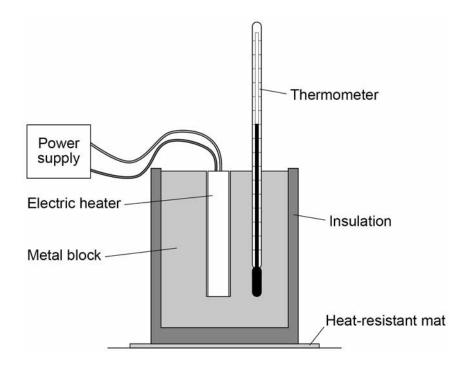
0 2

A student investigated how the temperature of a metal block changed with time.

An electric heater was used to increase the temperature of the block.

The heater was placed in a hole drilled in the block as shown in Figure 2.

Figure 2



Question 2 continues on the next page



The student measured the temperature of the metal block every 60 seconds. **Table 2** shows the student's results.

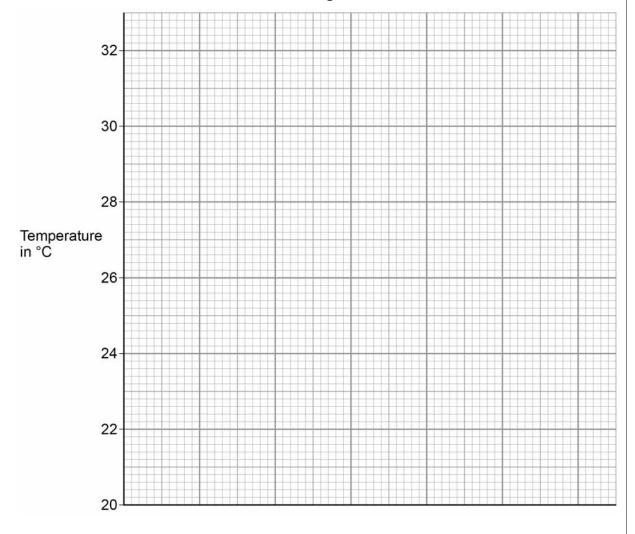
Table 2

Time in s	Temperature in °C
0	20.0
60	24.5
120	29.0
180	31.0
240	31.5

- 0 2 1 Complete the graph of the data from Table 2 on Figure 3.
 - Choose a suitable scale for the x-axis.
 - Label the x-axis.
 - Plot the student's results.
 - Draw a line of best fit.

[4 marks]

Figure 3





0 2 . 2	The rate of change of temperature of the block is given by the gradient of the graph.		
	Determine the gradient of the graph over the first 60 seconds.	[2 marks]	
	Gradient =		
	The metal block had a mass of 1.50 kg		
0 2 . 3	The metal block had a mass of 1.50 kg The specific heat capacity of the metal was 900 J/kg °C		
	Calculate the change in thermal energy of the metal during 240 seconds.		
	Use the Physics Equations Sheet.		
	Give your answer in kilojoules.	[4 marks]	
	Change in thermal energy =	kJ	
	Question 2 continues on the next page		



0 2.4	Another student repeated the investigation.	Do not write outside the box
	Give two variables this student would need to control to be able to compare their results with the results in Table 2 .	
	[2 marks]	
	1	<u></u>
	2	12



Turn over for the next question DO NOT WRITE ON THIS PAGE ANSWER IN THE SPACES PROVIDED

Turn over ▶

Do not write outside the box



0 3	There are several methods of contraception.		
0 3.1	Draw one line from each method of contraception	ion to how the method works. [2 marks]	
	Method of contraception	How the method works	
	diaphragm	prevents embryo implanting	
	intrauterine device	prevents release of the egg	
	oral contraceptive	prevents sperm reaching the egg	
0 3 . 2	When a new oral contraceptive is tested on volution at a low dose. Later, the dose is increased. Why are new drugs given at low doses at first?		



Do not write outside the box

0 3 . 3

Table 3 shows information about three methods of contraception.

Table 3

	Condom	Oral contraceptive	Hormone skin patch
Percentage (%) effectiveness	98.0	99.7	99.8
How contraception is obtained	From shops or sexual health clinic	From doctor or sexual health clinic	
Possible side effects	No serious side effects	Headaches, nausea, high blood pressure	Headaches, nausea, blood clots

Evaluate the use of these contraceptive methods.	
	[6 marks]

Turn over for the next question

Turn over ►



Do not write
outside the
h

0 4	There is limited evidence about the Earth's early atmosphere because of the athe Earth.	age of
0 4.1	The Earth is 4.6 billion years old.	
	Which is the correct age of the Earth?	[4
	Tick one box.	[1 mark]
	4.6 × 10 ³ years	
	4.6 × 10 ⁶ years	
	4.6 × 10 ⁹ years	
	4.6 × 10 ¹² years	

Scientists think that the Earth's early atmosphere may have been similar to the atmosphere on Mars today.

Look at Table 4.

Table 4

Gas	Concentration of gas in the atmosphere today in parts per million	
	Mars	Earth
Nitrogen	27 000	780 000
Oxygen	1 300	210 000
Argon	16 000	9 300
Carbon dioxide	950 000	400
Carbon monoxide	800	trace



0 4.2	Calculate the percentage increase in nitrogen from the Earth's early atmosphere to the atmosphere today.		
	Assume the Earth's early atmosphere was the same as the atmosphere today on Mars.		
	Give your answer to 2 significant figures. [3 marks]		
	Percentage increase in nitrogen = %		
0 4.3	Which process releases carbon monoxide into the Earth's atmosphere? [1 mark]		
	Tick one box.		
	Aerobic respiration		
	Bacterial decomposition		
	Incomplete combustion		
	Photosynthesis		
0 4.4	Explain how the oceans were formed in the first billion years of the Earth's existence. [2 marks]		
	Question 4 continues on the next page		





0 4 . 5	Describe how the increase in greenhouse gases has increased the mass of liquid water in the oceans. [1 mark]	Do not write outside the box
	[1	
		8



Do not write outside the box Turn over for the next question DO NOT WRITE ON THIS PAGE ANSWER IN THE SPACES PROVIDED



Do not write outside the box

Alpha, beta and gamma are types of nuclear radiation.
Explain why gamma emission does not change the atomic number of an element. [2 marks]


Food can be irradiated to make it safer to eat.

Figure 4 shows a photograph of peaches.

Two of the peaches were irradiated.

The photograph was taken one week after irradiation.

Figure 4





Do not write outside the

0 5 . 2	Explain why irradiating food makes it safer to eat.	[3 marks]	box
0 5 . 3	Food is packaged and then irradiated.		
	Explain why food is irradiated using gamma radiation rather than alpha or beta radiation.	[2 marks]	
0 5.4	Some people are concerned that irradiated food could be radioactive.		
	Describe how irradiated food is different from food that is radioactive.	[2 marks]	
			9
			-

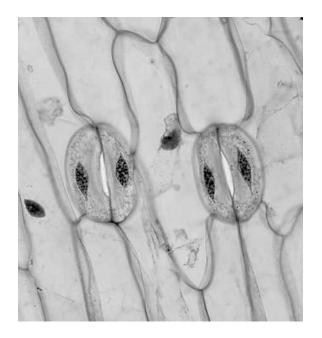


Do not write
outside the
hox

0 6	Water travels through plants in xylem tissue.
0 6.1	Describe the structure of xylem tissue. [2 marks]

Figure 5 shows guard cells around open stomata magnified 800 times.







0 6.2	The image size of one of the guard cells is 26 millimetres long.	
	Calculate the real length of the guard cell in micrometres.	
	Include the equation you are using to calculate your answer.	[3 marks]
	Real length of guard cell =	micrometres
0 6.3	Guard cells increase in volume and become curved to open stomata.	
	Explain how guard cells increase in volume.	[2 marks]
	Question 6 continues on the next page	



20 0 6 . 4 The Baobab tree grows in Botswana, Africa. The tree has no leaves for up to 9 months of the year. Figure 6 shows the average temperature and rainfall each month in Botswana. Figure 6 40 160 35 140 120 30 25 100 20 80 15 60 Temperature 10 Rainfall 40 in °C in mm 5 20 Jan Feb Mar Apr May Jun Jul Aug Sep Oct Nov Dec Month Key Average maximum temperature in °C Average rainfall in mm Explain how having no leaves from March to November allows the Baobab tree to

survive in Botswana.		
Cal Wo III Dolonalia.	[3 marks]	



0 7	Marfan syndrome is a rare genetic disorder that causes problems with many body systems.		
0 7.1	Which sentence best describes a gene?	[1 m	ark1
	Tick one box.	[,	ai Nj
	A long chain of carbohydrate		
	A short section of DNA		
	All of the chromosomes in an organism		
	Several amino acids joined together		
0 7 . 2	What does a gene code for?	[1 m	ark]
	Tick one box.		
	A carbohydrate polymer		
	A DNA double helix		
	One glycerol and three fatty acids		
	A sequence of amino acids		
0 7.3	What scientific term is used to describe all the genes of one organism?	[1 m	ark]
Question 7 continues on the next page			

Turn over ▶

Do not write outside the box



0 7.4	What term is used to describe the observed characteristics of an individual?
	Tick one box. [1 mark]
	Allele
	Genotype
	Homozygous
	Phenotype
0 7.5	Marfan syndrome is caused by a dominant allele, R .
	The normal allele is recessive, r .
	A man who is heterozygous for Marfan syndrome has a child with a woman who does not have the disorder.
	Draw a genetic diagram to show the probability of their child inheriting Marfan syndrome.
	[4 marks]
	Probability =




Do not write outside the box

0 7.6	Very rarely, a new case of Marfan syndrome can occur because of a mutation during meiosis.	Do not write outside the box
	Explain how a mutation during meiosis could affect every cell in one offspring. [4 marks]	
		12

Turn over for the next question

Turn over ▶







0 8	Some students investigated the compounds in a green lettuce leaf and a red cabbage leaf.		
	The students placed each leaf in boiling ethanol and then tested each leaf for starch.		
0 8.1	The boiling point of ethanol is 78 °C		
	Ethanol is flammable so should not be directly heated with a Bunsen burner.		
	Give one way ethanol can be boiled safely.		
	Do not refer to wearing goggles in your answer. [1 mark]		
0 8.2	Describe how the students could test the leaves for starch.		
	Give the result if starch is present. [2 marks]		
	Test		
	Result		
0 8.3	The students used paper chromatography to investigate the coloured pigments in both types of leaf.		
	Explain how paper chromatography causes the different pigments to separate. [3 marks]		





Table 5 shows the students' results. The distance the solvent and each pigment moved was measured from the start line.

Table 5

	Green lettuce		Red cabbage	
	Distance moved in mm	R _f value	Distance moved in mm	R _f value
Solvent front	120	ı	113	ı
Yellow-green pigment	18	0.15	14	0.12
Bright green pigment	24	0.20	Not found	Not found
Yellow pigment	40	0.33	46	0.41
Orange pigment	120	1.00	113	1.00

 $\textbf{Table 6} \text{ shows the known } R_f \text{ value ranges of some pigments.}$

Table 6

Pigment	R _f value range
Carotene	0.89 - 0.98
Pheophytin a	0.42 - 0.49
Pheophytin b	0.33 - 0.40
Chlorophyll a	0.24 - 0.30
Chlorophyll b	0.20 - 0.26
Xanthophyll	0.04 - 0.28



0 8 . 4	One pigment was found in the green lettuce leaf, but was not found in the red cabbage leaf.				
	Describe why it is not possible to be certain what this pigment is.				
	Use the information in Table 5 and Table 6 to help you. [1 mark]				
0 8.5	The experiment was repeated and the solvent front travelled 140 mm from the start line.				
	Calculate the range of distances where the pigment carotene would be seen.				
	Use the equation for calculating R _f values and the information in Table 6 to help you. [5 marks]				
	From mm to mm				
	Question 8 continues on the next page				



0 8 . 6	Different coloured pigments absorb light at different wavelengths.	Do not write outside the box
	Explain how plants could have evolved to contain more than one pigment in their leaves.	
	[6 marks]	
	·	
		18



Do not write outside the box Turn over for the next question DO NOT WRITE ON THIS PAGE ANSWER IN THE SPACES PROVIDED



- **0 9** An understanding of relative size is essential in science.
- 0 9. 1 Draw one line from each structure to the approximate radius of that structure.

[4 marks]

Structure

a bacterial cell

a large molecule

an animal cell

an atom

Approximate radius

$$5 \times 10^{-10} \text{ m}$$

$$2 \times 10^{-5} \text{ m}$$

$$3 \times 10^{-9} \text{ m}$$

Figure 7 shows two model cells.

Both models are cubes.

Figure 7





Do not write outside the box

0 9 . 2	Describe how the surface area to volume ratio changes as the length of the side of the model cell increases.		
	You should include calculations in your answer.		
	[3 marks	sj	
		-	
		_	
		_	
		_	
0 9 . 3	Explain why a bacterium can rely on diffusion for gas exchange, but animals need a transport system.		
	[3 marks	s]	
		_	
		-	
	Question 9 continues on the next page		



0 9.4	Some sugar molecules are absorbed from the small intestine into the blood by active transport.		outside the box
	Explain why the rate of absorption of these sugar molecules can depend on the concentration of oxygen in the cells lining the small intestine. [3 m	arks]	
			13

END OF QUESTIONS

Copyright information

For confidentiality purposes, from the November 2015 examination series, acknowledgements of third party copyright material will be published in a separate booklet rather than including them on the examination paper or support materials. This booklet is published after each examination series and is available for free download from www.aqa.org.uk after the live examination series.

Permission to reproduce all copyright material has been applied for. In some cases, efforts to contact copyright-holders may have been unsuccessful and AQA will be happy to rectify any omissions of acknowledgements. If you have any queries please contact the Copyright Team, AQA, Stag Hill House, Guildford, GU2 7XJ.

Copyright © 2018 AQA and its licensors. All rights reserved.



IB/G/Jun18/8465/1H

13

Do not write