

Surname	
Other Names	
Centre Number	
Candidate Number	
Candidate Signature	

## **GCSE**

**COMBINED SCIENCE: SYNERGY** 

**Foundation Tier** 

Paper 3 Physical sciences

8465/3F

Monday 11 June 2018

**Morning** 

Time allowed: 1 hour 45 minutes

At the top of the page, write your surname and other names, your centre number, your candidate number and add your signature.



### For this paper you must have:

- a ruler
- a scientific calculator
- the periodic table (enclosed)
- the Physics Equations Sheet (enclosed).

#### **INSTRUCTIONS**

- Use black ink or black ball-point pen.
- Answer ALL questions in the spaces provided. Do not write on blank pages.
- Do all rough work in this book. Cross through any work you do not want to be marked.
- In all calculations, show clearly how you work out your answer.

#### INFORMATION

- The maximum mark for this paper is 100.
- The marks for questions are shown in brackets.
- You are expected to use a calculator where appropriate.
- You are reminded of the need for good English and clear presentation in your answers.

DO NOT TURN OVER UNTIL TOLD TO DO SO



0 1

A teacher extracted copper from copper oxide.

This is the method used.

- 1. Mix 1.30 g of zinc and 1.59 g of copper oxide.
- 2. Heat the mixture strongly.
- 3. When the mixture starts to glow, stop heating.
- 4. Let the glow spread through the mixture.
- 5. Leave the mixture to cool.



01.1	This reaction is exothermic.
	Which part of the method shows the reaction is exothermic? [1 mark]
	Tick ONE box.
	Mix zinc and copper oxide
	Heat the mixture
	Let the glow spread
	Leave to cool



The equation for the reaction between zinc and copper oxide is:

$$\frac{\text{Zn(s)}}{1.30 \text{ g}} + \frac{\text{CuO(s)}}{1.59 \text{ g}} \rightarrow \frac{\text{ZnO(s)}}{1.62 \text{ g}} + \frac{\text{Cu(s)}}{1.62 \text{ g}}$$

0 1.2 1.30 g of zinc fully reacted with 1.59 g of copper oxide to produce 1.62 g of zinc oxide.

What mass of copper was produced? [1 mark]

Mass of copper produced =



01.3	What is the physical state of zinc oxide in the reaction? [1 mark]
	Tick ONE box.
	Aqueous
	Gas
	Liquid
	Solid



01.4	oxid	ch substance has been lised in the reaction? ark]
	Tick	ONE box.
		Copper
		Copper oxide
		Zinc
		Zinc oxide

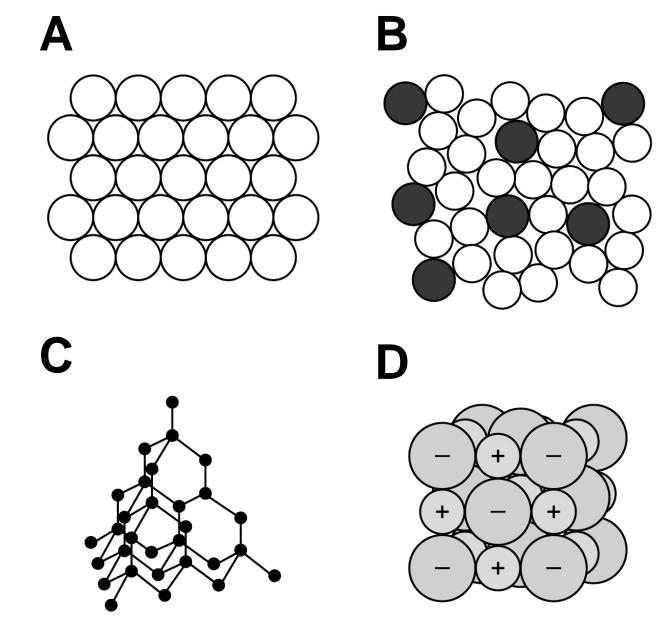


01.5	What type of reaction takes place when zinc reacts with copper oxide? [1 mark]
	Tick ONE box.
	Combustion
	Crystallisation
	Displacement
	Neutralisation



Copper is a metal.

0 1.6 Which structure represents the arrangement of atoms in pure copper? [1 mark]





	lick ONE box.
	A
	B
	C
	D
0 1 . 7	Copper is used in electrical wiring.
	Give ONE reason why. [1 mark]



0 1.8	In the UK, 40% of the copper we use is recycled copper.
	The other 60% is copper obtained by mining.
	What is the simplest ratio of

What is the simplest ratio of recycled copper to copper obtained by mining? [1 mark]

Tick ONE box.

2:3
2:5
4:10
6:4



01.9	What are TWO advantages of recycling copper? [2 marks]	
	Tick TWO boxes.	
	Conserves copper ores	
	Increase in greenhouse gases	
	Less energy used	
	More jobs for miners	
	More space used at landfill	
[Turn ove	er] 10	-

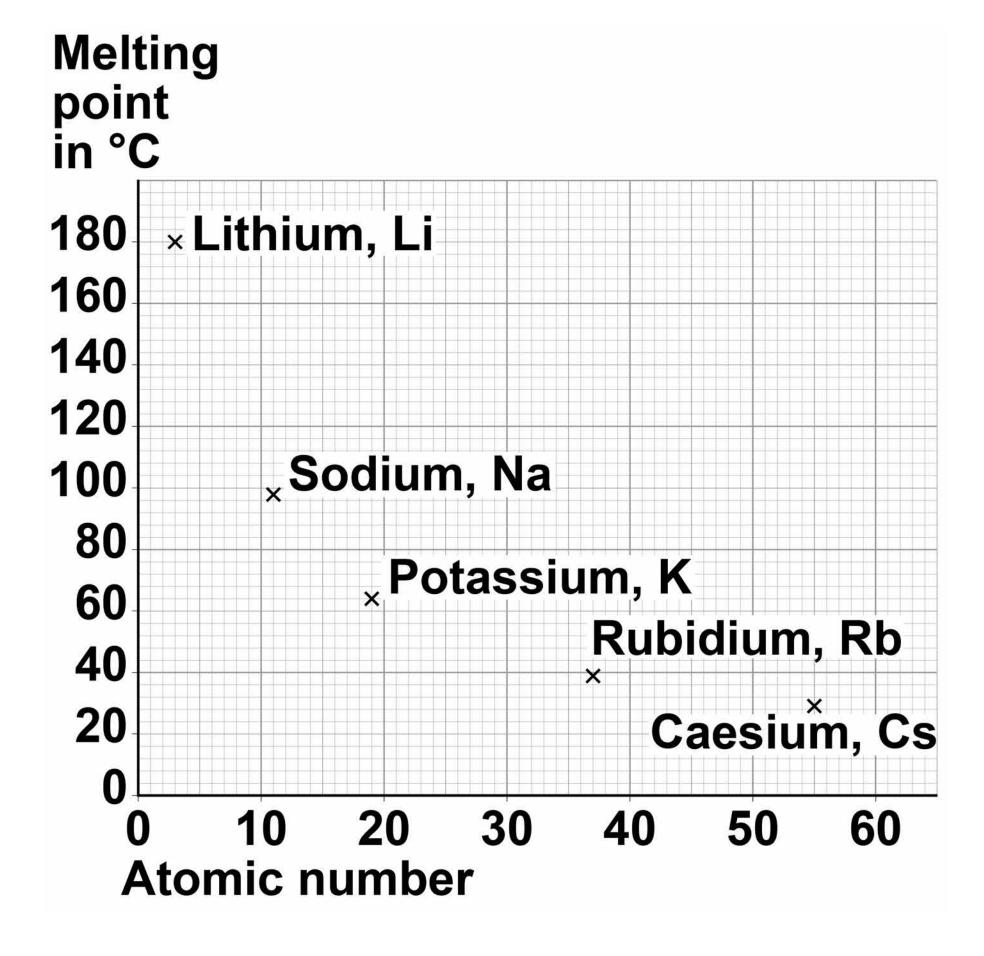


0 2

This question is about Group 1 metals.

FIGURE 1 shows the melting points of Group 1 metals plotted against their atomic number.

#### FIGURE 1





02.1	Describe the trend shown by the melting points of Group 1 metals as the atomic number increases. [1 mark]
02.2	Determine the atomic number and melting point of caesium.
	Use FIGURE 1. [1 mark]
	Atomic number of caesium =
	Melting point of caesium =
	°C



Lithium is a Group 1 metal.

 $\begin{bmatrix} 0 & 2 \end{bmatrix}$ . A lithium atom can be shown as  $\frac{7}{3}$  Li

How many electrons does the OUTER SHELL of a lithium atom contain? [1 mark]

Tick ONE box.

1	
3	
4	
7	



0 2.4 Lithium reacts with oxygen to produce lithium oxide.

Draw ONE line from each substance to the correct description of the substance. [2 marks]

**SUBSTANCE** 

**DESCRIPTION** 

compound

element

Lithium oxide

metal

Oxygen

mixture

polymer



02.5	Balance the equation for the reaction of lithium with oxygen. [1 mark]	
	Li + $O_2$ $\rightarrow$ $2Li_2O$	
02.6	What type of bonding is present in lithium oxide? [1 mark]	
	Tick ONE box.	
	Covalent	
	lonic	
	Metallic	



02.7	Calculate the relative formula mass ( $M_r$ ) of lithium oxide ( $Li_2O$ ).	
	Relative atomic masses $(A_r)$ : Li = 7 O = 16 [2 marks]	
		_
	Relative formula mass =	_
[Turn o	/erl	_



03	The stopping distance of a car depends on the thinking distance and the braking distance.
03.1	Thinking distance depends on the driver's reaction time.
	Give TWO factors that can affect reaction time. [2 marks]
	2
03.2	Give ONE factor that can affect the braking distance. [1 mark]



03.3	The thinking distance is the distance travelled during the driver's reaction time.
	A car was travelling at 13 m/s
	The driver's reaction time was 0.6 s
	Calculate the thinking distance.
	Use the equation:
	distance travelled = speed × time
	[2 marks]
	Thinking distance =
	m



03.4	The braking distance of the car was 14.0 m		
	What was the stopping distance of the car? [1 mark]		
	Stopping distance =		
	m		
03.5	What is the link between speed and braking distance?		
	Complete the sentence. [1 mark]		
	The greater the speed, the		



03.6	If a large braking force is applied, the car decelerates and stops in a very short distance.		
	Give TWO disadvantages of applying a large braking force. [2 marks]		
	1		
	<b>7</b>		
[Turn o	veri   q		

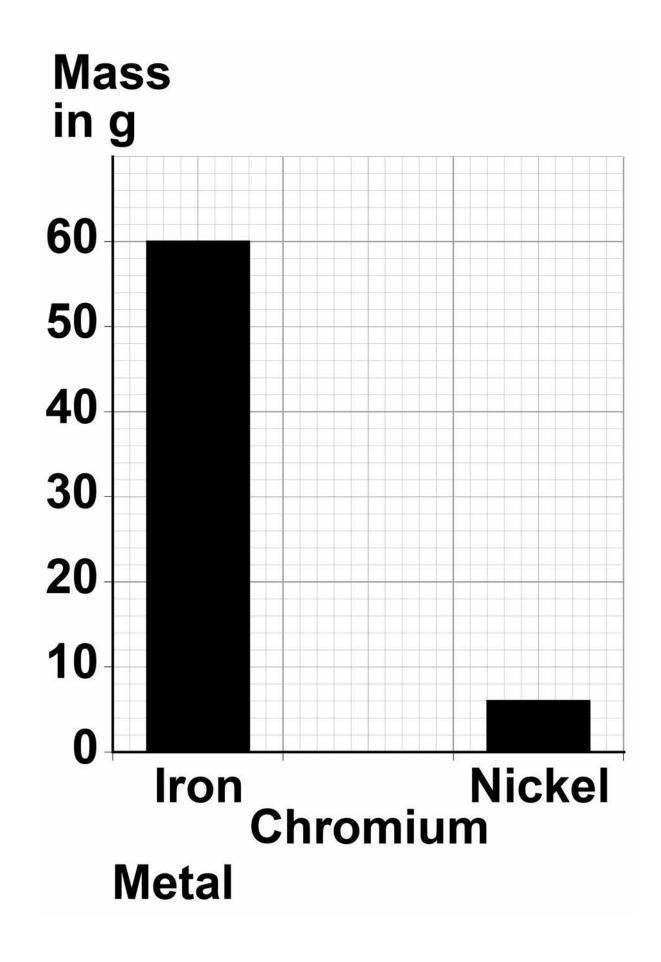




One alloy contains iron, chromium and nickel.

FIGURE 2 shows the mass of iron and the mass of nickel in 80 g of this alloy.

### FIGURE 2





04.1	Determine the mass of iron and nickel in 80 g of the alloy. [1 mark] Use FIGURE 2.	ıd	
	Mass of iron =	g g	
04.2	Calculate the mass of chromium in 80 g of the alloy.		
	Draw a bar on FIGURE 2 to show the mass of chromium i 80 g of the alloy. [2 marks]	n	
	Mass of chromium =		
		3	



04.3	What mass of iron is present in 0.80 kg of the alloy?				
	Give your answer in grams. [1 mark]				
	Mass of iron =	g			
04.4	What is an alloy? [1 mark]				



04.5	Give ONE reason why alloys are used instead of pure metals. [1 mark]



## **BLANK PAGE**



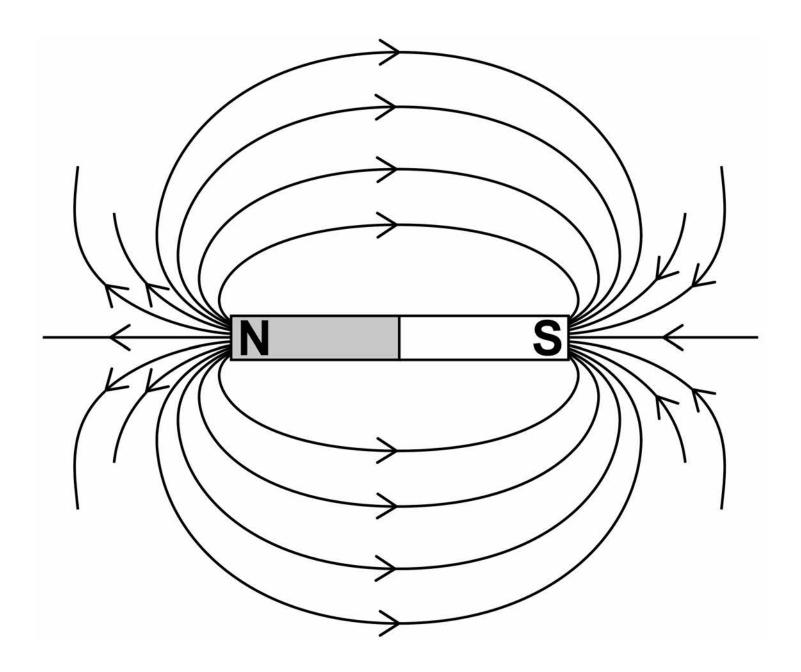
0	4.6	Iron and nickel are both magnetic metals.
		Which is also a magnetic metal? [1 mark]
		Tick ONE box.
		Cobalt
		Copper
		Sodium
		Zinc



A student plotted the magnetic field pattern around a bar magnet.

FIGURE 3 shows the magnetic field pattern.

### FIGURE 3





0 4.7 Complete the sentence.

Choose the answer from the list below. [1 mark]

- induced
- permanent
- temporary

Bar magnets produce their own magnetic fields.

Bar magnets are described as magnets.



# **BLANK PAGE**



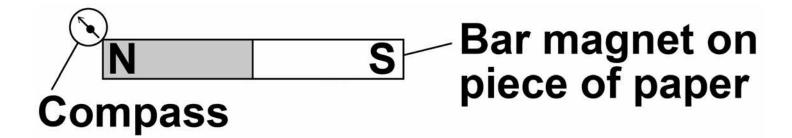
04.8	Which statement about the magnetic field around a bar magnet is correct? [1 mark]	
	Tick ONE box.	
	The magnetic field is the same strength all around the magnet.	
	The magnetic field is strongest at the poles of the magnet.	
	The magnetic field is strongest near the middle of the magnet.	



- 0 4.9 This is the start of a method used to plot a magnetic field pattern around a bar magnet.
  - 1. Place the magnet on a piece of paper.
  - 2. Draw around the magnet.
  - 3. Mark a dot by a pole of the magnet.
  - 4. Place the compass on the dot.

FIGURE 4 shows the apparatus after steps 1–4.

#### FIGURE 4



Describe the rest of the method to plot the magnetic field pattern. [4 marks]



. <u></u>	 	

0 5

A student investigated the rate of reaction of magnesium with dilute hydrochloric acid.

This is the method used.

- 1. Add 50 cm<sup>3</sup> of dilute hydrochloric acid to a conical flask.
- 2. Add 0.2 g of magnesium ribbon to the dilute hydrochloric acid in the conical flask.
- 3. Attach a gas syringe to the conical flask.
- 4. Record the volume of gas in the gas syringe every 10 seconds.

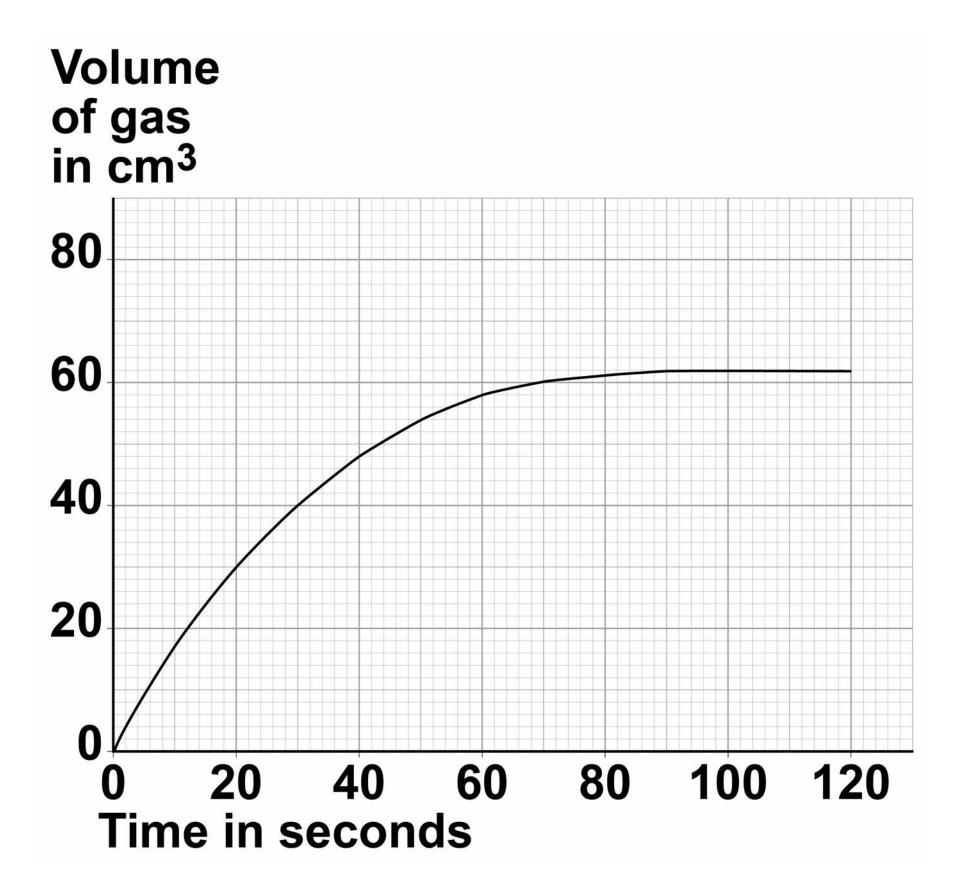
FIGURE 5, on page 38, shows the student's results.



### **BLANK PAGE**



# FIGURE 5





0 5. 1 Calculate the mean rate of reaction in the first 10 seconds.

Use FIGURE 5 and the equation:

mean rate of reaction =

volume of gas produced after 10 seconds

time taken

[2 marke]

[Z marks]		
Mean rate of re	action :	=



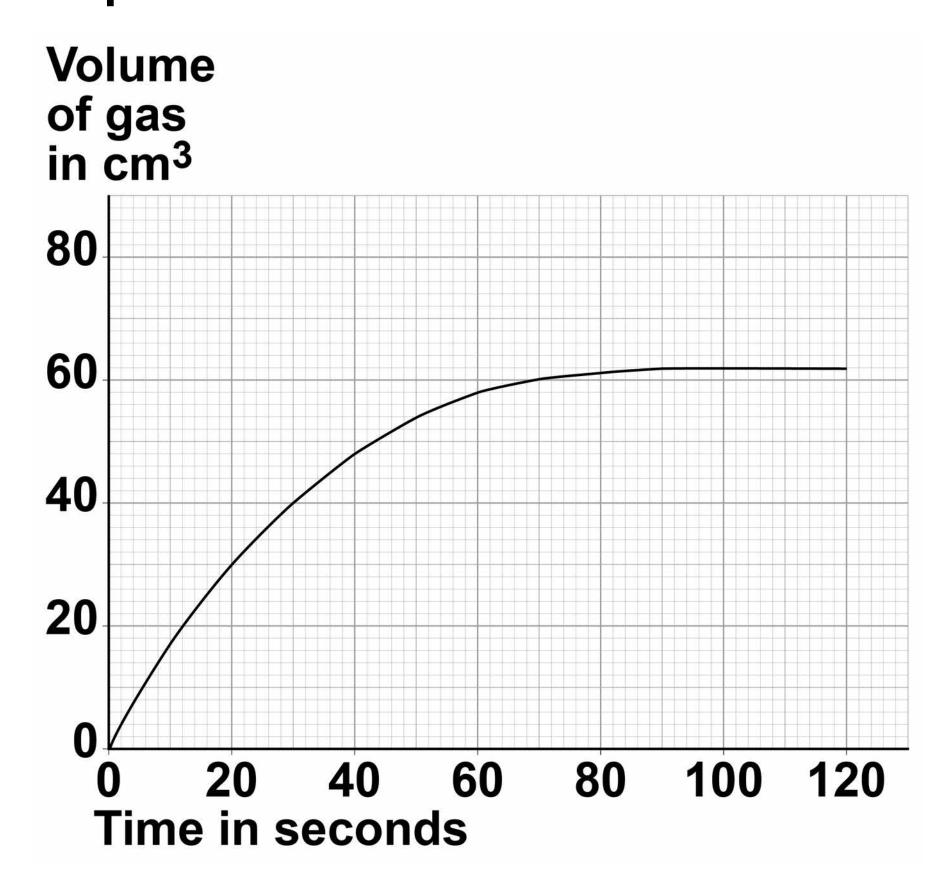
05.2	rate	t is the unit for the mean of the reaction calculated uestion 05.1? [1 mark]
	Tick	ONE box.
		cm <sup>3</sup> /s
		g/s
		s/cm <sup>3</sup>
		s/g



05.3	Give TWO conclusions you can make about the reaction from 90 s to 120 s
	Use FIGURE 5, on page 38. [2 marks]
	1
	2



# **Repeat of FIGURE 5**





The student repeated the method using magnesium powder instead of magnesium ribbon. All other variables were kept the same.

05.4	What is the independen in the investigation? [1	
	Tick ONE box.	
	Surface area of m	agnesium
	Temperature of re	action
	Volume of gas co	llected
	Volume of hydroc acid	hloric

O 5. Sketch a line on FIGURE 5, on page 42, to show the expected results for the experiment using magnesium powder. [2 marks]



0 6

A teacher demonstrated the temperature change when hydrochloric acid is added to sodium hydroxide.

This is the method used.

- 1. Add 25.0 cm<sup>3</sup> of sodium hydroxide solution to a polystyrene cup.
- 2. Measure the temperature of the sodium hydroxide solution.
- 3. Add 25.0 cm<sup>3</sup> of hydrochloric acid to the sodium hydroxide solution.
- 4. Stir the solution.
- 5. Measure the maximum temperature of the solution.



0 6.1 Draw ONE line from each measurement to the most suitable piece of equipment to use to make the measurement.
[2 marks]

**MEASUREMENT** 

**EQUIPMENT** 

balance

Temperature of solution

beaker

Volume of hydrochloric acid

measuring cylinder

metre rule

thermometer



06.2 The teacher did the experiment four times.

TABLE 1 shows the teacher's results.

#### TABLE 1

Experiment	Maximum temperature rise in °C
1	6.1
2	7.8
3	6.1
4	6.4



Calculate the mean maximum temperature rise.

Do NOT use the anomalous result in your calculation.		
[2 marks]		
Mean maximum to	emperature	
rise	°C	



06.3	How could the accuracy of the experiment be improved? [1 mark]
	Tick ONE box.
	Add 20.0 cm <sup>3</sup> of hydrochloric acid
	Use a lid on the polystyrene cup
	Use a metal beaker
	Use a thermometer with a resolution of 1 °C



The reaction between hydrochloric acid and sodium hydroxide is a neutralisation reaction.

The reaction produces a salt and one other product.

0 6.4 Complete the word equation for the reaction. [2 marks]

hydrochloric acid + sodium hydroxide

**→** \_\_\_\_ +



0 6.5 Universal indicator is used to measure the pH of solutions.

Hydrochloric acid is pH 1

Sodium hydroxide is pH 13

Draw ONE line from the pH to the colour of universal indicator in a solution with that pH. [2 marks]



Colour of universal pH indicator green orange purple 13 red yellow [Turn over] 9



An athlete trains to improve his fitness by walking, cycling and running.
What is a typical mean speed for a person walking? [1 mark]
Tick ONE box.
1.5 m/s
3.0 m/s
4.5 m/s
6.0 m/s

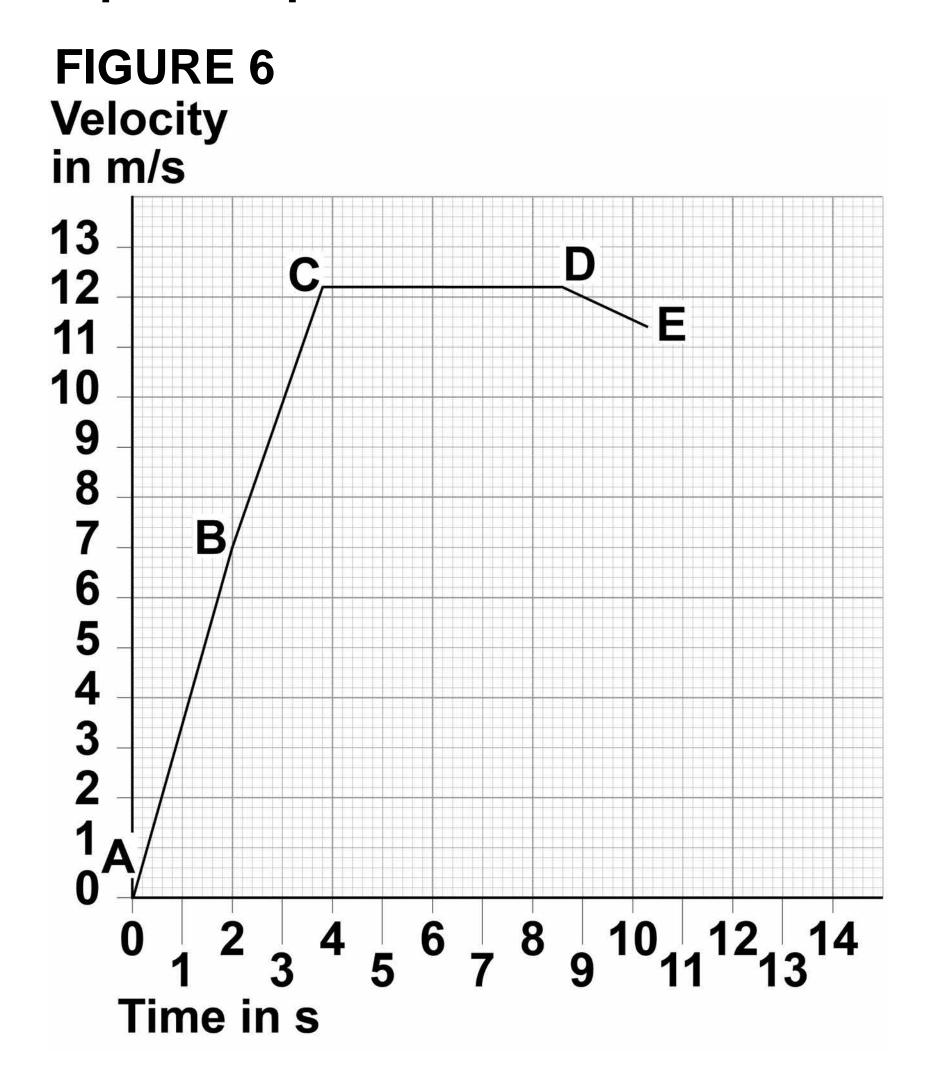


07.2	What is a typical mean speed for a person cycling? [1 mark]
	Tick ONE box.
	1.5 m/s
	3.0 m/s
	4.5 m/s
	6.0 m/s



The athlete takes part in a race on a straight, horizontal running track.

FIGURE 6 shows the velocity-time graph for the athlete. A, B, C, D and E represent points in the race.





07.3	Determine the time taken for athlete to move between point C and D. [2 marks]	
	Time at C =	_ <b>s</b>
	Time at D =	_ <b>S</b>
	Time taken between points	
	C and D =	<b>S</b>

0 7. 4 Point E represents the end of the race.

After point E, the athlete has a constant deceleration.

The athlete stops 14 seconds after the start of the race.

Complete FIGURE 6 to show the motion of the athlete after point E. [2 marks]



07.5	Which section of the graph in FIGURE 6, on page 54, shows the athlete moving at constant velocity? [1 mark]
	Tick ONE box.
	A-B
	B-C
	C-D
	D–E



07.6	Which section of the graph in FIGURE 6 represents a part of the race where the resultant force on the athlete is zero? [1 mark]
	Tick ONE box.
	A-B
	B-C
	C-D
	D-E



07.7	What does the area under a velocity-time graph represent? [1 mark]		
	Tick ONE box.		
	Acceleration		
	Distance travelled		
	Energy		
	Speed		
07.8	Write the equation which links acceleration, mass and resultant force. [1 mark]		



07.9	In another race, the athlete had a constant acceleration during the first 3.2 seconds. His velocity increased from 0 m/s to 11.6 m/s
	Calculate the acceleration of the athlete.
	Use the equation:
	acceleration = change in velocity time taken [2 marks]
	Acceleration = m/s <sup>2</sup>
[Turn ove	er] 12



0 8

This question is about hydrogen chloride.

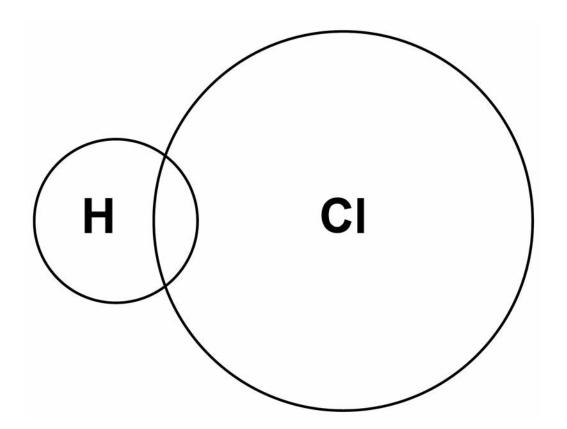
08.1

A hydrogen atom contains 1 electron and a chlorine atom contains 17 electrons.

Complete FIGURE 7 to show a dot and cross diagram for a hydrogen chloride molecule.

Show the outer electrons only. [2 marks]

#### FIGURE 7



Hydrogen gas (H<sub>2</sub>) reacts with chlorine gas to produce hydrogen chloride.



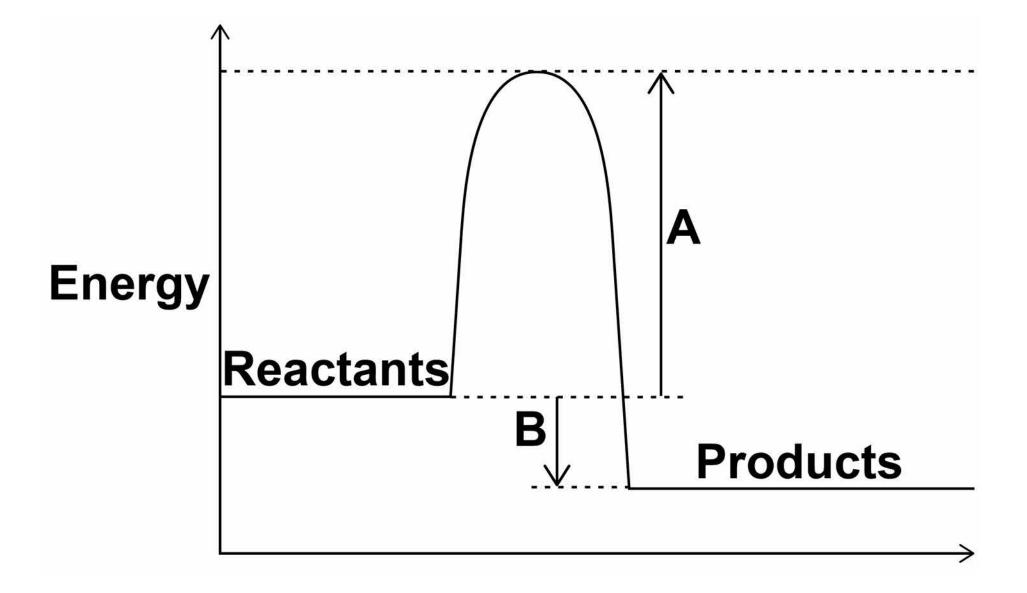
0 8.2 Complete the balanced chemical equation for the reaction between hydrogen and chlorine.
[2 marks]

 $H_2 + \underline{\hspace{1cm}} \rightarrow \underline{\hspace{1cm}}$ 



FIGURE 8 shows the reaction profile diagram for the reaction between hydrogen and chlorine.

#### FIGURE 8





0	8	. 3	What do A and B represent on FIGURE 8? [2 marks]
			<b>A</b>
			<b>B</b>
0	8	. 4	How does the reaction profile diagram show that the reaction is exothermic? [1 mark]



08.5	Hydrogen chloride gas dissolves in water to form hydrochloric acid.
	Hydrochloric acid contains hydrogen ions and chloride ions.
	Explain why hydrogen chloride gas does NOT conduct electricity but hydrochloric acid is able to conduct electricity. [3 marks]





# **BLANK PAGE**



09	When a metal carbonate reacts with an acid, a salt, carbon dioxide and water are produced.
09.1	Describe how you would test for carbon dioxide gas.
	Give the result of the test. [2 marks]
	Test
	Result



09.2	Describe how to make pure dry crystals of magnesium chloride from magnesium carbonate and a dilute acid.
	In your method you should name the apparatus and reagents you plan to use. [6 marks]



_			
_			
•			
•			
•			

8



1	0

An energy input of  $1.3 \times 10^{18}$  J is supplied each year by power stations to the National Grid.

Not all of this energy is supplied to consumers. Some of the energy is wasted in the distribution process.

1	0	. 1	Write the equation which links efficiency, total input energy transfer and useful output energy transfer. [1 mark]



1	0	. 2	The energy supplied each year to consumers is 1.2 × 10 <sup>18</sup> J
			Calculate the efficiency of the distribution process. [2 marks]
			Efficiency =



10.3	How is electrical power transmitted across the National Grid to make the process as efficient as possible? [1 mark]		
	Tick ONE box.		
	At a high potential difference and a high current		
	At a high potential difference and a low current		
	At a low potential difference and a high current		
	At a low potential difference and a low current		



10.4	Write the equation which links energy transferred, power and time. [1 mark]



10.5	A wind turbine supplies a power output of 8000 kW for 1200 seconds.
	Calculate the energy transferred by the wind turbine in kJ [3 marks]
	Energy transferred =
	kJ



## **BLANK PAGE**



10.6	Describe the environmental advantages and disadvantages of using wind turbines to generate electricity in the UK. [4 marks]		



**END OF QUESTIONS** 

12



# There are no questions printed on this page

For Examiner's Use				
Question	Mark			
1				
2				
3				
4				
5				
6				
7				
8				
9				
10				
TOTAL				

#### **Copyright Information**

For confidentiality purposes, from the November 2015 examination series, acknowledgements of third party copyright material will be published in a separate booklet rather than including them on the examination paper or support materials. This booklet is published after each examination series and is available for free download from www.aqa.org.uk after the live examination series.

Permission to reproduce all copyright material has been applied for. In some cases, efforts to contact copyright-holders may have been unsuccessful and AQA will be happy to rectify any omissions of acknowledgements. If you have any queries please contact the Copyright Team, AQA, Stag Hill House, Guildford, GU2 7XJ

Copyright © 2018 AQA and its licensors. All rights reserved.

#### IBM/Jun18/CD/8465/3F/E2

