

Please write clearly in block capitals.	
Centre number	Candidate number
Surname	
Forename(s)	
Candidate signature	

GCSE COMBINED SCIENCE: SYNERGY



Foundation Tier Paper 4 Physical sciences

Wednesday 12 June 2019 Morning Time allowed: 1 hour 45 minutes

Materials

For this paper you must have:

- a ruler
- a protractor
- · a scientific calculator
- the periodic table (enclosed)
- the Physics Equations Sheet (enclosed).

Instructions

- Use black ink or black ball-point pen.
- Fill in the boxes at the top of this page.
- Answer all questions in the spaces provided. Do not write outside the box around each page or on blank pages.
- Do all rough work in this book. Cross through any work you do not want to be marked.
- In all calculations, show clearly how you work out your answer.

Information

- The maximum mark for this paper is 100.
- The marks for questions are shown in brackets.
- You are expected to use a calculator where appropriate.
- You are reminded of the need for good English and clear presentation in your answers.

For Examiner's Use		
Question	Mark	
1		
2		
3		
4		
5		
6		
7		
8		
9		
10		
TOTAL		



Answer all questions in the spaces provided.				
0 1	Figure 1 shows the forces acting on a skydiver falling through the air at a constant velocity.			
	Figure 1			
	Air resistance			
	Force A			
0 1.1	What is the name of force A ?	[1 mark]		
	Tick (✓) one box.	[· ····a···x]		
	Electrostatic force			
	Friction			
	Magnetic force			
	Weight			



0 1.2	The skydiver is falling at a constant velocity.	
	What name is given to this velocity?	
	Tick (✓) one box.	[1 mark]
	Braking velocity	
	Minimum velocity	
	Resultant velocity	
	Terminal velocity	
0 1.3	The skydiver travels downwards at a speed of 56 m/s for 40 s	
	Calculate the distance travelled during this time.	
	Use the equation:	
	distance travelled = speed × time	[2 marks]
	Distance travelled =	m
	Question 1 continues on the next page	



4	
The total mass of the skydiver and equipment is 85 kg	Do not write outside the box
Calculate the weight of the skydiver and equipment.	
Use the equation:	
weight = mass × gravitational field strength	
gravitational field strength = 9.8 N/kg [2 marks]	
Weight =N	
The skydiver opens her parachute. The velocity of the skydiver decreases.	
Why does the velocity decrease when the parachute opens? [1 mark] Tick (✓) one box.	
Air resistance decreases	
Air resistance increases	
Air resistance stays the same	7
	The total mass of the skydiver and equipment is 85 kg Calculate the weight of the skydiver and equipment. Use the equation: weight = mass × gravitational field strength gravitational field strength = 9.8 N/kg [2 marks] Weight =N The skydiver opens her parachute. The velocity of the skydiver decreases. Why does the velocity decrease when the parachute opens? Tick (✓) one box. Air resistance decreases



Do not write outside the box Turn over for the next question DO NOT WRITE ON THIS PAGE ANSWER IN THE SPACES PROVIDED



0 2	The National Grid supplies electricity to consumers in the UK.
0 2.1	Complete the sentences. Choose answers from the box. [3 marks]
	current efficiency energy force frequency
	Step-up transformers are used to increase the potential difference, which causes a decrease in the This means that the temperature of the cables is lower, so there is less wasted This increases the of the power transmission process.
0 2.2	What is the frequency of the UK mains electricity supply? Tick (✓) one box. 20 Hz 50 Hz 230 Hz 20 000 Hz



Electricity supplied to the National Grid is generated in different ways.

Table 1 shows the percentage of UK electricity generated from different energy resources in 2017.

Table 1

Energy resource	Percentage of UK electricity generated
Coal	7
Natural gas	41
Nuclear	x
Wind	12
Other resources	17

0 2.3	Calculate value X in Table 1. [1 mark]
	X =%
0 2.4	Explain why generating electricity using natural gas causes environmental problems. [2 marks]
	Question 2 continues on the next page





0 2 . 5	Give one advantage and one disadvantage of using wind turbines to generate electricity.	
	Advantage	
	Disadvantage_	

A student investigated how the output potential difference of a model wind turbine was affected by the length of the turbine blades.

Figure 2 shows the equipment the student used.

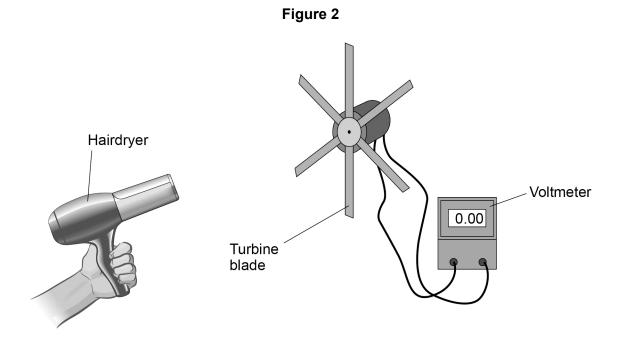




Table 2 shows the student's results.

Table 2

Length of turbine	Output potential difference in volts			
blades in cm	Test 1	Test 2	Test 3	Mean
8	0.13	0.12	0.11	0.12
6	0.15	0.14	0.16	0.15
4	0.27	0.25	0.23	0.25
2	0.26	0.30	0.12	Х

0 2 . 6	Calculate value X in Table 2.	
	Do not include the anomalous result.	[2 marks]
	X =	volts
0 2.7	What type of error caused the variation in this student's repeat readings? Tick (\checkmark) one box.	[1 mark]
	Random error Systematic error Zero error	
	Question 2 continues on the next page	



0 2 . 8	Another student did the same investigation but used a clamp stand to hold the hairdryer.		Do not write outside the box
	Explain how this would improve the results.	[2 marks]	
			14



Turn over for the next question DO NOT WRITE ON THIS PAGE ANSWER IN THE SPACES PROVIDED

Turn over ▶

Do not write outside the box



Do not write outside the box

0 3	Table 3 shows the mass of each ingredient in an indigestion tablet
-----	--

Table 3

Ingredient	Mass in milligrams
Calcium carbonate	522
Magnesium carbonate	68
Sodium hydrogencarbonate	64
Other substances	146

0 3.1	Calculate the mass of the indigestion tablet in grams.	[2 marks]
	Mass of tablet in milligrams =	
	Mass of tablet in grams =	
0 3.2	Calcium carbonate in the indigestion tablet reacts with hydrochloric acid in the stomach. Which gas is produced? Tick (✓) one box. Carbon dioxide Chlorine Hydrogen Oxygen	[1 mark]



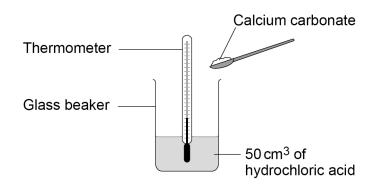
0 3 . 3	Sodium hydrogencarbonate has the chemical formula NaHCO ₃	Do not write outside the box
	How many different elements are in sodium hydrogencarbonate?	
	[1 mark] Tick (✓) one box.	
	3	
	4	
	5	
	6	
	Question 3 continues on the next page	



A student investigated the temperature change when different masses of calcium carbonate were reacted with 50 cm³ of hydrochloric acid.

Figure 3 shows the apparatus used.

Figure 3



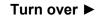
This is the method used.

- 1. Add 50 cm³ of hydrochloric acid to a glass beaker.
- 2. Record the temperature of the hydrochloric acid.
- 3. Add 1 g of calcium carbonate to the hydrochloric acid.
- 4. Stir the mixture.
- 5. Record the highest temperature of the mixture.
- 6. Repeat steps 1–5 with different masses of calcium carbonate.



ks]	Do not write outside the box
ks]	

0 3.4	Which two changes would increase the accuracy of the results? [2 marks		
	Tick (✓) two boxes.	[2 marks]	
	Add a lid to the top of the glass beaker		
	Add indicator to the hydrochloric acid		
	Use 100 cm ³ of hydrochloric acid		
	Use a polystyrene cup instead of the glass beaker		
	Use a thermometer with intervals of 5 °C instead of 1 °C		
0 3 . 5	The student added different masses of calcium carbonate to the hy	drochloric acid.	
	Which two terms describe the mass of calcium carbonate in this inv	vestigation? [2 marks]	
	Tick (✓) two boxes.	[2 marks]	
	Categoric variable		
	Continuous variable		
	Control variable		
	Dependent variable		
	Independent variable		8





0 4	The country Iceland is a major producer of aluminium.	
	Aluminium is extracted from aluminium oxide using electrolysis.	
	Electrolysis requires a large amount of electricity.	
	Iceland generates all of its electricity from renewable resources.	
0 4 . 1	Which of the following is a renewable resource?	[4 mouls]
	Tick (✓) one box.	[1 mark]
	Coal	
	Crude oil	
	Hydroelectricity	
	Nuclear fuel	
0 4.2	Why is aluminium produced in Iceland? Tick (✓) one box. Conserves aluminium ore Plentiful supply of cheap electricity Uses up non-renewable resources	[1 mark]
0 4.3	Aluminium is extracted from aluminium oxide. Complete the balanced equation for the reaction. $2\ Al_2O_3 \longrightarrow ____ Al + ____ O_2$	[2 marks]



Do not write outside the box

0 4.4	What type of reaction takes place when oxygen is removed from aluminium oxide?
	Tick (✓) one box. [1 mark]
	Combustion
	Neutralisation
	Reduction
0 4.5	During electrolysis, aluminium ions (Al³+) move towards the negative electrode. Explain why aluminium ions move towards the negative electrode.
	[2 marks]
0 4.6	At the negative electrode, an aluminium ion (Al³+) gains electrons to become an aluminium atom.
	How many electrons does each aluminium ion gain? [1 mark]
	Number of electrons =
0 4.7	The positive electrode is made of carbon.
	Oxygen is produced at the positive electrode.
	The oxygen reacts with the carbon.
	Complete the word equation for the reaction. [1 mark]
	carbon + oxygen>



0 4.8	Why do the positive electrodes need to be replaced regularly? [1 mark]	Do not write outside the box
0 4.9	A ceramic material can be used as the positive electrode in the electrolysis of aluminium oxide.	
	The ceramic material has the following properties:	
	high melting pointunreactive.	
	Explain why each property is important when the ceramic material is used in the electrolysis of aluminium oxide.	
	[4 marks]	
	High melting point	
	Unreactive	
		14



Do not write outside the box Turn over for the next question DO NOT WRITE ON THIS PAGE ANSWER IN THE SPACES PROVIDED



0 5 A student investigated electrical circuits. The student built a circuit with three resistors in series. Which circuit diagram shows a circuit containing three resistors in series? 5 [1 mark] Tick (✓) one box.

0 5.2	The student determined the total resistance of the circuit.	Do not write outside the box
	To determine the resistance, the student needed extra components in the circuit.	
	Which two components did the student need? [2 marks]	
	Tick (✓) two boxes.	
	Ammeter	
	Diode	
	Fuse	
	Variable resistor	
	Voltmeter	
	Question 5 continues on the next page	
	Question 5 continues on the next page	

		ouilt circuits with different nurs	umbers of resistors in s	eries.	
0 5.3	The student switched the circuits off between readings. Why did the student need to switch the circuits off? [1 mark] Tick (✓) one box.				[1 mark]
	So the battery	/ could recharge			
	So the current would increase				
	So the potent	ial difference would increas	se		
	So the tempe	rature of the resistors would	d remain constant		
	Table 4 show	s the student's results. T	able 4		
		Number of resistors	Total resistance in	ohms	
		1	2.2		

Number of resistors	Total resistance in ohms
1	2.2
2	4.4
3	6.6
4	8.8
5	11.0
6	13.2

Complete Figure 4 using data from Table 4. 0 5 .

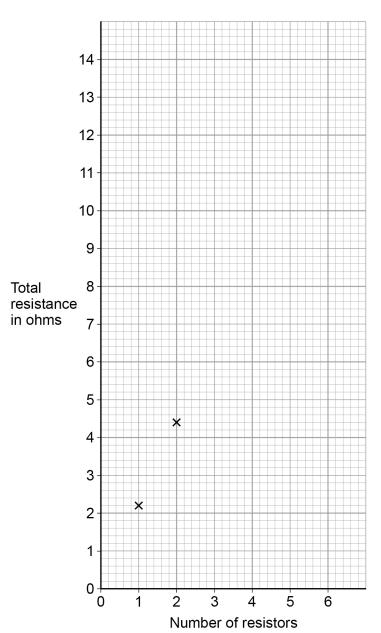
You should:

- plot the rest of the resultsdraw a line of best fit.

[3 marks]







0 5.5 The student concluded that there was a linear relationship between resistance and the number of resistors.

How do the results support this conclusion?

[1 mark]

Question 5 continues on the next page



0 5.6	The student could have connected the resistors in parallel instead of in series.	Do not write outside the box
	How would the total resistance of three resistors in parallel compare with the total resistance of three resistors in series?	
	Tick (✓) one box. [1 mark]	
	Higher	
	Lower	
	The same	9



Do not write outside the box Turn over for the next question DO NOT WRITE ON THIS PAGE ANSWER IN THE SPACES PROVIDED



0 6

This question is about reversible reactions.

When blue hydrated copper sulfate is heated, white anhydrous copper sulfate and water are produced.

The equation for the reaction is:

$$CuSO_4.5H_2O(s)$$
 \rightleftharpoons $CuSO_4(s)$ + $5H_2O(g)$ hydrated anhydrous

0 6 . 1

How does the equation show that this is a reversible reaction?

[1 mark]

A student investigated the forward reaction.

This is the method used.

- 1. Place an empty test tube on a balance.
- 2. Zero the balance with the test tube on it.
- 3. Add 1.26 g of hydrated copper sulfate to the test tube.
- 4. Heat the test tube and contents for 5 minutes.
- 5. Measure the mass of the solid left in the test tube.
- 6. Repeat steps 4–5 until the mass of the solid is constant.

0 6 . 2

Figure 5 shows the test tube on the balance at the end of the investigation.

Figure 5

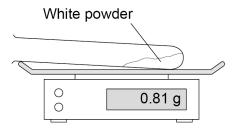


Table 5 shows some of the student's results.

Table 5

Substance	Mass of substance in g	
Hydrated copper sulfate	1.26	
Anhydrous copper sulfate	X	
Water	Y	

Determine the values X and Y.

Use Figure 5 and Table 5.

[2 marks]

x = _____ g

Y =

Question 6 continues on the next page



Do not write outside the box

0 6.3	Why did the student keep heating the test tube and its contents until the mass was constant? Tick (✓) one box.	[1 mark]	
	To make more hydrated copper sulfate		
	To make sure all the water was removed		
	To melt the anhydrous copper sulfate		

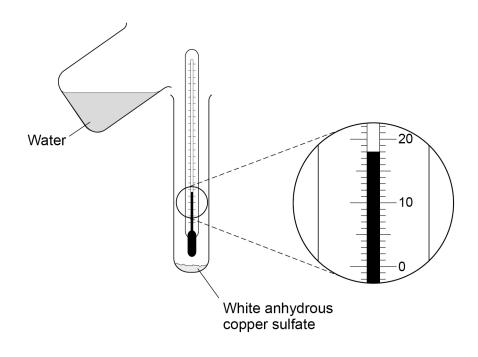
The student then investigated the reverse reaction.

The student added water to anhydrous copper sulfate.

This reaction is exothermic.

Figure 6 shows the apparatus used.

Figure 6





	_ .	
0 6 . 4	What is an exothermic reaction? Tick (✓) one box.	[1 mark]
	A reaction where there is no energy change	
	A reaction that gives out energy to the surroundings	
	A reaction that takes in energy from the surroundings	
0 6 . 5	What is the temperature shown on the thermometer in Figure 6 ?	[1 mark]
	Temperature =	°C
0 6 . 6	The student measured the temperature during the reaction.	
	Complete the sentence.	
	Choose the answer from the box.	[1 mark]
	decreases increases stays the same	
	When water is added to anhydrous copper sulfate, the temperature	



Do not write outside the box

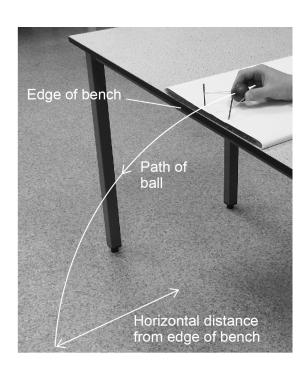
0 7

A student investigated how the horizontal distance travelled by a metal ball varied with launch speed.

The student used an elastic band to launch the ball at different speeds from a bench.

Figure 7 shows the equipment the student used.

Figure 7



0 7 . 1	What piece of apparatus could the student use to measure the horizontal distance travelled by the ball? [1 mark]
0 7.2	Suggest how the student could use the elastic band to increase the launch speed. [1 mark]



0 7.3	Suggest one variable which should be kept the same for this investigation.	[1 mark]	0
0 7.4	Suggest one hazard to the student and one precaution to avoid the hazard.	[2 marks]	
	Hazard		
	Precaution		

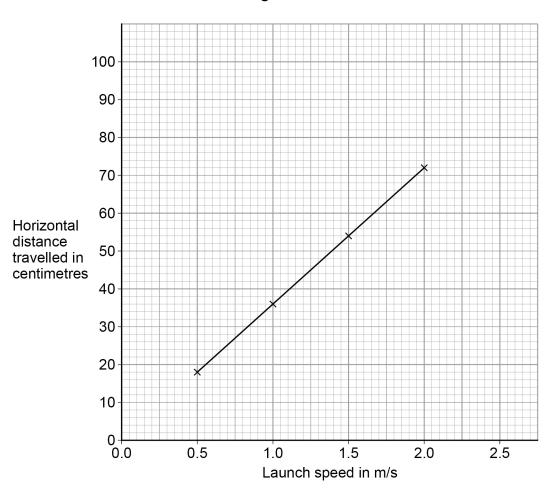
Question 7 continues on the next page



The student measured the horizontal distance travelled for a range of launch speeds.

Figure 8 shows the results.





[1 mark]	7 . 5 What range of launch speeds did the student use in the investigation?		0 7.5
m/s	m/s to	From	

Predict the horizontal distance travelled for a launch speed of 2.5 m/s 0 7 Use Figure 8.

[1 mark]

Horizontal distance travelled =



Do not write outside the box	

0 7.7	Write the equation which links kinetic energy, mass and speed.	[1 mark]
0 7.8	The mass of the ball was 0.0044 kg	
	Calculate the kinetic energy of the ball when the speed was 1.6 m/s	
	Give your answer to 2 significant figures.	[3 marks]
	Kinetic energy =	J

11

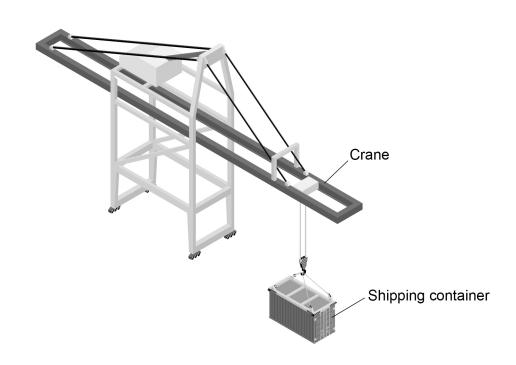
Turn over for the next question



Do not write outside the box

0 8 Figure 9 shows a crane being used to lift a shipping container.

Figure 9



0 8.1	Write the equation which links distance, force and work done.	[1 mark]



0 8.2	The container was lifted a height of 14 m		outsid bo
	The crane did 3 430 000 J of work on the container.		
	Calculate the force exerted by the crane on the container.	[3 marks]	
	Force = _	N	
0 8.3	Write the equation which links power, time and work done.	[1 mark]	
0 8.4	The power of the crane was 68 600 W Calculate the time taken for the crane to do 3 430 000 J of work.		
	Give the unit.	[4 marks]	
	Time taken = Unit		9

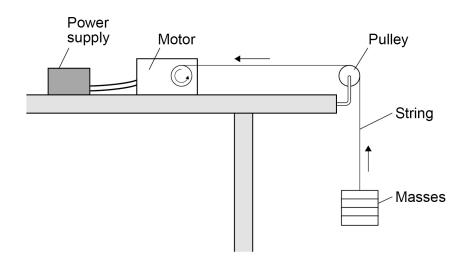


0 9 A student used an electric motor to lift a mass.

He investigated how the efficiency of the motor varied with the mass lifted.

Figure 10 shows the apparatus used.

Figure 10



0 9.1	Energy is transferred to the electric motor by the power supply.	
	Why is the energy transferred to the motor greater than the gravitational potential energy gained by the mass?	
	Tick (✓) two boxes.	[2 marks]
	Energy is not conserved	
	Friction in the motor causes energy transfer to the surroundings	
	The temperature of the motor increases	
	Thermal energy from the surroundings is transferred to the mass	
	Wasted energy is destroyed	



Do not write
outside the
hox

0 9.2	The student calculated the gravitational potential energy gained by different masses as they were lifted.
	The student used the equation:
	gravitational potential energy = mass \times 9.8 \times height
	Describe how the student could make accurate measurements to use in the calculations.
	[4 marks]

Question 9 continues on the next page



0 9.3	Write the equation which links efficiency, total input energy transfer and useful output energy transfer.	[1 mark]	Do not write outside the box
0 9.4	The efficiency of the motor was 15%. The student calculated that the useful output energy transfer was 1.20 J		
	Calculate the total input energy transfer.	[4 marks]	
	Total input energy transfer =	J	11



	Question 10 continues on the next page	
	Mass =	kg
	Give your answer in standard form.	3 marks]
	Calculate the mass of aluminium that is recycled each year from drinks cans.	
	70% of these aluminium cans are recycled.	
1 0 . 2	50 000 000 kg of aluminium are used each year to make drinks cans.	
		[1 mark]
	Suggest why this symbol is used on a PET bottle.	
	PET PET	
	Figure 11	
10.1	Figure 11 shows the recycling symbol for PET.	
	Both aluminium and PET can be recycled.	
1 0	Some drinks containers are made from aluminium. Other drinks containers a from a polymer called PET.	re made



Do not write
outside the
box

1	0	3

Table 6 gives information about the Life Cycle Assessments (LCAs) of two types of drinks containers.

Table 6


The following table cannot be reproduced here due to third-party copyright restrictions.




Do not write outside the

Your answer should	nclude supporting calculation	1S.
		[6 ma
	END OF QUESTIONS	











There are no questions printed on this page DO NOT WRITE ON THIS PAGE ANSWER IN THE SPACES PROVIDED Copyright information For confidentiality purposes, from the November 2015 examination series, acknowledgements of third-party copyright material will be published in a

separate booklet rather than including them on the examination paper or support materials. This booklet is published after each examination series and is available for free download from www.aqa.org.uk after the live examination series.

Permission to reproduce all copyright material has been applied for. In some cases, efforts to contact copyright-holders may have been unsuccessful and AQA will be happy to rectify any omissions of acknowledgements. If you have any queries please contact the Copyright Team, AQA, Stag Hill House, Guildford, GU2 7XJ.

Copyright © 2019 AQA and its licensors. All rights reserved.





Do not write outside the

box