

Surname	
Other Names	
Centre Number	
Candidate Number	
Candidate Signature	

GCSE COMBINED SCIENCE: TRILOGY

Higher Tier	
Biology Paper 2	2H

8464/B/2H

Monday 11 June 2018

Morning

Time allowed: 1 hour 15 minutes

For this paper you must have:

- a ruler
- a scientific calculator.

At the top of the page, write your surname and other names, your centre number, your candidate number and add your signature.



BLANK PAGE

INSTRUCTIONS

- Use black ink or black ball-point pen.
- Answer ALL questions in the spaces provided.
- Do all rough work in this book. Cross through any work you do not want to be marked.
- In all calculations, show clearly how you work out your answer.

INFORMATION

- The maximum mark for this paper is 70.
- The marks for questions are shown in brackets.
- You are expected to use a calculator where appropriate.
- You are reminded of the need for good English and clear presentation in your answers.

DO NOT TURN OVER UNTIL TOLD TO DO SO





Many biotic and abiotic factors can affect the growth of plants.

01.1 Are the factors in TABLE 1 biotic or abiotic? [2 marks]

Tick ONE box for each factor.

TABLE 1

FACTOR	BIOTIC	ABIOTIC
Diseases		
Herbivores		
Temperature		
Water		

Two students investigated the effect of light intensity on the distribution of small plants.

The plants are growing under a tree in a park.

The students made the following hypothesis:

'As you move outwards from a tree there will be more plant growth.'



01.2 Explain why the students thought their hypothesis would be correct. [3 marks]

-				
-				
_				
_				
_				
-				
_				



0 1 . 3 The students used two pieces of equipment.

Give the scientific name of each piece of equipment. [2 marks]

A square frame measuring 0.5 m × 0.5 m

An electronic device to measure light intensity

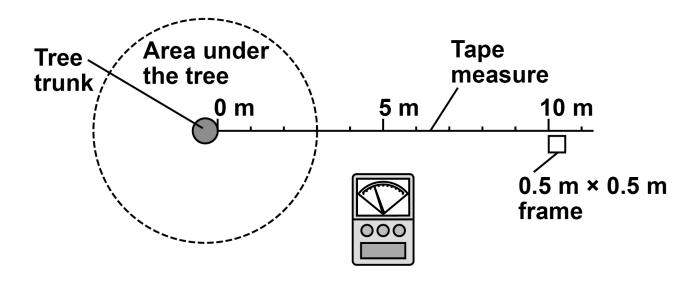
This is the method used.

- 1. Fix one end of a tape measure at the base of the tree.
- 2. Fix the other end of the tape measure 11 metres from the tree.
- 3. At 0 metres put the square frame on the ground.
- 4. Identify all the plant species growing inside the frame.
- 5. Estimate and record the percentage cover of each plant species.
- 6. Measure the light intensity inside the frame.
- 7. Put the square frame on the ground every 2 metres along the tape to 10 metres.
- 8. Repeat steps 4 6 in every frame.




FIGURE 1 shows the equipment in this investigation.

FIGURE 1



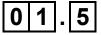
01.4 Calculate the total area sampled. [1 mark]





BLANK PAGE





01.5 The whole investigation was done as quickly as possible on the same day.

Suggest ONE reason why. [1 mark]



01.6 Give ONE way the investigation could be improved. [1 mark]



TABLE 2 shows the results.

TABLE 2

	D	Distance from tree in metres				
	0	2	4	6	8	10
Percentage cover of grass	15	50	35	16	15	15
Percentage cover of plantain	0	5	10	40	25	30
Percentage cover of daisy	0	0	0	4	20	10
Percentage cover of clover	1	10	25	40	40	45
Total percentage cover of plants	16	65	70	100	100	100
Light intensity in arbitrary units	37	59	150	175	>200	>200



01.7 Which plant species in TABLE 2, on page 10, will only grow at high light intensity? [1 mark]



0 1 . 8 What conclusion can be made about the relationship between light intensity and the total percentage cover of plants?

> Use data from TABLE 2 in your answer. [2 marks]



01.9 Light intensity might NOT be the cause of this pattern of plant distribution.

Suggest ONE different factor that may cause these results.

Give ONE reason for your answer. [2 marks]

Factor

Reason

15





Pseudomonas bacteria cause infections in hospital patients.

A new strain of Pseudomonas bacteria has evolved. This new strain can only be killed by one antibiotic called fluroquinolone.

Scientists want to prevent the new strain of Pseudomonas from spreading in the human population.

Explain the advice doctors should be given to prevent the spread of the new strain. [6 marks]



14	
	6





Scientists have removed microorganisms from inside rocks in caves in Mexico.

The microorganisms have been trapped there for between 10 000 and 50 000 years.

The caves are dark, very hot, humid and acidic.

03.1 Why are these microorganisms called extremophiles? [2 marks]

Tick TWO boxes.

They are thousands of years old



They survive in high humidity



They survive in high temperatures



They survive in the dark



They survive inside rocks



They survive where it is acidic



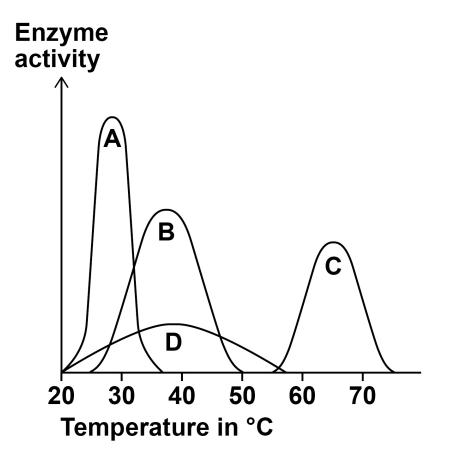
The microorganisms have been inactive for thousands of years but the scientists have reactivated them.

FIGURE 2, below and on page 17, shows the results of enzyme analysis on four enzymes, A, B, C and D.

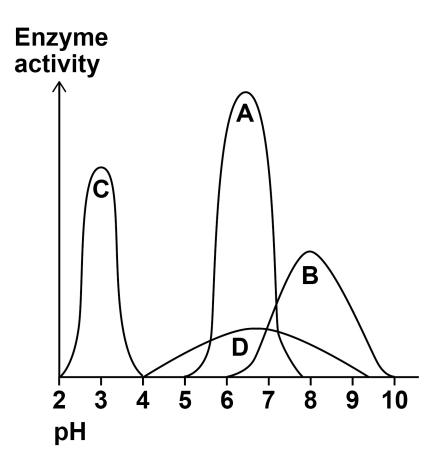
Three of the enzymes were from microorganisms found in the soil near the caves.

One of the enzymes was from a reactivated microorganism from the caves.



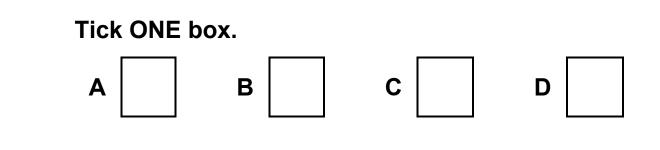




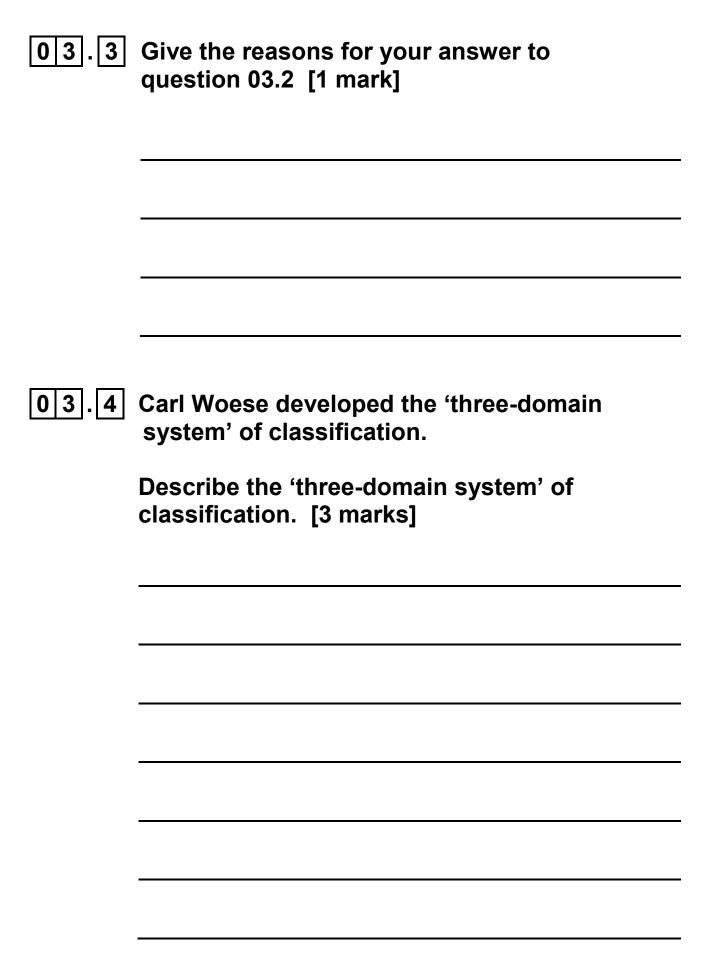




03.2 Which enzyme comes from the microorganism from the caves? [1 mark]









-	
03.5	Most of the microorganisms from the caves were classified as belonging to the Archaea domain of the 'three-domain system'. Suggest why. [1 mark]



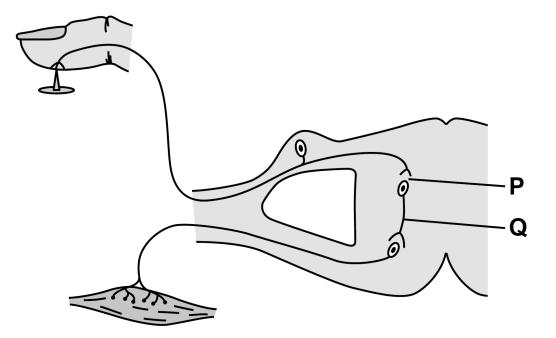





This question is about the nervous system.

FIGURE 3 shows a reflex arc.

FIGURE 3



04. Name parts P and Q shown on FIGURE 3 [2 marks]







04.2 Compare how information is transferred along a neurone with how information is transferred across gap P. [2 marks]



04.3 Why does a conscious action take longer than a reflex action? [1 mark]



04.4	Information travels at 120 metres per second in neurones.
	Calculate the time it would take for the information to travel 1.6 m along a neurone.
	Give your answer in milliseconds. [3 marks]
	Timems

04.5 Doctors tested people of different ages to time how long it took between touching a sharp pin and the arm muscle contracting.

TABLE 3, on page 23, shows the results.



TABLE 3

Age in years	Time for muscle to contract in milliseconds
30	18.9
40	20.2
50	23.1
60	26.7
70	31.3
80	37.0

Describe the relationship between age in years and time for the muscle to contract. [2 marks]



0 5 Read the following.

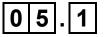
In the 1950s farmers in India could not grow enough rice to feed the rapidly increasing population.

At the International Rice Research Institute (IRRI) scientists began a selective breeding programme with 10 000 different varieties of rice plants.

In 1966 the IRRI produced a new variety called IR8 which gave a yield of up to ten times the traditional varieties. IR8 has short stems and large rice grains.


IR8 was grown by farmers all over India so people had enough to eat.





The IR8 variety of rice was produced by selective breeding.

Describe the steps the scientists would have taken to produce IR8 [4 marks]





BLANK PAGE

0 5 . 2	The IRRI has now developed several new varieties of genetically modified (GM) rice plants.
	Some people in India agree and some people disagree with GM varieties of rice being grown.
	Explain why. [4 marks]
[Turn ove	r]

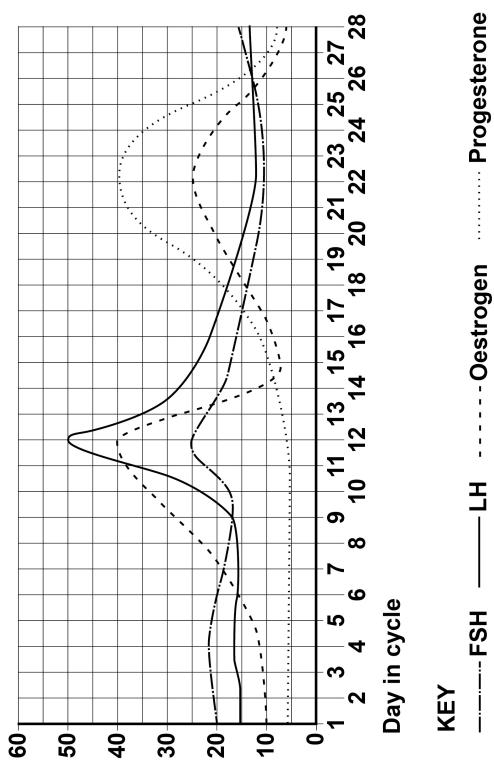


FIGURE 4, on page 29, shows how hormone concentrations vary during a normal human menstrual cycle if a woman does not become pregnant.	Calculate the rate of increase in LH concentration between day 9 and day 12	Give your answer in arbitrary units per hour.	Give your answer to 2 significant figures. [2 marks]		Rate =arbitrary units per hour
9 0	06.1				

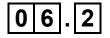












Describe the sequence of hormone interactions in the menstrual cycle.

Name where each hormone is produced. [5 marks]



06.3	Progesterone is used in some contraceptives. Suggest ONE advantage of using a progesterone patch rather than a progesterone oral contraceptive. [1 mark]
[Turn ove	er]





Many people eat shellfish called oysters.

An oyster has 20 chromosomes in each body cell.



0 7 . 1 Which arrangement of chromosomes will a male oyster have in each body cell? [1 mark]

Tick ONE box.



One X and one Y chromosome and 8 pairs of other chromosomes



Two X and two Y chromosomes and 8 pairs of other chromosomes



One X and one Y chromosome and 9 pairs of other chromosomes



Two X chromosomes and 9 pairs of other chromosomes



07.2 Oyster gametes only contain half the amount of DNA compared to a normal oyster body cell.

Describe the type of cell division that produces gametes. [3 marks]



Biologists have discovered a way to produce oysters that have three sets of chromosomes (triploid) instead of the usual two sets (diploid).

The triploid oysters cannot reproduce and so they grow more quickly.

Diploid oysters do not taste good in the reproductive season. Triploid oysters taste good all year.


FIGURE 5 shows the chromosomes in a diploid cell and in a triploid cell.

Only two sets of chromosomes are shown.

FIGURE 5

Diploid cell

Triploid cell









0 7.3 Suggest why the triploid oysters are NOT able to reproduce. [1 mark]

0 7 . 4 Explain why the triploid oysters grow more quickly than the diploid oysters. [2 marks]



07.5	The population of diploid oysters growing in the wild has reduced by over 80% in the last 20 years.
	Suggest TWO environmental factors which may be causing this reduction.
	Give a reason why each factor may be causing the reduction in the population. [2 marks]
	1
	2

07.6 Oyster farmers grow the triploid oysters from young seed oysters.


> The production of seed oysters involves the use of a chemical called cytochalasin B. Cytochalasin B has been shown to cause cancer in mice.

Evaluate the production of triploid oysters for supermarkets and restaurants. [6 marks]





END OF QUESTIONS



There are no questions printed on this page

For Examiner's Use		
Question	Mark	
1		
2		
3		
4		
5		
6		
7		
TOTAL		

Copyright information

For confidentiality purposes, from the November 2015 examination series, acknowledgements of third party copyright material will be published in a separate booklet rather than including them on the examination paper or support materials. This booklet is published after each examination series and is available for free download from www.aqa.org.uk after the live examination series.

Permission to reproduce all copyright material has been applied for. In some cases, efforts to contact copyright-holders may have been unsuccessful and AQA will be happy to rectify any omissions of acknowledgements. If you have any queries please contact the Copyright Team, AQA, Stag Hill House, Guildford, GU2 7XJ

Copyright © 2018 AQA and its licensors. All rights reserved.

IB/M/Jun18/HA/8464/B/2H/E4

