Surname **Other Names Centre Number Candidate Number** Candidate Signature GCSE **COMBINED SCIENCE: TRILOGY Foundation Tier Physics Paper 1F** 8464/P/1F Wednesday 22 May 2019 Afternoon

Time allowed: 1 hour 15 minutes

### At the top of the page, write your surname and other names, your centre number, your candidate number and add your signature.



### 2

For this paper you must have:

- a ruler
- a scientific calculator
- the Physics Equations Sheet (enclosed).

### INSTRUCTIONS

- Use black ink or black ball-point pen.
- Answer ALL questions in the spaces provided.
- Do all rough work in this book. Cross through any work you do not want to be marked.
- In all calculations, show clearly how you work out your answer.

### jed nem ede jedr anemen



### INFORMATION

- The maximum mark for this paper is 70.
- The marks for questions are shown in brackets.
- You are expected to use a calculator where appropriate.
- You are reminded of the need for good English and clear presentation in your answers.

### DO NOT TURN OVER UNTIL TOLD TO DO SO



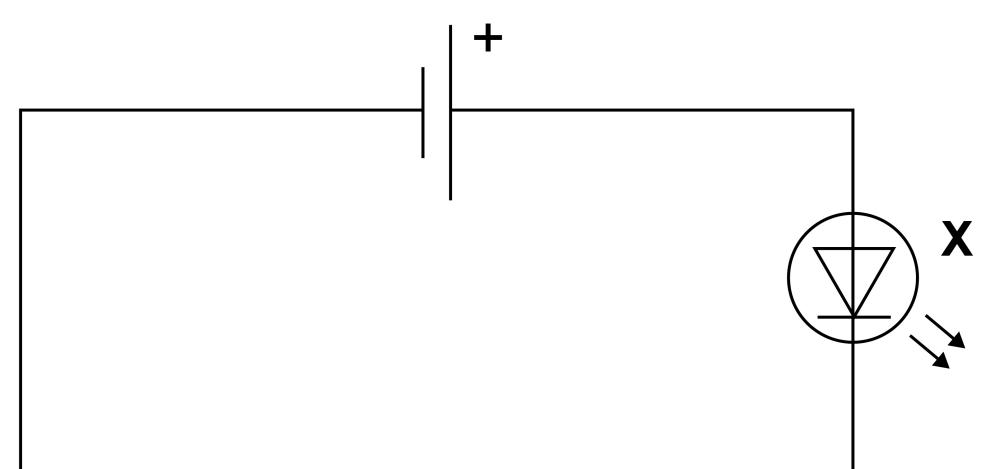
### 0 1

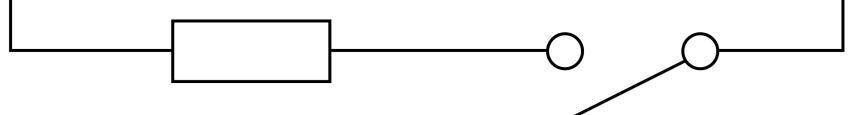
A designer made some shoes that have lights in them.

Each shoe has a switch which closes when a person puts their foot on the floor.

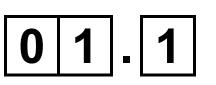
FIGURE 1 shows the circuit.

FIGURE 1









### What is component X? [1 mark]

### Tick (✓) ONE box.

Lamp







### **BLANK PAGE**





**Complete the sentence.** 

Choose the answer from the list below. [1 mark]

7

- greater than
- less than
- the same as

When the switch was closed,

the current in component X was

the current in the resistor.



The designer tested how the number of cells affected the number of steps that could be taken before the lights stopped working.

FIGURE 2 on the opposite page shows the results.

### 0 | 1 |.| 3 |

Determine how many more steps could be taken when the number of cells was increased from 3 to 5 [2 marks]

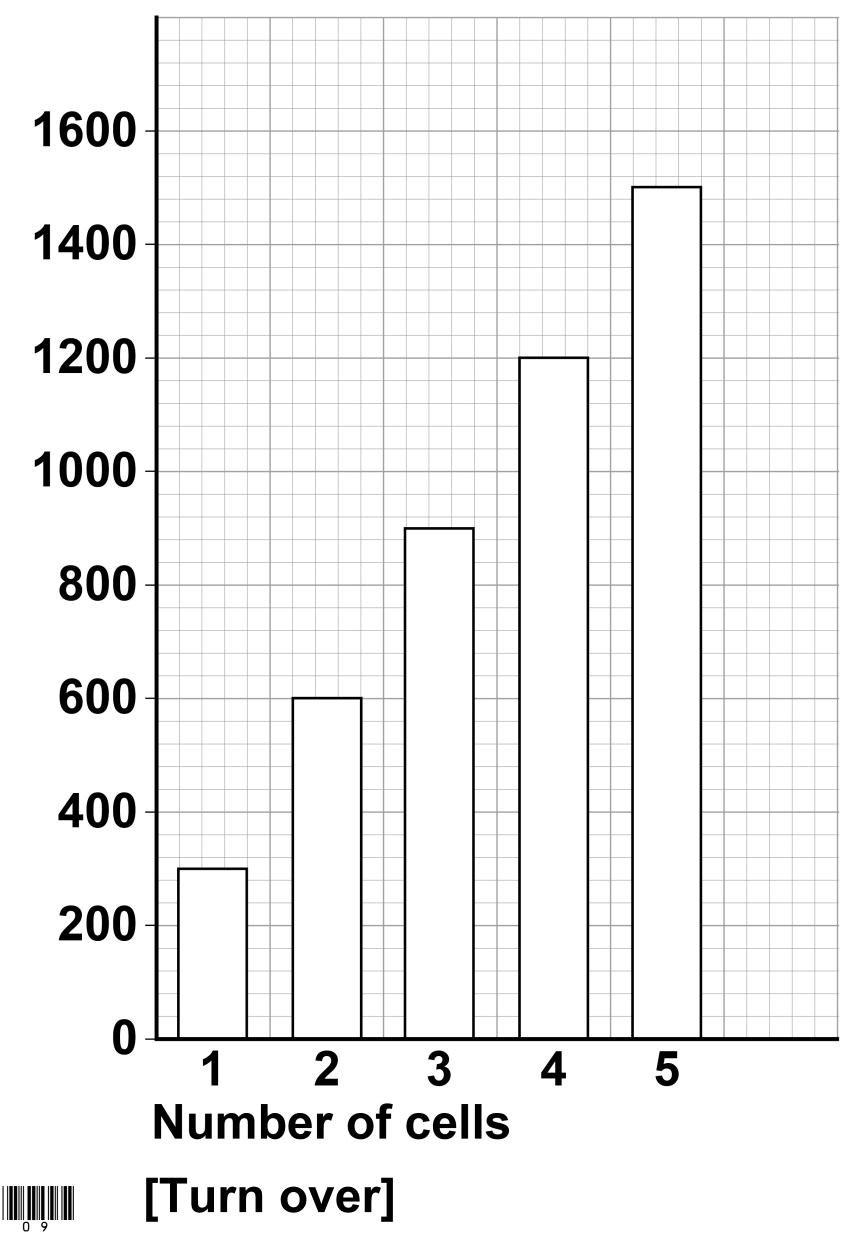
### Number of steps =





### FIGURE 2

## Number of steps in thousands




9




How could the designer check the repeatability of the results? [1 mark]

Tick (✓) ONE box.



Repeat the experiment with a different resistor in the circuit.



Repeat the experiment using exactly the same method.

Repeat the experiment with different types of shoe.





When the potential difference across the resistor was 0.80 V, the current in the resistor was 0.020 A

Calculate the power dissipated by the resistor.

```
Use the equation:
```

power = potential difference × current

W

[2 marks]

### Power =





# Which other equation can be used to calculate the power dissipated by a resistor? [1 mark]

Tick (✓) ONE box.

Power = (current)<sup>2</sup> × resistance

Dowor -	current
Power =	(resistance) <sup>2</sup>







# What happens to the temperature of the resistor when there is a current in it? [1 mark]





There was a current of 0.020 A in the resistor for 180 seconds.

Calculate the charge flow through the resistor.

Use the equation:

charge flow = current × time

[2 marks]

### Charge flow =





### 02

A student investigated how the area of a solar panel affected the output potential difference of the solar panel.

The student placed different sized solar panels under a lamp.

FIGURE 3 shows a solar panel under a lamp.

### FIGURE 3








### Which variable should be controlled? [1 mark]

Tick (✓) ONE box.

The area of the solar panels



The brightness of the lamp

The output potential difference of the solar panels






The student measured the output potential difference using a voltmeter.


When the voltmeter was NOT connected, the reading on the voltmeter was 0.7 V

What name is given to this type of error? [1 mark]

Tick ( $\checkmark$ ) ONE box.



Zero error



**Random error** 

Measurement error



18

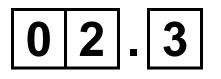
## TABLE 1 shows the results of the investigation.

### TABLE 1

panel s	solar	Output potential difference in volts				
		Test 1	Test 2	Test 3	Mean	
Α	10	2.5	2.4	2.6	2.5	
В	20	5.0	5.0	4.9	5.0	
С	30	7.5	11.9	7.5	7.5	
D	50	12.4	12.6	12.5	12.5	

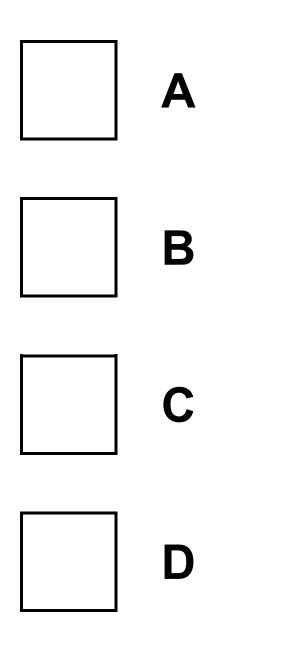






### The readings for which solar panel show an anomalous result? [1 mark]

### Tick ( $\checkmark$ ) ONE box.









The student did NOT have a solar panel with an area of 40 cm<sup>2</sup>

Determine the most likely value for the mean output potential difference of a 40 cm<sup>2</sup> solar cell. [1 mark]

Mean output potential difference =

V





The total input energy transfer to one of the solar panels was 8.0 joules.

The useful output energy transfer was 0.96 joules.

Calculate the efficiency of the solar panel.

Use the equation:

officionov -	useful output energy transfer
efficiency =	total input energy transfer
[2 marks]	





### **BLANK PAGE**





Solar power is a renewable energy resource.

**Complete the sentence.** 

Choose the answer from the list below. [1 mark]

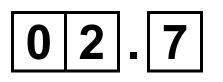
- burned
- replenished
- consumed

A renewable energy resource is one that

as it is used.

is





Some homes have solar panels which generate electricity.

On a sunny day the potential difference across a solar panel is 31 volts.

A charge of 490 coulombs flows through the solar panel.

Calculate the energy transferred by the solar panel.

Use the equation:

energy transferred = charge flow × potential difference



### Give your answer to 2 significant figures. [3 marks]

Energy transferred =

J




### **BLANK PAGE**






Why do solar panels on homes help reduce the environmental impact of using electrical devices? [1 mark]


Tick (✓) ONE box.



Less electricity is used in the home.



Less fossil fuel is burned.



The electricity from the solar panels is cheaper.



### 03

In an experiment, a beam of alpha particles was directed at a thin sheet of gold foil.

### 03.1

Most of the alpha particles passed straight through the gold foil.

Alpha particles which passed close to the nucleus of a gold atom did NOT pass straight through.

What happened to the alpha particles which passed close to the nucleus of a gold atom? [1 mark]



### 03.2

The results suggested that the diameter of the nucleus of a gold atom is  $\frac{1}{6000}$ of the diameter of the atom.

The diameter of a gold atom is 0.18 nm

Calculate the diameter of a gold nucleus in nm [2 marks]

### **Diameter =**



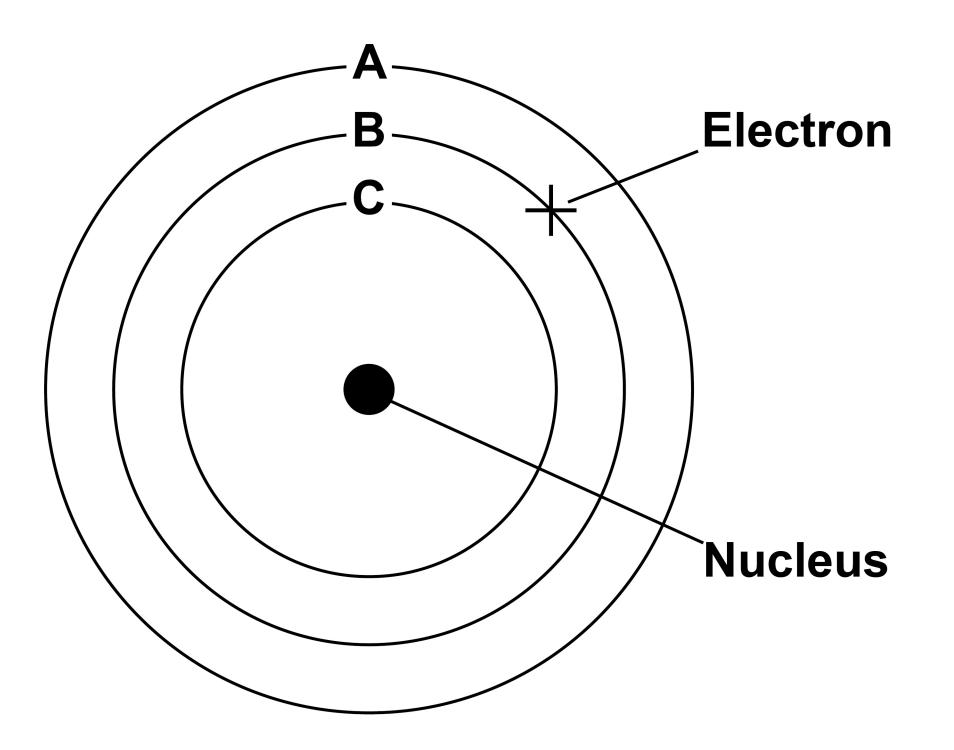




Further experiments showed that gold nuclei are surrounded by electrons in different energy levels.

FIGURE 4 shows three of the energy levels around the nucleus of a gold atom.

FIGURE 4

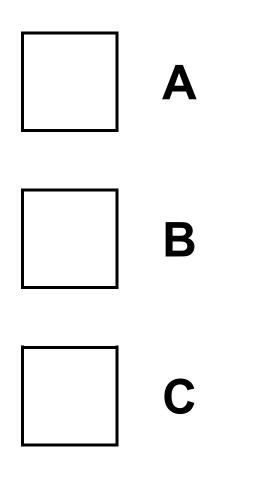




The electron in energy level B absorbs electromagnetic radiation.

Which energy level will the electron be in after it has absorbed the electromagnetic radiation? [1 mark]

Tick ( $\checkmark$ ) ONE box.







### FIGURE 5 Temperature in °C

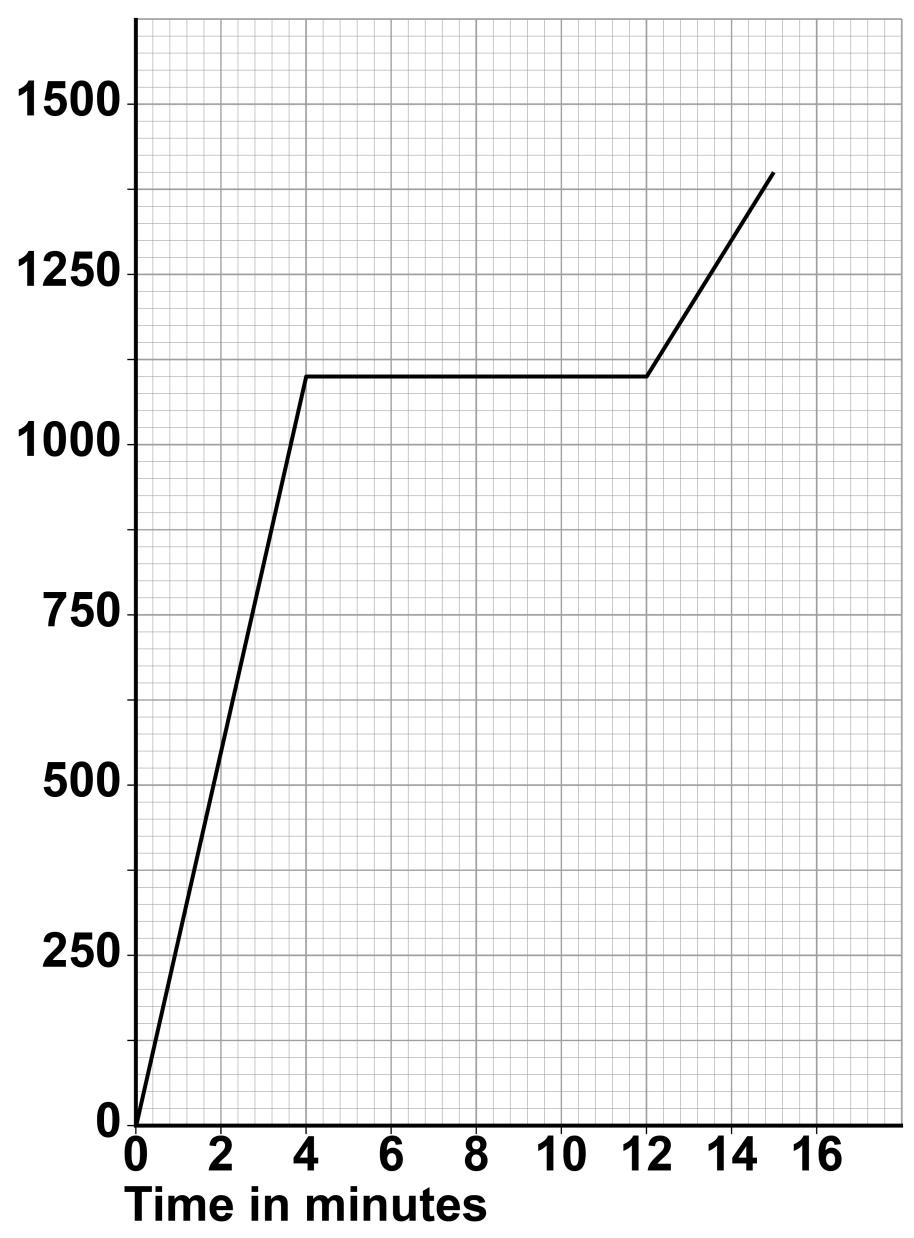




FIGURE 5, on the opposite page, shows how the temperature of a small sample of gold changes as it is heated from a solid to a liquid.



What is the melting point of the gold? [1 mark]

Melting point = °C



How many minutes did it take for all of the gold in the sample to change from solid to liquid? [1 mark]

Time taken =

minutes



### **BLANK PAGE**





# What does the gradient of the graph in FIGURE 5, on page 32, represent? [1 mark]

Tick (✓) ONE box.

The internal energy of the gold

-		

The rate of change of temperature of the gold

The specific heat capacity of the gold



### 0 4

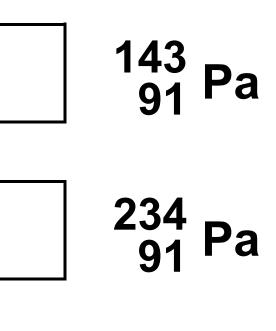
**Protactinium (Pa) is radioactive.** 



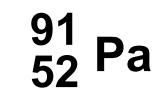
An atom of one isotope of protactinium contains 91 protons and 143 neutrons.

What is the correct symbol for this atom? [1 mark]

Tick (✓) ONE box.









#### **BLANK PAGE**



A teacher investigated how the count rate from a sample of protactinium changed over time.

#### **TABLE 2** shows the results.

TABLE 2

Time in	Count rate in
seconds	counts per second
0	200
50	122
100	74
150	45
200	27

FIGURE 6, on the opposite page, shows some of the teacher's results.



#### **Complete the graph in FIGURE 6.**

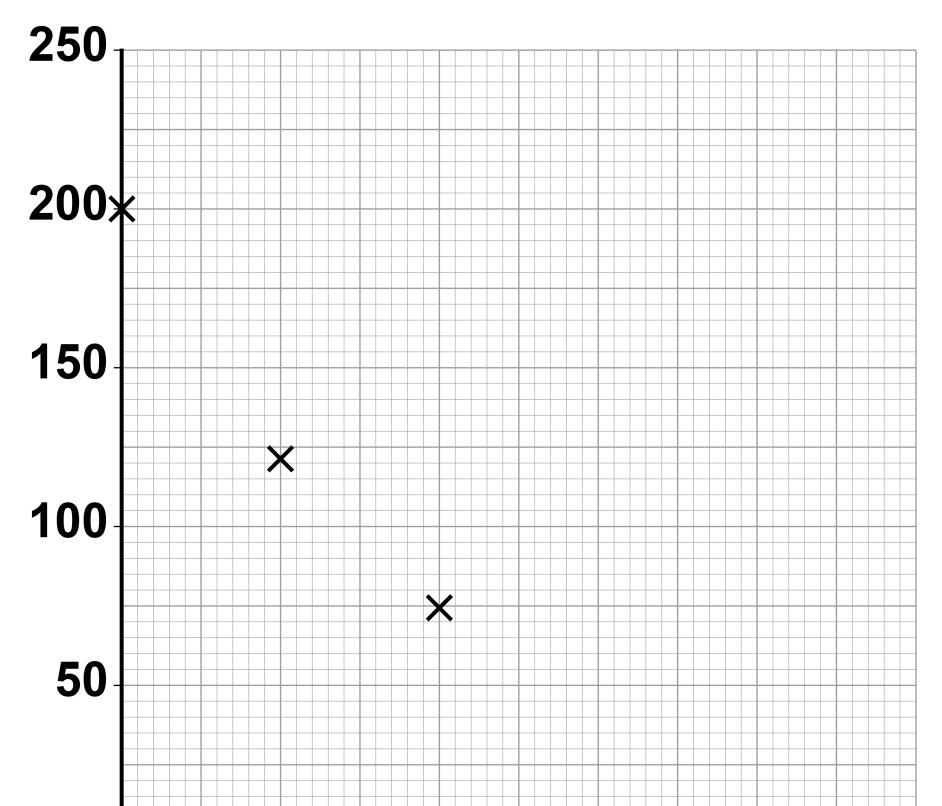
#### **Use data from TABLE 2.**

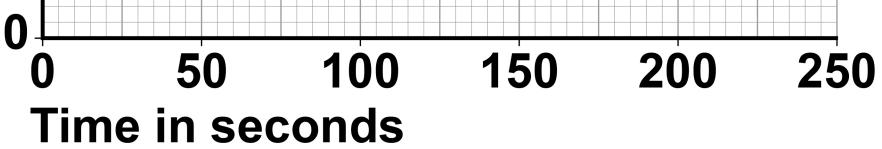
#### Draw the line of best fit. [2 marks]



#### FIGURE 6

#### Count rate in counts per second








#### **BLANK PAGE**





#### How much time did it take for the count rate to change from 200 counts per second to 100 counts per second? [1 mark]





What is the half-life of protactinium? [1 mark]

Half-life =






The nuclear radiation from the protactinium can pass through paper.

This radiation can only be detected up to 1 metre away from the protactinium.

What type of radiation is emitted by the protactinium? [1 mark]

Tick (✓) ONE box.





Beta

Gamma









# The teacher read an article about the effects of radiation on the human body.

# Why are articles in scientific journals generally more trustworthy than articles in newspapers? [1 mark]







#### FIGURE 7 shows a toaster.

#### FIGURE 7




The toaster is connected to the mains supply using a three-core cable.





# What is the function of the earth wire inside the cable? [1 mark]


### Tick (✓) ONE box.



To carry the current from the supply to the toaster

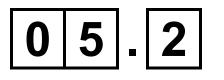
To complete the circuit in the toaster

To melt if a fault occurs inside the toaster



To stop the metal case of the toaster becoming live if a fault occurs





**Complete the sentences.** 

Choose answers from the list below. [3 marks]

- blue
- brown
- orange
- white
- yellow

The insulation around the earth wire is

green and

The insulation around the live wire is

#### The insulation around the neutral wire is





The toaster is switched on for 120 seconds.

The power of the toaster is 850 watts.

Calculate the energy transferred by the toaster.

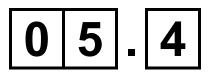
**Use the equation:** 

energy transferred = power × time

[2 marks]

#### Energy transferred = \_





**Complete the sentences.** 

Choose answers from the list below. [2 marks]

- chemical
- elastic potential
- kinetic
- thermal

When bread is lowered into the toaster, a spring is stretched. The stretched spring stores

energy.



## After the bread is toasted, the spring makes the toast move upwards. As the speed of the toast increases, the energy of

the toast increases.





#### Write the equation which links gravitational field strength, gravitational potential energy, height and mass. [1 mark]

### 0 5.6

The toast was moved upwards by the spring.

The change in gravitational potential energy of the toast was 0.049 J

#### The mass of the toast was 0.050 kg

#### gravitational field strength = 9.8 N/kg



# Calculate the change in height of the toast. [3 marks]

m

12

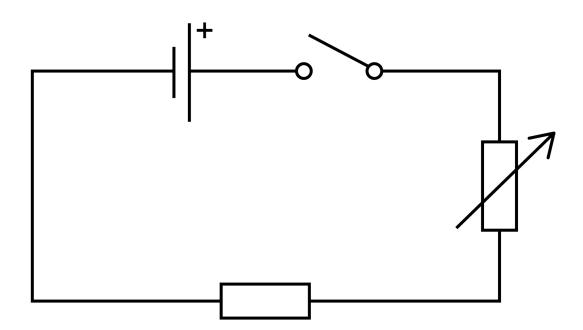


### 06

A student investigated how the current in a resistor varies with the potential difference across the resistor.

FIGURE 8 shows part of the circuit used.

#### **FIGURE 8**







The student connected an ammeter and a voltmeter into the circuit.

What is the correct way to connect the ammeter and the voltmeter into the circuit? [1 mark]

Tick (✓) ONE box.

AMMETER	VOLTMETER
In parallel with the resistor	In series with the resistor
In parallel with the cell	In series with the resistor
In series with the resistor	In parallel with the resistor







The student increased the resistance of the variable resistor.

How did increasing the resistance affect the current in the circuit? [1 mark]



How should the student change the circuit to give negative values for current and potential difference? [1 mark]





#### Name the type of relationship between current and potential difference for a resistor at constant temperature. [1 mark]

### 06.5

#### Write the equation which links current, potential difference and resistance. [1 mark]



#### **BLANK PAGE**






# The current in the resistor was 0.12 A when the potential difference across the resistor was 3.0 V

Calculate the resistance of the resistor. [3 marks]

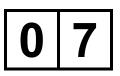
#### **Resistance =**

#### [Turn over]





Ω



A scientist cooled the air inside a container.

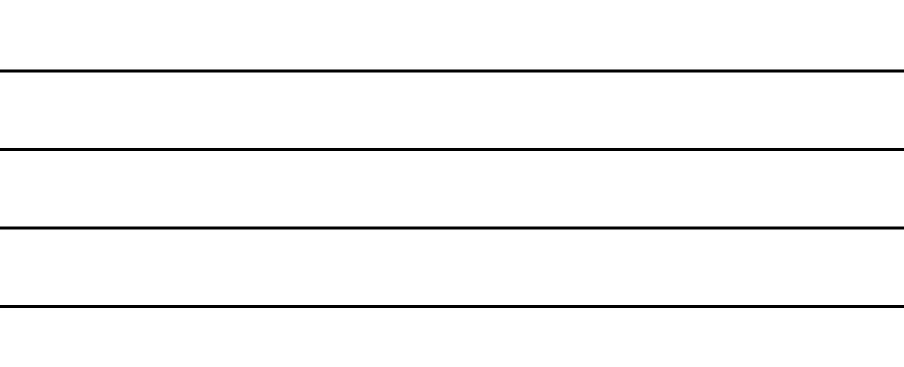
## 0 7.1

The temperature of the air changed from 20 °C to 0 °C

The volume of the container of air stayed the same.

Explain how the motion of the air molecules caused the pressure in the container to change as the temperature decreased. [3 marks]









The air contained water that froze at 0 °C

The change in internal energy of the water as it froze was 0.70 kJ

The specific latent heat of fusion of water is 330 kJ/kg

Calculate the mass of ice produced.

Use the Physics Equations Sheet. [3 marks]



# Mass of ice = kg





The air also contained oxygen, nitrogen and carbon dioxide.

Oxygen boils at –183 °C and freezes at –218 °C

Nitrogen boils at –195 °C and freezes at –210 °C

Carbon dioxide sublimates at –78 °C

The scientist continued to cool the air to a temperature of –190 °C



What is the state of each substance at –190 °C? [2 marks]

# Tick ( $\checkmark$ ) ONE box for EACH row of the table.

Substance	Solid	Liquid	Gas
Oxygen			
Nitrogen			
Carbon dioxide			





The air also contained a small amount of argon.

As the temperature of the air decreased from 20 °C to –190 °C the argon changed from a gas to a liquid to a solid.

Explain the changes in the arrangement and movement of the particles of the argon as the temperature of the air decreased. [6 marks]



65

#### **END OF QUESTIONS**





#### **BLANK PAGE**

For Examiner's Use		
Question	Mark	
1		
2		
3		
4		
5		
6		
7		
TOTAL		

#### **Copyright information**

For confidentiality purposes, from the November 2015 examination series, acknowledgements of third-party copyright material are published in a separate booklet rather than including them on the examination paper or support materials. This booklet is published after each examination series and is available for free download from www.aqa.org.uk after the live examination series.

Permission to reproduce all copyright material has been applied for. In some cases, efforts to contact copyright-holders may have been unsuccessful and AQA will be happy to rectify any omissions of acknowledgements. If you have any queries please contact the Copyright Team, AQA, Stag Hill House, Guildford, GU2 7XJ

Copyright © 2019 AQA and its licensors. All rights reserved.

#### IB/M/JW/Jun19/8464/P/1F/E2



