

Surname

Other Names

Centre Number

Candidate Number

Candidate Signature ____

I declare this is my own work.

GCSE MATHEMATICS

H

Higher Tier Paper 2 Calculator 8300/2H

Thursday 4 June 2020 Morning


Time allowed: 1 hour 30 minutes

At the top of the page, write your surname and other names, your centre number, your candidate number and add your signature.



For this paper you must have:

- a calculator
- mathematical instruments.



INSTRUCTIONS

- Use black ink or black ball-point pen.
 Draw diagrams in pencil.
- Answer ALL questions.
- You must answer the questions in the spaces provided. Do not write on blank pages.
- If you need extra space for your answer(s), use the lined pages at the end of this book. Write the question number against your answer(s).
- Do all rough work in this book. Cross through any work you do not want to be marked.



INFORMATION

- The marks for questions are shown in brackets.
- The maximum mark for this paper is 80.
- You may ask for more answer paper, graph paper and tracing paper. These must be tagged securely to this answer book.

ADVICE

In all calculations, show clearly how you work out your answer.

DO NOT TURN OVER UNTIL TOLD TO DO SO



Answer ALL questions in the spaces provided.

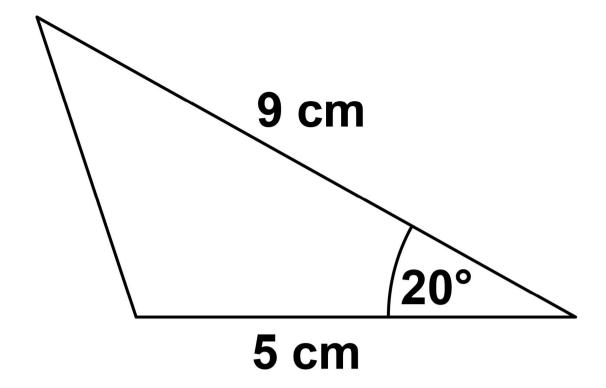
Which of these is a correct identity?
Circle your answer. [1 mark]

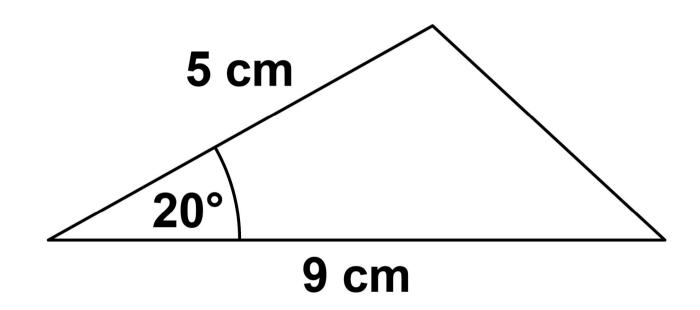
$$x + 4x \equiv 5x$$
 $6x \equiv 18$

$$2x + 1 \equiv 7 \qquad 7x + 9 \equiv x$$



2





The diagrams are not drawn accurately.

Circle the reason why these triangles are congruent. [1 mark]

RHS ASA SSS SAS



3 Circle the number that is written in standard form. [1 mark]

$$0.9 \times 10^{-3}$$

$$6 \times 10^{0.5}$$

$$5.2 \times 10^{-4}$$

$$12 \times 10^{7}$$

4 Circle the expression that has the LARGEST value when a < -1 [1 mark]

$$\frac{1}{2}a$$

a

$$a^2$$

 a^3

4



BLANK PAGE



The time students spent watching TV was recorded.

The table shows the average daily time per student each year from 2012 to 2019

Year	Time (minutes)
2012	157
2013	148
2014	138
2015	124
2016	113
2017	100
2018	90
2019	82

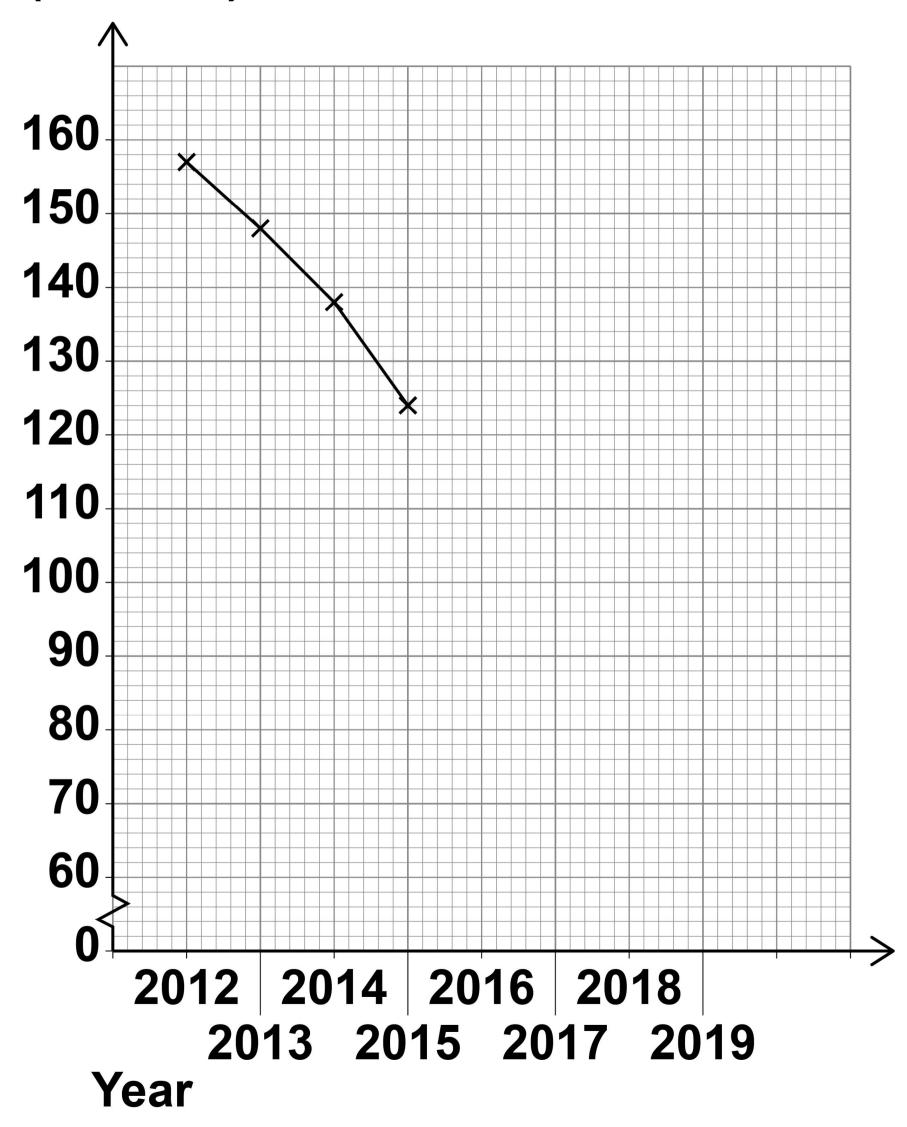
A time series graph, on page 9, is drawn to represent the data.

The first four points have been plotted.



5 (a) Complete the graph. [2 marks]

Time (minutes)





BLANK PAGE



5 (b)	Use the graph, on estimate the average student in 2020	age daily time per
	Answer	minutes



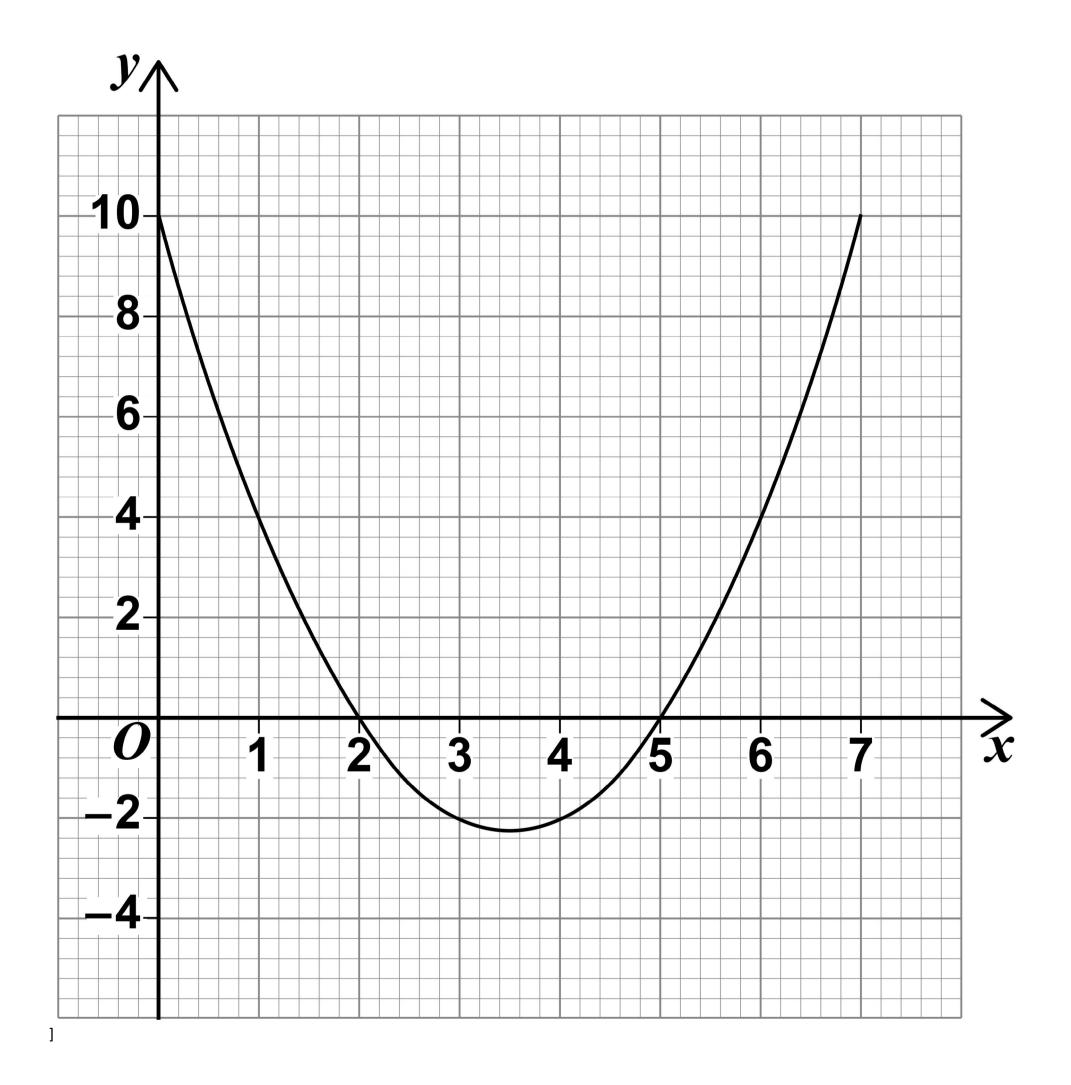
BLANK PAGE



	Work out the highest common factor (HCF) of 75 and 105 [2 marks]		
(11	Cijoi/Janu 105 [Zinarks]		
Ar	nswer		
rn	over]		



Here is the graph of $y = x^2 - 7x + 10$ for values of x from 0 to 7





7 (a) Write down the roots of $x^2 - 7x + 10 = 0$ [2 marks]
Answer

7 (b) Write down the *x*-coordinate of the turning point of the curve. [1 mark]

Answer



8	At a party there are 90 people.
	48 are women and 42 are men.
	Some women leave.
	Some men arrive.
	The ratio of women to men is now 10:11
	Are there now more than 90 people at the party?
	Tick ONE box.
	Yes
	No
	Cannot tell



Show working to support your answer. [2 marks]

	_

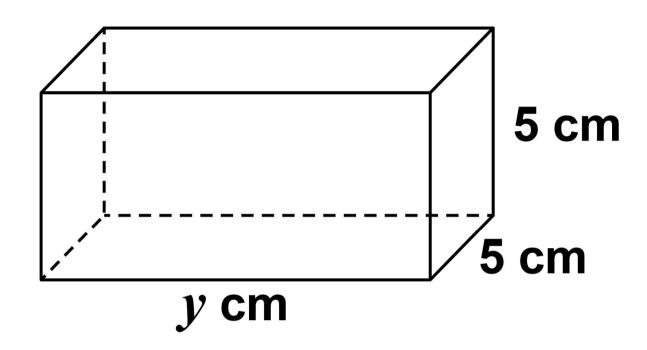
[Turn over]

5




9 Here is a cuboid.

The diagram is not drawn accurately.



9 (a) Assume that the total surface area of the cuboid is 200 cm²

Work out the volume of the cuboid. [3 marks]





Answer	cm ³



BLANK PAGE



9	(b)	In fact, the total surface area of the cuboid is smaller than 200 cm ²	
		What does this mean about the volume of the cuboid?	
		Tick ONE box. [1 mark]	
		It is smaller than the answer to part (a)	
		It is bigger than the answer to part (a)	
		It is the same as the answer to part (a)	
		It could be any of the above	
[Tu	urn (over] 4	 •



10 Alex and Bev sat six tests, each with 50 marks.

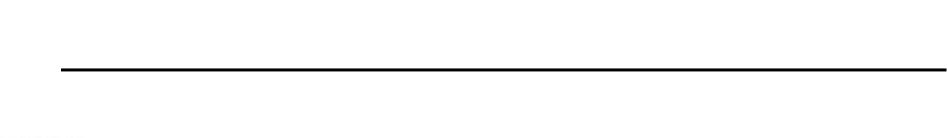
The table shows their mean percentages after five tests.

Alex	60%
Bev	52%

After all six tests, their mean percentages were equal.

In the sixth test, Alex scored 24 out of 50

Work out Bev's score, out of 50, in the sixth test. [4 marks]





Answer	out of 50



11	A solid piece of silver has mass 2.625 kilograms volume 250 cm ³ Work out the density of the piece of silver.			
			_	
	Answerg/cm ²	_ 3		

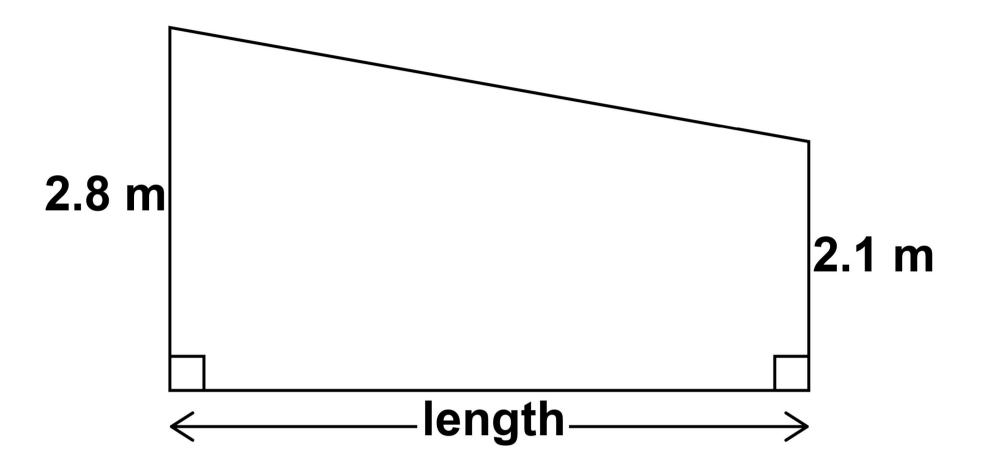


12	Work out the gradient of the straight line through (-2, 3) and (1, 9) [2 marks]			
	Answer			
[Tu	ırn over]	8		



13 The diagram shows a wall.

The diagram is not drawn accurately.



The area of the wall is 39.2 m²

Work out the length of the wall. [3 marks]



Answer	m



14 A marathon takes place each year.

In 2020 there were 6500 runners.

PREDICTION

For each of the next 3 years the number of runners will increase by 5%

Does this predict that in 2023 there will be more than 7500 runners?

You MUST show your working. [3 marks]







Rearrange $a = \frac{b}{c} + 5$ to make c the subject. [3 marks]



Answer

BLANK PAGE



16 On a restaurant menu there are 22 main dishes, of which $\frac{4}{11}$ are gluten-free

7 rice dishes, which are all gluten-free 5 naan breads, of which 40% are gluten-free.

This Meal Deal is on the menu.

Choose one main dish, one rice dish and one naan bread

How many of the possible Meal Deals are totally gluten-free? [3 marks]



Answer	
Turn overl	<u>-</u>

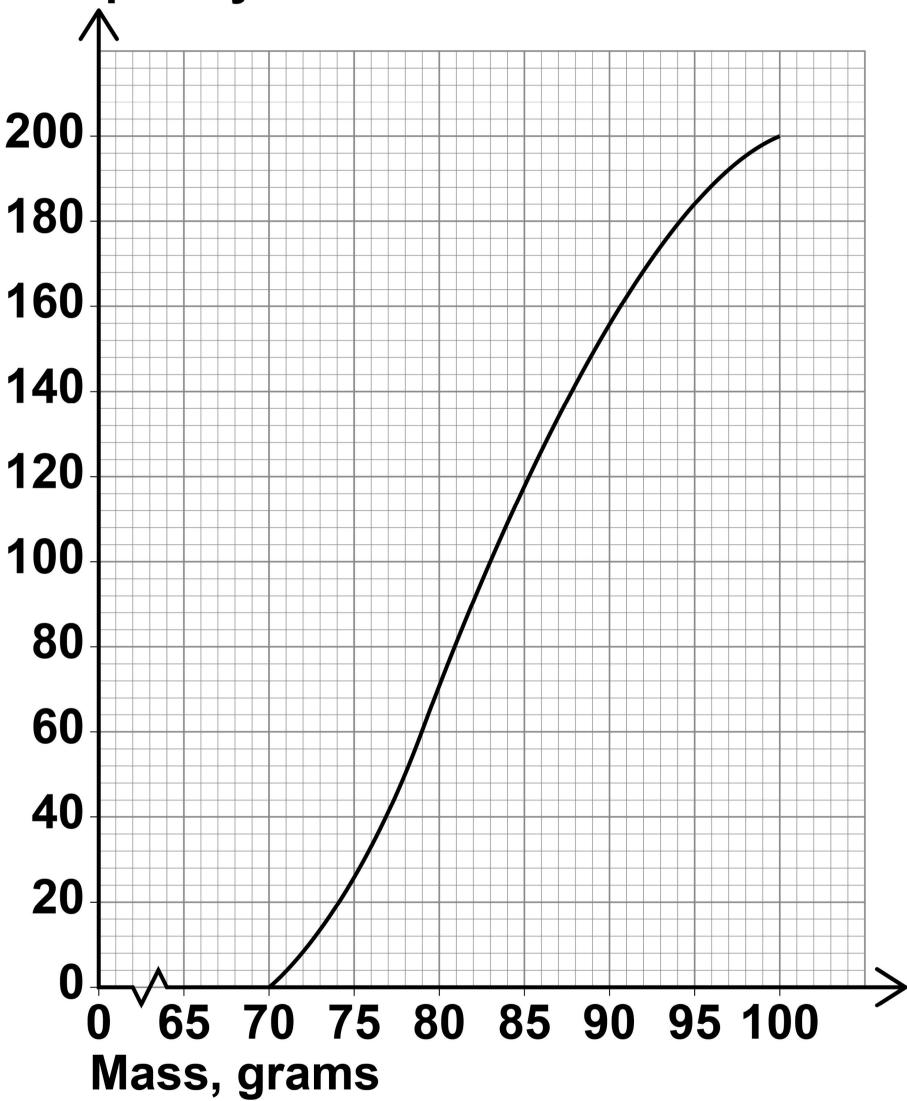


The cumulative frequency graph, on the opposite page, shows information about the masses of 200 apples.

17 (a)	Estimate the median mass.	[1 mark]
	Answer	grams









BLANK PAGE

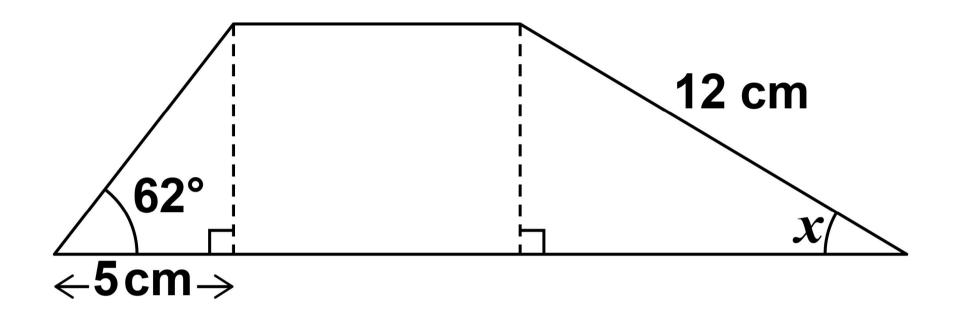


17 (b)	Apples with mass 90 grams or less cost 32p each.				
	Apples with mass more than 90 grams cost 39p each.				
	Estimate the TOTAL cost of the 200 apples. [3 marks]				
	Answer £				
[Turn	over]	4			




18 This shape is made from two right-angled triangles and a rectangle.

The diagram is not drawn accurately.



Work out the size of angle *x*. [4 marks]





Answer	degrees



a and b are positive values.

Show that
$$\frac{7a+2b-3a}{8a+6b+2a-b}$$
 always

simplifies to the same value. [3 marks]



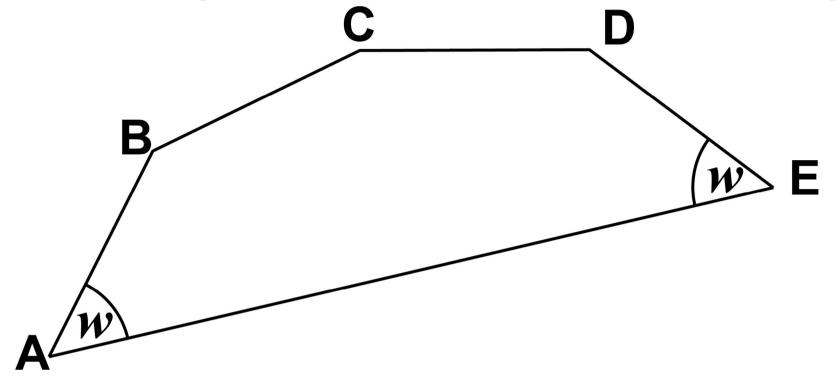


BLANK PAGE




20 AB, BC, CD and DE are four of the sides of a regular decagon.

The diagram is not drawn accurately.



Work out the size of angle w. [3 marks]





Answer	degrees



21 (a) Circle the point that is on the graph of $y = \frac{1}{x}$ [1 mark]

$$(-1, 1)$$

(-1, 1) (0.3, 3)

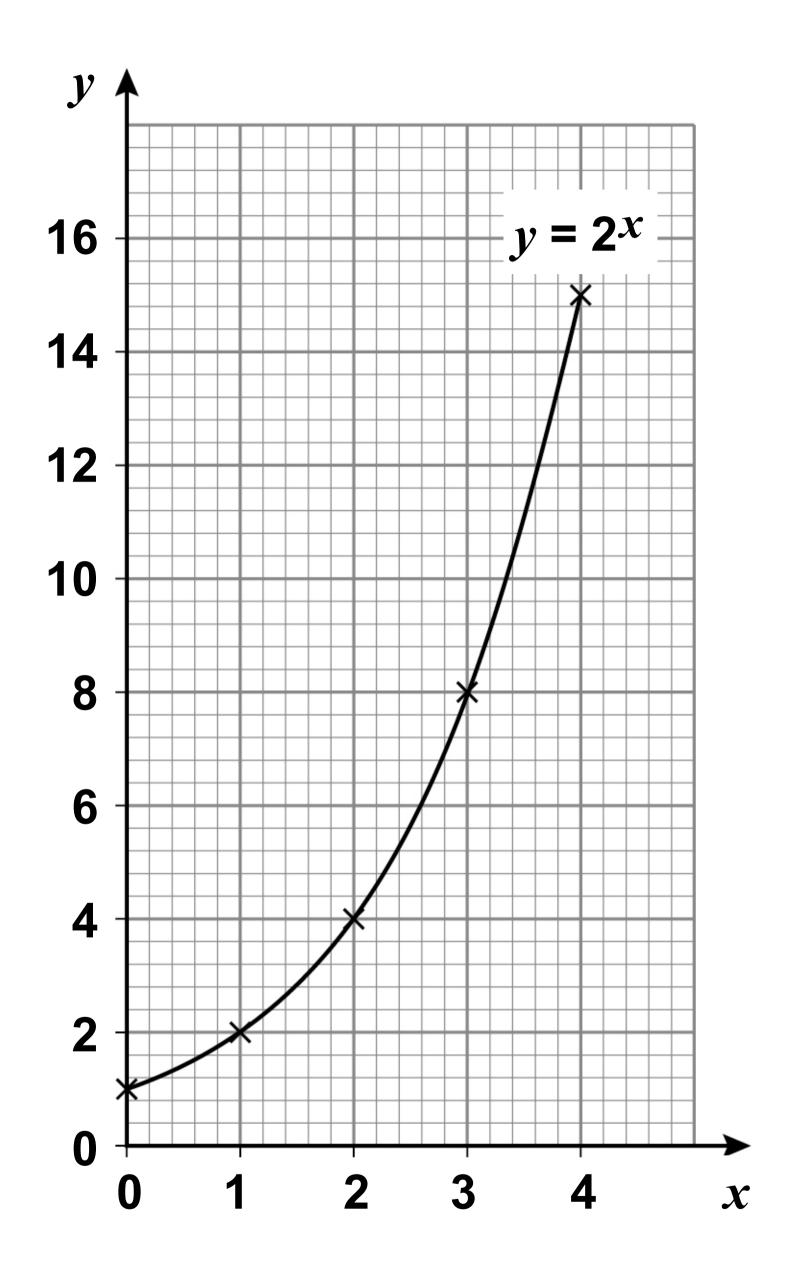
$$(0.8, 0.2)$$
 $(2.5, 0.4)$

21 (b) Leo wants to draw the graph of $y = 2^x$ for values of x from 0 to 4

> Here is his graph, on the opposite page.

Make one criticism of his graph. [1 mark]

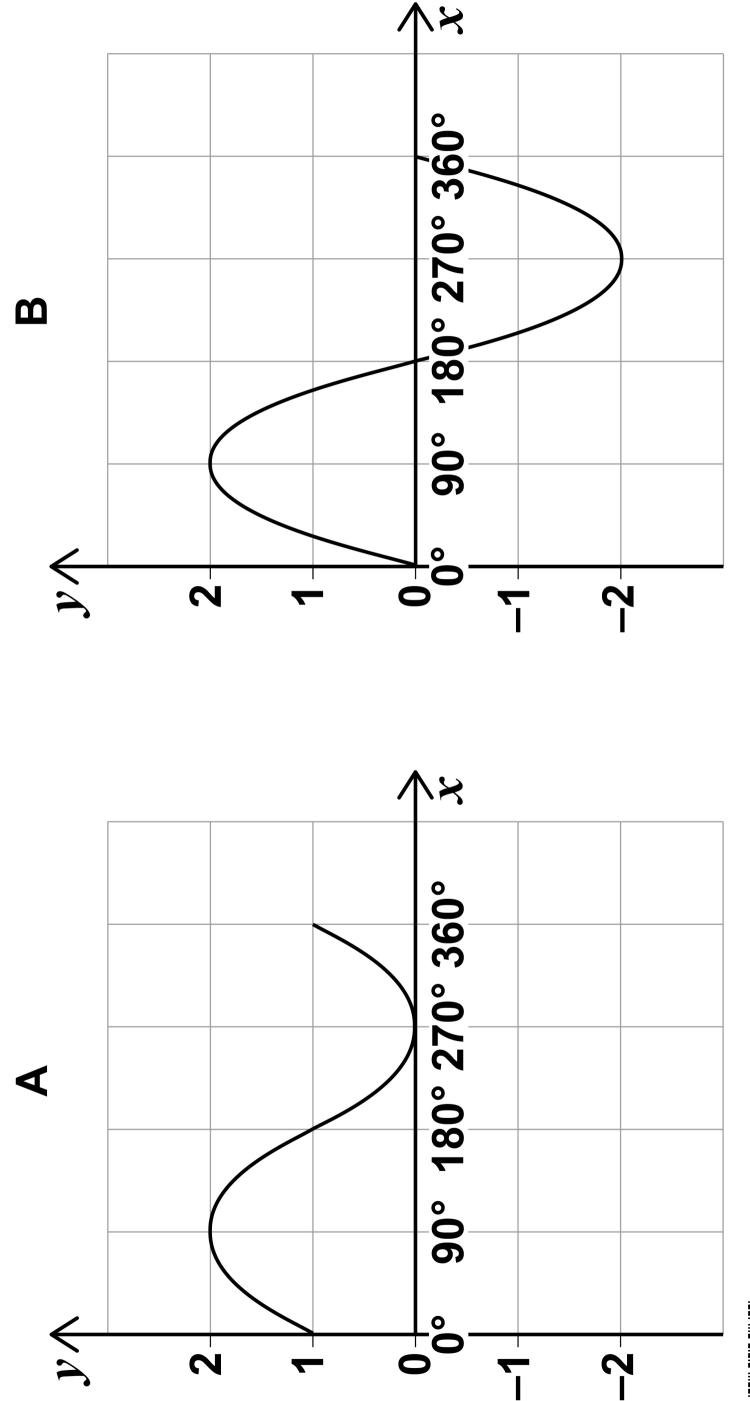






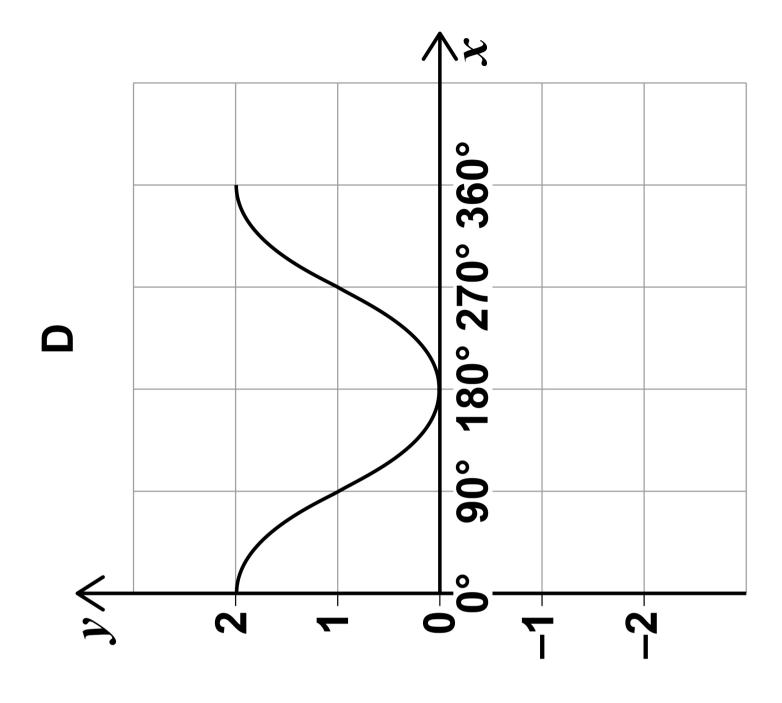
22 One of these is the graph of $y = 1 + \sin x$ for $0^{\circ} \le x \le 360^{\circ}$

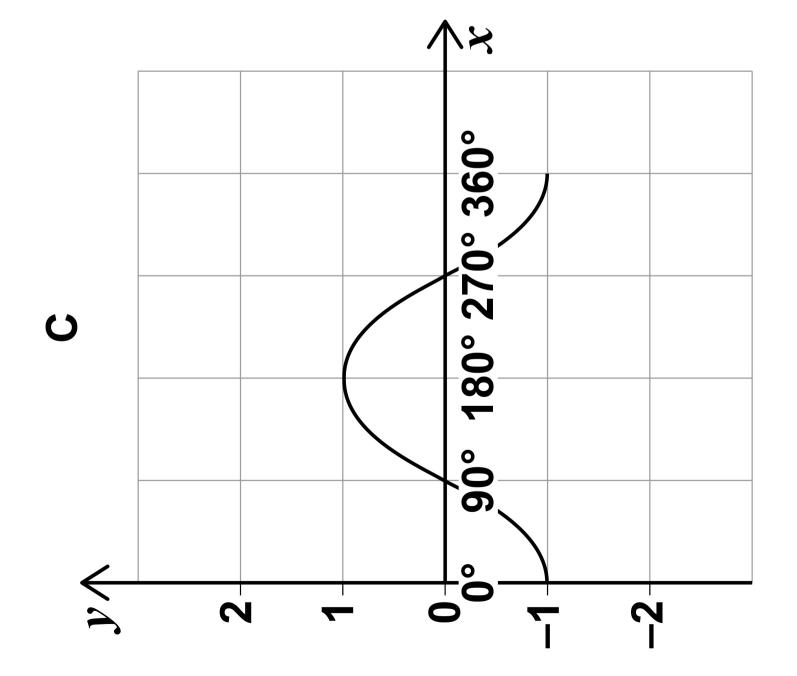
letter above the correct graph. [1 mark] Circle the




46







[Turn over]



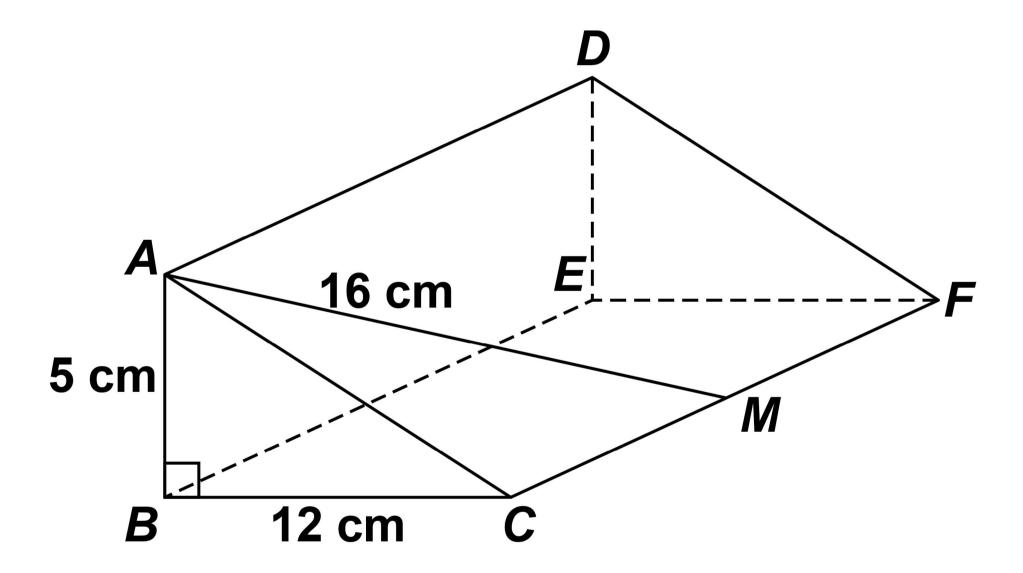
23 Right-angled triangle ABC is the cross section of a prism.

AB = 5 cm BC = 12 cm

M is the midpoint of *CF*.

AM = 16 cm

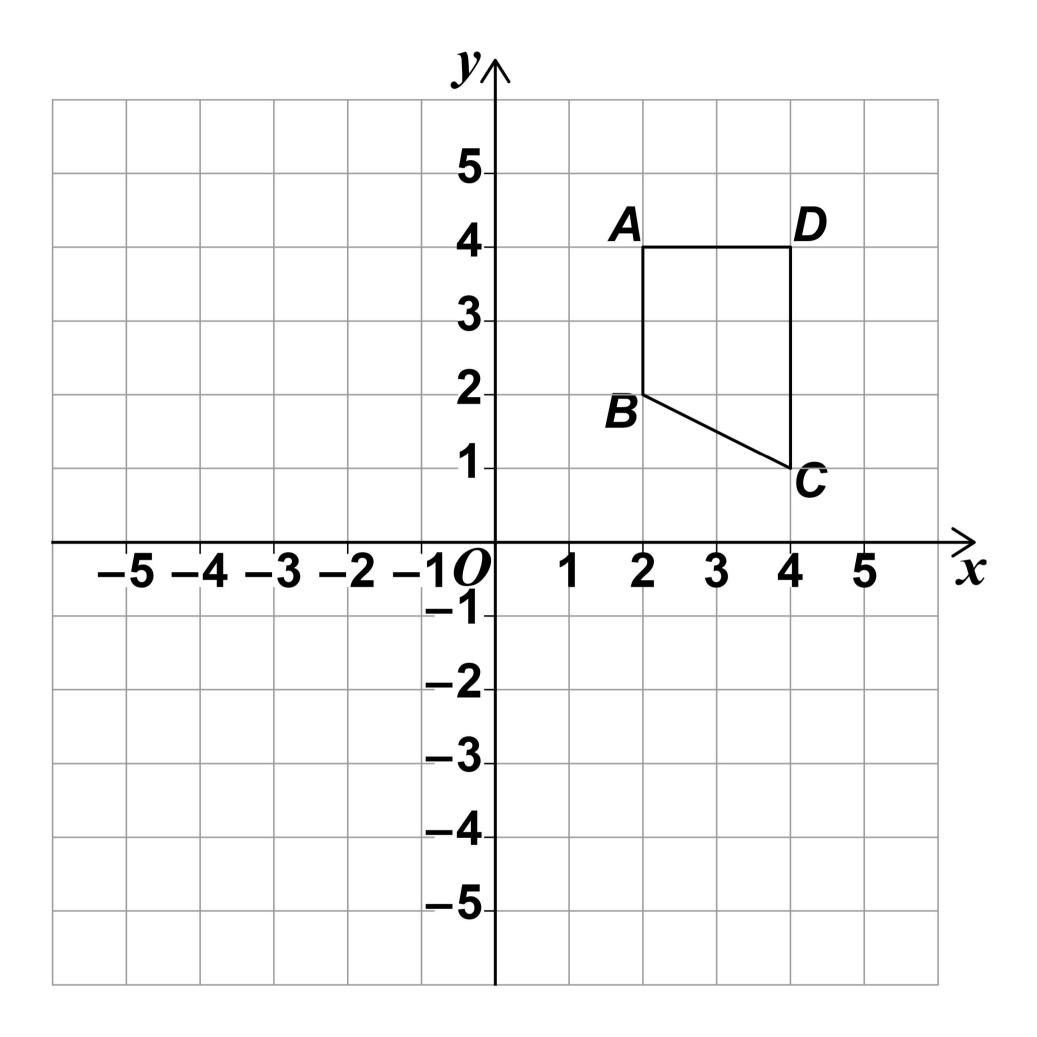
The diagram is not drawn accurately.





Work out the volume [4 marks]	or the prism.
Answer	CI
·	
ırn over]	_

24 Quadrilateral *ABCD* is shown.

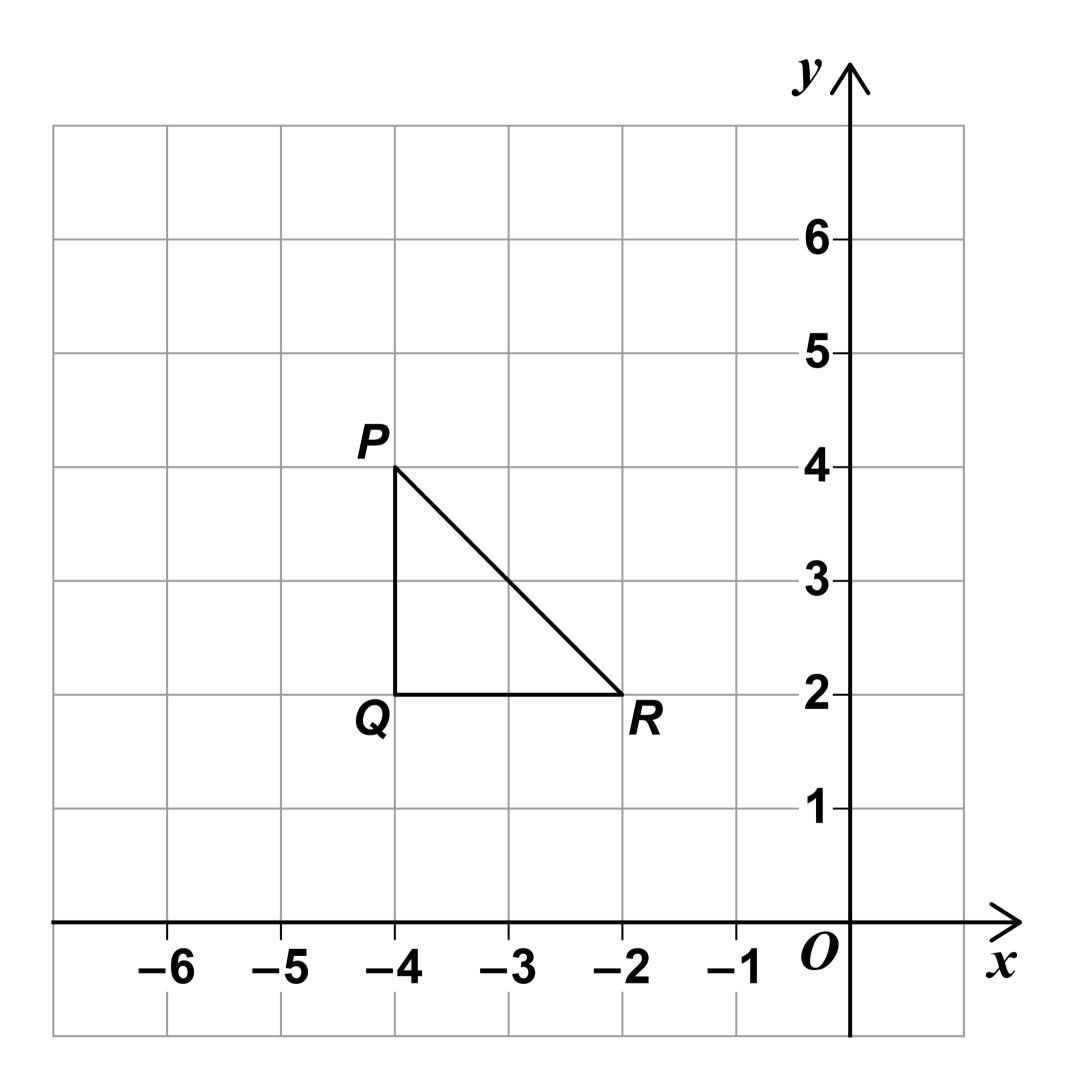




24 (a)	Work out the coordinates of C when <i>ABCD</i> is				
	rotated 90° clockwise about <i>O</i>				
	then				
	translated by $\begin{pmatrix} -6 \\ 2 \end{pmatrix}$				
	[2 marks]				
	Answer (,)			



24 (b) Triangle *PQR* is shown.





When *PQR* is reflected in a line, *P* AND *R* are invariant points.

Circle the equation of the line. [1 mark]

$$y = x + 6$$

$$y = -x$$

$$y = 2$$

$$x = -4$$

25 Factorise $3x^2 + 11x - 20$ [2 marks]

Answer

[Turn over]

5



26 Edith's van can safely carry a maximum load of 920 kilograms.

She wants to use her van to carry
30 sacks of potatoes, each of mass
25 kilograms to the nearest kilogram
and

20 sacks of carrots, each of mass 7.5 kilograms to 1 decimal place.

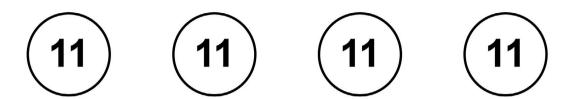
Can she definitely use her van safely in one journey?

You MUST show your working. [4 marks]





27 These 20 discs are in a bag.



 22
 22
 22
 22
 22

 33
 33
 33
 33
 33

44 44 44

Two of the discs are taken at random from the bag.

Work out the probability that the first disc has a SMALLER number than the second disc. [4 marks]



A 10 01110 11			
Answer _	 	 	



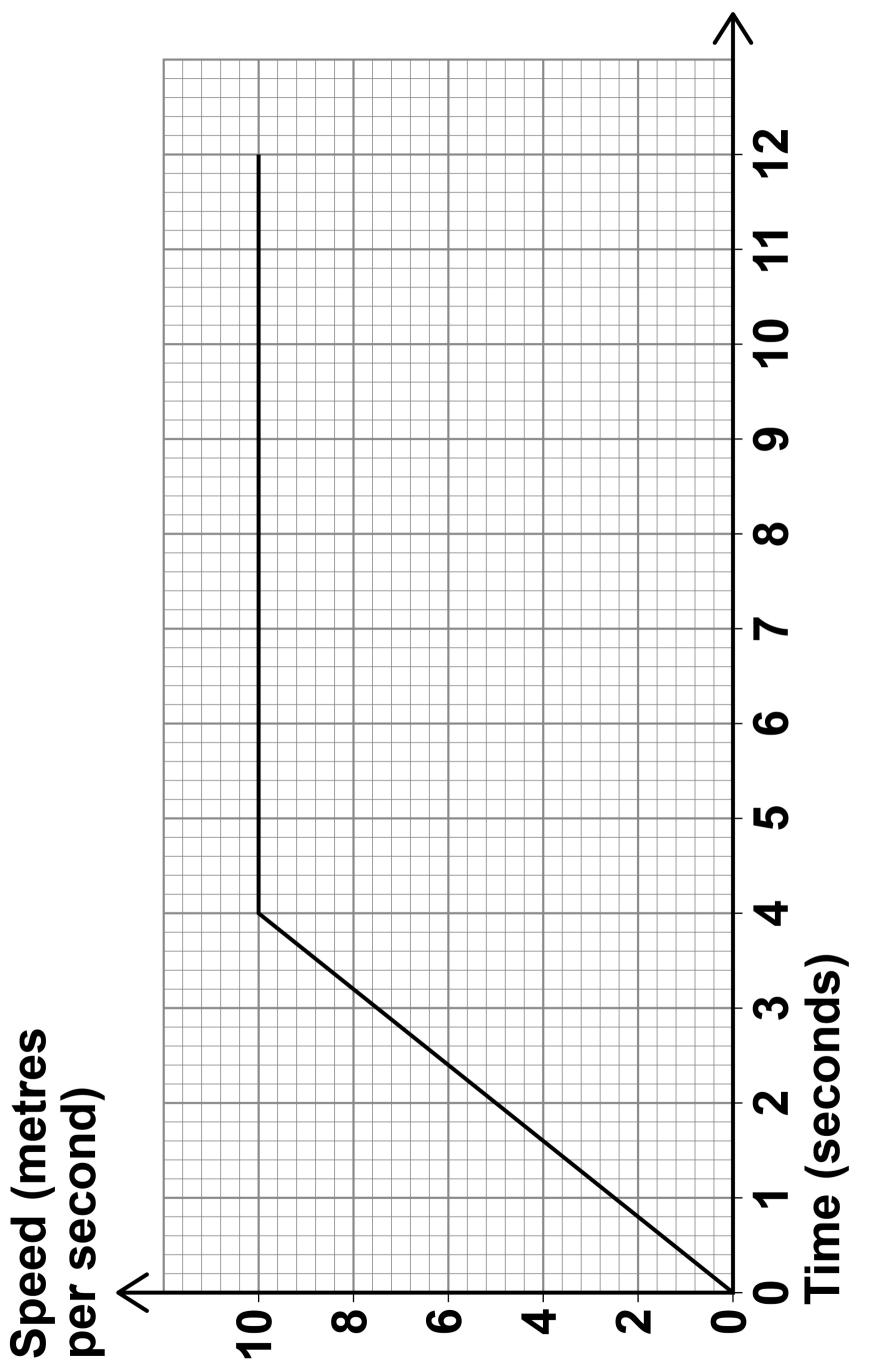
ents	
represents	
page, r	
te	
pposi	
the o	e run.
h, on	of the
graph	seconds
d-time	2 sec
e speed-time ç	irst 12
Lhe	he f

28 A horse runs in a field.

many seconds had the horse run a distance After how many seconds of 75 metres? [3 marks]

seconds			
Wer			
Ansv			







[Turn

29 Solve
$$\frac{5}{4x+1} = \frac{2x}{x^2+3}$$

Give your solutions to 3 significant figures.

You MUST show your working.
[5 marks]





Answer		
WII2MAI		

END OF QUESTIONS



Additional page, if required.
Write the question numbers in the left-hand margin.



Additional page, if required.
Write the question numbers in the left-hand margin.



BLANK PAGE

For Examiner's Use		
Pages	Mark	
4–6		
8–13		
14–17		
18–21		
22–25		
26–29		
30–33		
34–37		
38–40		
42–45		
46–49		
50–53		
54–57		
58–61		
TOTAL		

Copyright information

For confidentiality purposes, all acknowledgements of third-party copyright material are published in a separate booklet. This booklet is published after each live examination series and is available for free download from www.aqa.org.uk.

Permission to reproduce all copyright material has been applied for. In some cases, efforts to contact copyright-holders may have been unsuccessful and AQA will be happy to rectify any omissions of acknowledgements. If you have any queries please contact the Copyright Team.

Copyright © 2020 AQA and its licensors. All rights reserved.

IB/M/SB/Jun20/8300/2H/E3



