

Please write clearly in	block capitals.		
Centre number		Candidate number	
Surname			
Forename(s)			_
Candidate signature			

GCSE MUSIC

Component 1 Understanding Music

Tuesday 4 June 2019

Afternoon

Time allowed: 1 hour 30 minutes

Materials

You will not need any other materials.

Instructions

- Use black ink or black ball-point pen. You may use pencil for music notation.
- Fill in the boxes at the top of this page.
- Answer all questions in Section A.
- · Answer Question 09 in Section B.
- Answer one question from questions 10 to 12 in Section B.
- You must answer the questions in the spaces provided. Do not write outside the box around each page or on blank pages.
- Do all rough work in this book. Cross through any work you do not want to be marked.
- If you need extra paper, use the Supplementary Answer Sheets.

Information

- The marks for questions (or part questions) are shown in brackets.
- The maximum mark for this paper is 96.
- You have **three** minutes to read through the paper before the CD is played.
- There will be suitable pauses for you to read and answer the questions.
- You will be assessed on your ability to:
 - use good English
 - organise information clearly
 - use specialist vocabulary where appropriate.

For Examiner's Use		
Question	Mark	
1		
2		
3		
4		
5		
6		
7		
8		
9		
10		
11		
12		
TOTAL		



Section A: Listening

	Answer all questions in this section.	
	Answer an questions in this section.	
0 1	Area of study 1: Western Classical Tradition 1650 – 1910	
	You will hear two excerpts.	
	Each excerpt will be played three times.	
	Excerpt A	
	You may find it helpful to tick a box each time you hear the excerpt.	
0 1.1	Name the family of instruments heard at the beginning of this excerpt.	[1 mark]
0 1.2	Give a suitable dynamic marking for the beginning of this excerpt.	[1 mark]
0 1.3	Which type of choir is singing in this excerpt? Circle your answer.	[1 mark]
	boys' choir ladies' choir	
	male voice choir mixed voice choir	
0 1.4	Describe the texture of the vocal parts in this excerpt.	[1 mark]



		1 _
	Excerpt B	Do not w outside t box
	You may find it helpful to tick a box each time you hear the excerpt.	
0 1.5	Name the harmonic device heard in this excerpt. [1 mark]	
0 1.6	What is the tonality at the beginning of this excerpt? [1 mark]	
0 1.7	Identify three features of melody , rhythm and / or use of the instrument used in this excerpt typical of the piano music of Chopin and Schumann. [3 marks]	
	1	
	2	
	3	9
	Turn over for the next question	



0 2	Area of study 2: Popular Music
	This excerpt will be played four times.
	You may find it helpful to tick a box each time you hear the excerpt.
0 2.1	Which one of the following patterns best matches the opening bar of this excerpt?
	Tick your answer.
	This source cannot be reproduced here due to third party copyright restrictions. [1 mark]
0 2.2	Name the instrument playing the pattern in 02.1 . [1 mark]
0 2.3	Different chords are played in bars 1, 2 and 4. The first chord is major. Describe the chords played in bars 2 and 4 as 'major', 'minor' or 'dominant seventh'. [2 marks]
	bar 2:
	bar 4:
0 2.4	What happens to the dynamics when the drums enter? [1 mark]
0 2.5	The bass guitar enters at the same time as the drums. Describe the rhythm the bass guitar plays. [1 mark]



0 2.6	Identify three features of metre , melody and / or texture used in this excerpt typical of Pop music from the 1990s to the present.	outside the
	[3 marks]	
	1	
	2	
	3	
		9
I		1

Turn over for the next question



0 3	Area of study 3: Traditional Music
	You will hear two excerpts.
	Each excerpt will be played three times.
	Excerpt A
	You may find it helpful to tick a box each time you hear the excerpt.
	These lyrics are sung during the excerpt:
	This source cannot be reproduced here due to third party copyright restrictions.
0 3.1	Name the chord accompanying line 3 as 'major', 'minor' or 'dominant seventh'. [1 mark]
0 3.2	Name the interval sung to the two syllables of "Graceland". [1 mark]
0 3.3	After line 7, the guitars play a short phrase.
	Which of the following melodic devices is used in the phrase?
	Circle your answer. [1 mark]
	inversion ostinato retrograde sequence
0 3.4	Describe the texture of this excerpt after the voice has entered. [1 mark]



Excerpt B	Do not write outside the box
You may find it helpful to tick a box each time you hear the excerpt.	
Name the instruments playing the accompaniment. [1 mark]	
Identify three features of melody , harmony and / or texture used in this excerpt typical of Blues music from 1920 – 1950. [3 marks]	
1	
2	
	8
Turn over for the next question	0
	You may find it helpful to tick a box each time you hear the excerpt.



0 4	Area of study 4: Western Classical Tradition since 1910	
	You will hear two excerpts.	
	Excerpt A	
	This excerpt will be played four times.	
	You may find it helpful to tick a box each time you hear the excerpt.	
0 4.1	Which one of the following is a feature of the melody?	
	Circle your answer.	[d manula]
а	nacrusis inversion retrograde sequence	[1 mark]
0 4.2	On which note of the scale does the melody begin?	[1 mark]
0 4.3	Which type of instrumental group is playing in this excerpt?	
	Circle your answer.	[1 mark]
	Brass Band Orchestra	
	String Orchestra Wind Band	
0 4.4	Describe the texture of this excerpt.	[1 mark]
0 4.5	What is the tonality at the end of this excerpt?	[1 mark]



0 4.6	Whi	ich one of the followin	g best matches the f	form of this excerpt?		Do not write outside the box
	Circ	cle your answer.			[1 mark]	
		$A^1A^2A^3A^4$	$A^1B^1A^2B^2$	A ¹ BA ² C	ABCD	
	Exc	cerpt B				
	This	s excerpt will be playe	d three times.			
	You	ı may find it helpful to	tick a box each time	you hear the excerpt.		
0 4.7		ntify three features of excerpt typical of the		and / or use of instrum	entation used in [3 marks]	
	1					
	2					
	3					
						9

Turn over for the next question



0 5	Area of study 1: Western Classical Tradition 1650 – 1910
	This excerpt will be played four times.
	You may find it helpful to tick a box each time you hear the excerpt.
0 5.1	Name the family of instruments heard at the beginning of this excerpt. [1 mark]
0 5.2	On the score, fill in the missing notes in bars 6 – 7 using the given rhythm. [5 marks]
Andan	2 3 4 4 4 4 4 4 4 4 4 4 4 4 4 4 4 4 4 4
5	6 7 8 music continues
0 5.3	Identify two features of harmony and / or tonality used in this excerpt typical of music of the Classical period. [2 marks]
	2



0 6	Area of study 2: Popular Music	Do not write outside the box
	You will hear two excerpts.	
	Each excerpt will be played three times.	
	Excerpt A	
	You may find it helpful to tick a box each time you hear the excerpt.	
0 6.1	The opening lyrics are "Thank you for the days".	
	Describe two features of the melodic movement of the music sung to these lyrics. [2 marks]	
	1	
	2	
0 6.2	Identify two features of rhythm and / or texture used in this excerpt typical of Rock music of the 1960s and 1970s. [2 marks]	
	2	
	Question 6 continues on the next page	

	Excerpt B
	You may find it helpful to tick a box each time you hear the excerpt.
0 6 . 3	The first vocal phrase of this excerpt is sung to the lyrics "Suddenly Seymour".
	Which one of the following patterns best matches its shape?
	Tick your answer.
	This source cannot be reproduced here due to third party copyright restrictions. [1 mark]
0 6 . 4	Which two of the following can be heard in this excerpt?
	Circle your answers. [2 marks]
	hemiola inversion modulation
	pedal sequence
0 6.5	Name one rhythmic feature heard in this excerpt. [1 mark]
0 6.5	
0 6 . 5	
0 6.5	
0 6 . 5	
0 6.5	
0 6 . 5	
0 6.5	
0 6 . 5	
0 6.5	




0 7	Area of study 3: Traditional Music	Do not write outside the box
	You will hear two excerpts.	
	Excerpt A	
	This excerpt will be played four times.	
	You may find it helpful to tick a box each time you hear the excerpt.	
0 7.1	Name the instrument playing the melody in the introduction to this excerpt. [1 mark]	
0 7.2	Which one of the following best fits the group of singers heard in this excerpt? Circle your answer.	
	[1 mark]	
	SAT SSA STB TTB	
0 7.3	What is the time signature of this excerpt? [1 mark]	
0 7.4	What is the tonality of this excerpt? [1 mark]	
0 7.5	Identify two features of melody and / or harmony used in this excerpt typical of contemporary folk music of the British Isles. [2 marks]	
	1	
	2	



	Excerpt B	
	This excerpt will be played three times.	
	You may find it helpful to tick a box each time you hear the excerpt.	
0 7.6	How many different chords are used in this excerpt?	[1 mark]
0 7.7	On which beat or beats of the bar are the chords played during this excerpt?	[1 mark]
0 7.8	Which of the following is heard in the bass?	
	Circle your answer.	[1 mark]
	glissando pedal riff walking bass	







0 8	Area of study 4: Western Classical Tradition since 1910
	This excerpt will be played four times.
	You may find it helpful to tick a box each time you hear the excerpt.
	Name the instrument playing the broken chords during the introduction to this excerpt.
0 8 . 1	[1 mark]
0 8 . 2	The melody of this excerpt is given below.
	The first phrase has been marked.
	Add in three more phrase marks. [3 marks]
	ore Scottish Dances III by Sir Malcolm Arnold cannot be reproduced here due to y copyright restrictions
0 8 . 3	Which one of the following best matches the tempo of this excerpt?
	Circle your answer. [1 mark]
	Allegretto Allegro Largo Vivace



0 8.4	What happens to the dynamics in bar 9? [1 mark]	outside the
0 8.5	Identify two features of harmony and / or use of instrumentation used in this excerpt typical of British music since 1910. [2 marks]	
	1	
	2	8

Turn over for Section B



Section B: Contextual Understanding

	Answer question 09.
	Answer one question from questions 10–12.
0 9	Area of study 1: Western Classical Tradition 1650–1910
	Haydn: Symphony No. 101 in D major, Clock, movt. 2.
0 9.1	Identify two ways in which the woodwind instruments are used in the section up to the first change of key. [2 marks]
	1
	2
0 9.2	About two-thirds of the way through this movement, there is a one-bar silence.
	Identify two reasons why the use of the key of E flat major after this empty bar can be regarded as unexpected. [2 marks]
	1
	2
0 9.3	Identify two different ways in which the 'ticking' motif (rising and falling thirds) is orchestrated.
	[2 marks]
	1
	2



0 9.4	Explain how Haydn has used timbre , dynamics , rhythm and / or form in this second movement.	Do not write outside the box
	[8 marks]	
	Extra space	
		14



	Answer one question from Questions 10–12.
1 0	Area of study 2: Popular Music
	The Beatles: Lucy in the Sky with Diamonds, With a Little Help from my Friends, Within You, Without You.
1 0 . 1	Identify two rhythmic features of the instrumental section in <i>Within You, Without You.</i> [2 marks]
	1
	2
1 0 . 2	Identify two recording techniques used in <i>Within You, Without You</i> .
	[2 marks]
	1
	2
1 0.3	In With a Little Help from my Friends, identify two features of the bridge section, beginning "Do you need anybody?", which contrast with the musical ideas of the verse and chorus.
	[2 marks]
	1
	2



1 0 . 4	Explain how The Beatles used rhythm , metre , melody and / or timbre in <i>Lucy in the Sky with Diamonds</i> .	Do not write outside the box
	[8 marks]	
	Extra space	
		14



1 1	Area of study 3: Traditional Music	
	Santana: Smooth, Migra, Love of my Life.	[2 marks]
11.1	Identify two melodic features of <i>Love of My Life</i> .	[2 marks]
	1	
	2	
1 1.2	Identify two features of Latin-American music used in <i>Migra</i> .	[2 marks]
	1	
	2	
1 1.3	Identify two guitar effects used by Santana in <i>Migra</i> .	
	1	
	2	



1.4	Explain how Santana used rhythm , melody, timbre and / or structure in <i>Smooth</i> . [8 marks]	Do r outs
	Extra space	
		-




1 2	Area of study 4: Western Classical Tradition since 1910	
	Copland: Saturday Night Waltz, Hoedown from Rodeo.	
1 2.1	Identify the two different key signatures used by the strings in <i>Saturday Night Waltz</i> . [2 mark]	
	2	
1 2.2	The second main melody in <i>Hoedown</i> is played first by the trumpets. Identify two ways in which it is accompanied. [2 mark]	(s]
	1	
	2	_
1 2 . 3	Part way through <i>Hoedown</i> , there is a short silence for the whole orchestra. Identify two ways in which the music that follows this gives the effect of the dancers tiring and coming to rest. [2 mark]	
	2	_




1 2.4	Explain how Copland used articulation , rhythm , metre and / or timbre in <i>Saturday Night Waltz</i> .	Do not write outside the box
	[8 marks]	
	Extra space	
		14
		'-
	END OF QUESTIONS	













outside the There are no questions printed on this page DO NOT WRITE ON THIS PAGE ANSWER IN THE SPACES PROVIDED

Copyright information

For confidentiality purposes, from the November 2015 examination series, acknowledgements of third party copyright material will be published in a separate booklet rather than including them on the examination paper or support materials. This booklet is published after each examination series and is available for free download from www.aqa.org.uk after the live examination series.

Permission to reproduce all copyright material has been applied for. In some cases, efforts to contact copyright-holders may have been unsuccessful and AQA will be happy to rectify any omissions of acknowledgements. If you have any queries please contact the Copyright Team, AQA, Stag Hill House, Guildford, GU2 7XJ.

Copyright © 2019 AQA and its licensors. All rights reserved.





IB/M/Jun19/8271/W

Do not write

box