

Surname	
Other Names	
Centre Number	
Candidate Number	
Candidate Signature	
I declare this is my own work.	

# GCSE PHYSICAL EDUCATION

Paper 1 The human body and movement in physical activity and sport

8582/1

Wednesday 13 May 2020 Afternoon

Time allowed: 1 hour 15 minutes

At the top of the page, write your surname and other names, your centre number, your candidate number and add your signature.



### For this paper you may use:

a calculator.

#### **INSTRUCTIONS**

- Use black ink or black ball-point pen.
   Pencil should only be used for drawing.
- Answer ALL questions.
- You must answer questions in the spaces provided. Do not write on blank pages.
- If you need extra space for your answer(s), use the lined pages at the end of this book. Write the question number against your answer(s).
- Do all rough work in this book. Cross through any work you do not want to be marked.



#### INFORMATION

- The marks for questions are shown in brackets.
- The maximum mark for this paper is 78.
- Questions should be answered in continuous prose. You will be assessed on your ability to:
  - use good English
  - organise information clearly
  - use specialist vocabulary where appropriate.

DO NOT TURN OVER UNTIL TOLD TO DO SO



**Answer ALL questions.** 

Only ONE answer per question is allowed.

For each question completely fill in the circle alongside the appropriate answer.

CORRECT METHOD



WRONG METHODS

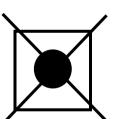




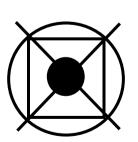




If you want to change your answer you must cross out your original answer as shown.



If you wish to return to an answer previously crossed out, ring the answer you now wish to select as shown.





Which ONE of these bones is found at the elbow joint? [1 mark]

A Femur

B Fibula

C Scapula

O D Ulna

[Turn over]



Which ONE of these statements describes 'adduction' at a ball and socket joint? [1 mark]



0	B The movement of a limb in a
	complete circle at a joint

C	The movement of a limb
	towards the midline of the body

$\bigcirc$	D	The movement of a limb which
		increases the angle of a joint



Which ONE of these is the role of a ligament? [1 mark]

- A To attach bone to bone
- O B To attach muscle to bone
- C To act as a shock absorber between bones
- O D To release synovial fluid

[Turn over]



Which ONE of these lung volumes is 'the maximum amount of air that can be taken into the lungs above that taken in during a normal breath'?

[1 mark]

0	A	Expiratory	reserve	volume

- B Inspiratory reserve volume
- C Residual volume
- O D Tidal volume



For which ONE of these events would a performer be MOST likely to use high altitude training? [1 mark]

	A	200m
--	---	------


0	В	Pole	vault

O C 5000m	$\bigcirc$	) C	5000m
-----------	------------	-----	-------

0	D	Shot	put
---	---	------	-----

[Turn over]






Helen is a gymnast.

FIGURE 1 shows Helen performing a front somersault.

#### FIGURE 1





0 6 . 1	0	6		1
---------	---	---	--	---

Identify the plane and axis of movement used when Helen performs a front somersault. [2 marks]

<b>Plane</b>	
Axis	



0 6.2 Define flexibility. Evaluate the mportance of flexibility for Helen as sho performs in gymnastics. [4 marks]	ıе
Definition	
Evaluation	



0	6		3
		_	

Helen uses different types of strength when she performs in gymnastics.

Define static strength. Explain how Helen can use static strength in her gymnastic performance. [3 marks]

Definition			
Evolopation			
Explanation	<u> </u>		
-			



06.4	
How would Helen use weight training develop her static strength? [2 mar	



# **BLANK PAGE**



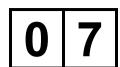
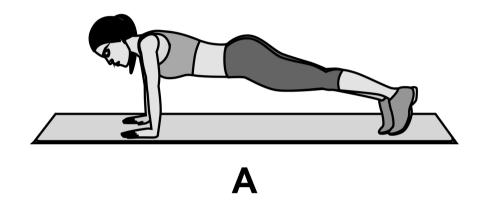
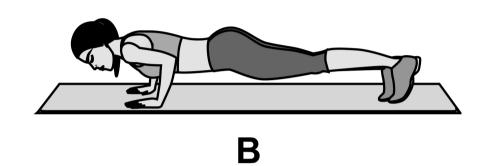


FIGURE 2 shows an individual performing a push-up.

#### FIGURE 2





07.1

Using FIGURE 2, identify what type of muscle contraction is taking place in the arms during the downward phase (A to B) of the push-up. [1 mark]

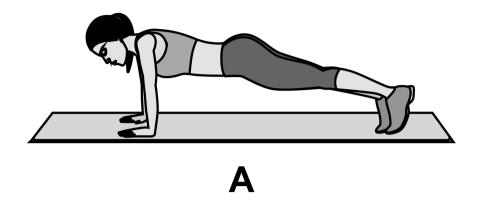


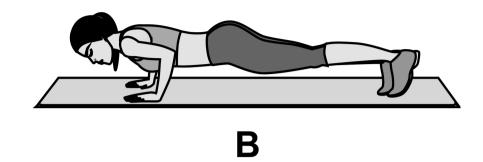
07.2

Using FIGURE 2, identify the main agonist in the arm during the downward phase (A to B) of the push-up. [1 mark]



#### REPEAT OF FIGURE 2





07.3

Using FIGURE 2, identify the lever system working at the elbow during the upward phase (B to A) of the push-up. [1 mark]



07.4

Draw a fully labelled diagram in the space below to show the type of lever identified in your answer to Question 07.3. [2 marks]

[Turn over]



	0
U	0

Ibrahim participates in a range of athletics events which use different energy systems and muscle groups.

0   0   .   1
---------------

Define anaerobic exercise. Use an example from athletics in your answer. [2 marks]

Definition			
Example			



0	8	-	2

Define aerobic exercise. Use an example from athletics in your answer. [2 marks]

Definition			
Example			

08.3

Identify the TWO waste products released from the body when Ibrahim is working aerobically. [2 marks]

1			
2			



08.4

r syste	m wo	rk toge	ether to	bring
	r syste	r system wo	r system work toge	now Ibrahim's skeletal and r system work together to overhent. [3 marks]



# **BLANK PAGE**



0	9

Matthew is a Year 7 student who is a very good all-round sportsman. He has recently undertaken a series of fitness tests to measure his fitness levels. The multi stage fitness test was used to measure Matthew's cardiovascular endurance.

0	9	•	1
---	---	---	---

[4 marks]			

Describe the multi stage fitness test.





0	9		2
---	---	--	---

Discuss whether fitness testing is an appropriate way of assessing Matthew's sporting ability. [5 marks]			

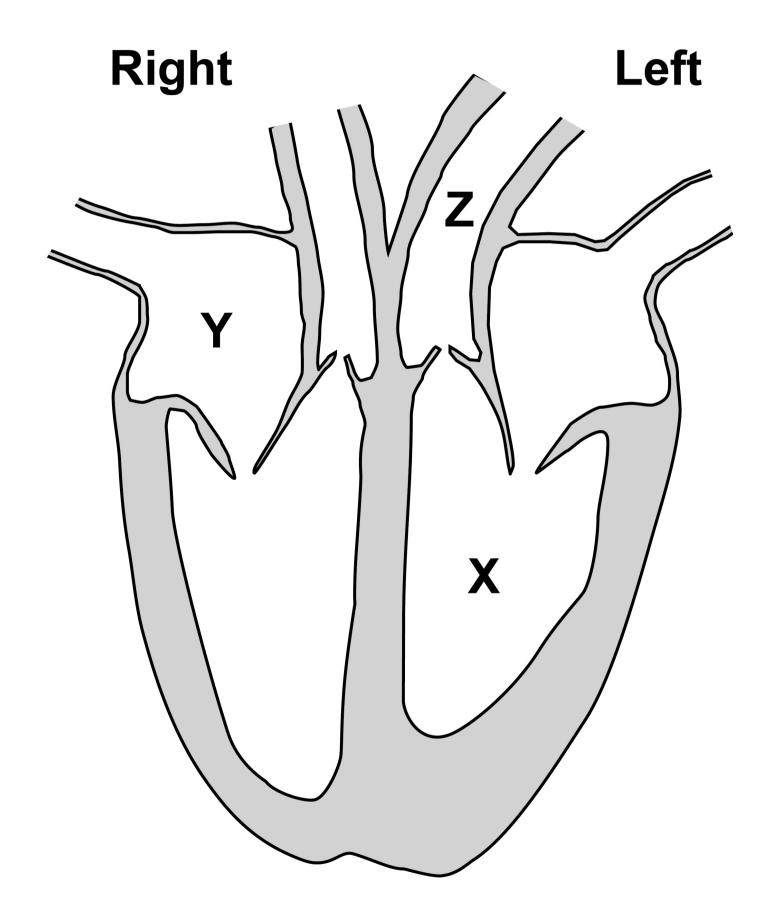


# [Turn over]



FIGURE 3 shows the structure of the heart.

# FIGURE 3





10.1
Identify the chambers of the heart labelle X and Y in FIGURE 3. [2 marks]
X
Υ
1 0 . 2 What is the role of Z in FIGURE 3? [1 mark]



	1	0	•	3
--	---	---	---	---

Complete the formula for cardiac output. [1 mark]

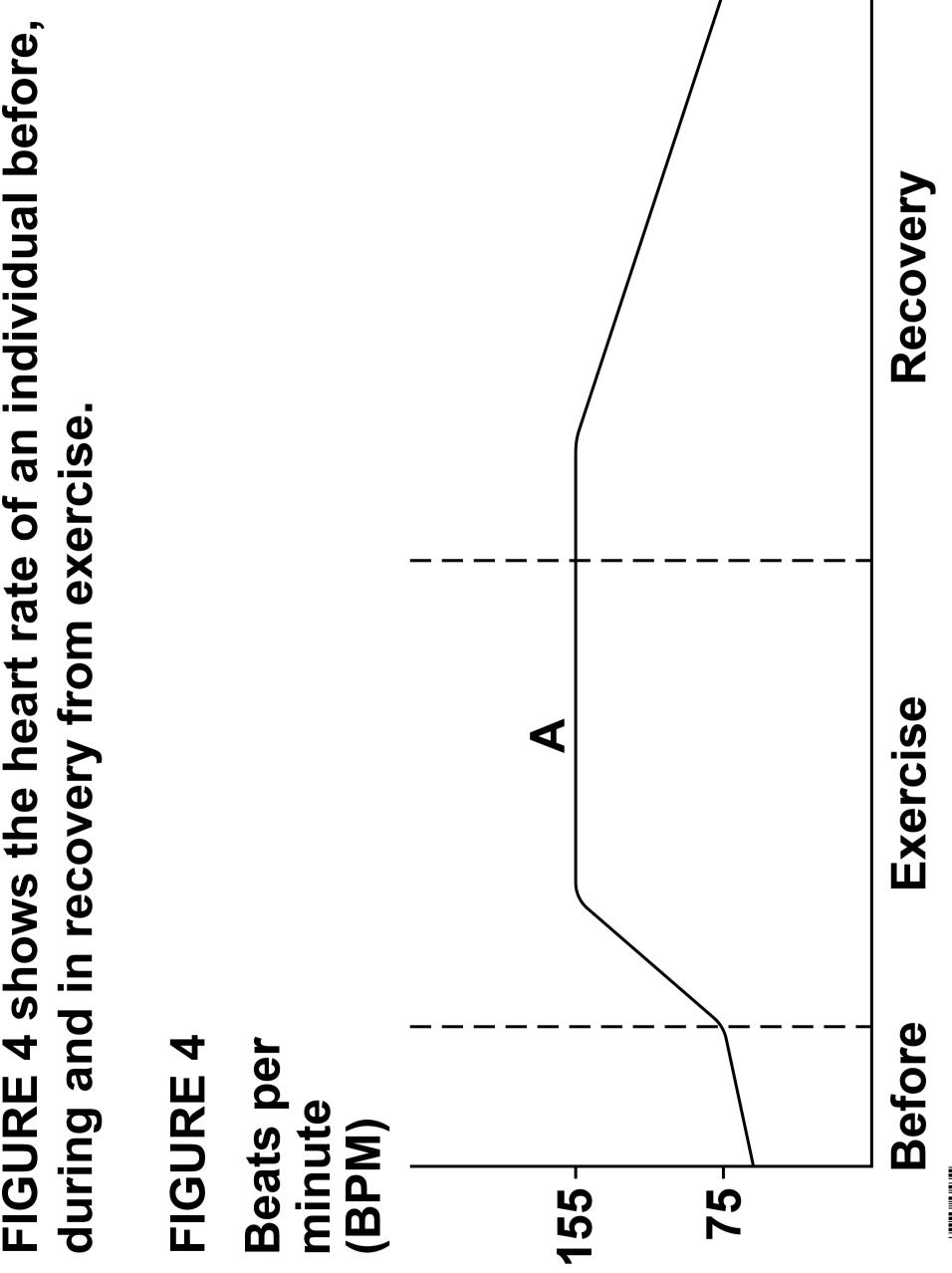
Cardiac output (Q)	



# **BLANK PAGE**



FIGURE 4 shows the heart rate of an individual before,





Explain what is happening to the heart rate before exercise in FIGURE 4. [3 marks]
[Turn over]

1 0 1



the intensity of exercise at noint A in FIGURE 4. on	[1 mark]		
10.5 What is the	32?		



Explain how vasodilation helps to direct blood flow when we exercise. [2 marks]

10.6



11.1

Complete FIGURE 5, on the opposite page, to show the pathway of air.

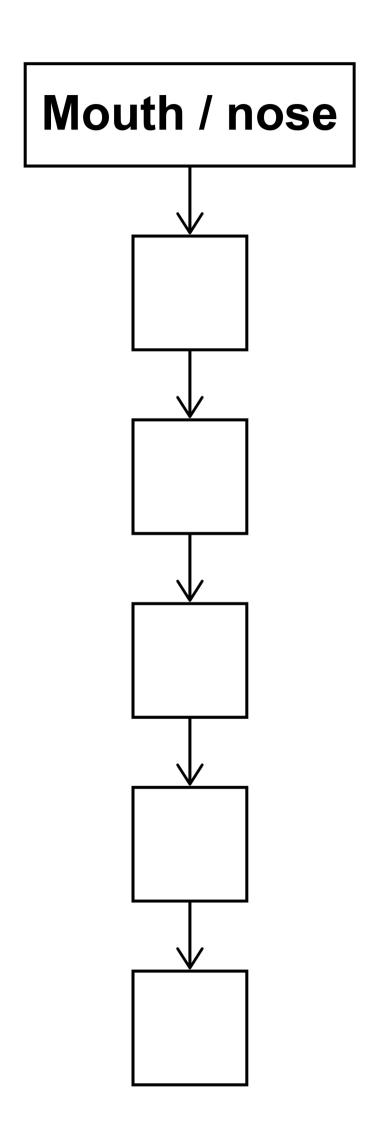
Write the numbers from the following list in the boxes shown in FIGURE 5 to show the correct order of the pathway of air.

The first position in FIGURE 5 has been completed for you. Use each number only once. [5 marks]

- 1. Alveoli
- 2. Bronchi
- 3. Trachea
- 4. Lungs
- 5. Bronchioles



## FIGURE 5





### **BLANK PAGE**



1 1	. 2
-----	-----

During exercise the lungs expand more to allow a greater volume of air to be breathed in.

Name the TWO muscles that help the diaphragm and intercostal muscles in this process. [2 marks]

1			
2			
-			

[Turn over]

7



12.1
Define speed. [1 mark]
12.2
Explain how a 1500m runner could use speed to their advantage in a 1500m race. [3 marks]



1 2 . 3
Give an example of a sporting action for each of the following components of fitness. [3 marks]
Agility
Flexibility
Reaction time
Agility
Flexibility
Reaction time



12.4

training AND interval training to a games player. [6 marks]					es	



[Turn over]		13

4 3

1 3

Nell is a 16-year-old who represents her county at both football and netball. She is undertaking an intensive training programme so that she can perform to her maximum potential.

could use to prevent injury and recover from vigorous exercise to optimise her performance. [9 marks]				



_







## **END OF QUESTIONS**



Additional page, if required. Write the question numbers in the left-hand margin.



Additional page, if required.  Write the question numbers in the left-hand margin.		



Additional page, if required.  Write the question numbers in the left-hand margin.		



#### **BLANK PAGE**

For Examiner's Use		
Question	Mark	
1		
2		
3		
4		
5		
6		
7		
8		
9		
10		
11		
12		
13		
TOTAL		

#### **Copyright information**

For confidentiality purposes, all acknowledgements of third-party copyright material are published in a separate booklet. This booklet is published after each live examination series and is available for free download from www.aqa.org.uk.

Permission to reproduce all copyright material has been applied for. In some cases, efforts to contact copyright-holders may have been unsuccessful and AQA will be happy to rectify any omissions of acknowledgements. If you have any queries please contact the Copyright Team.

Copyright © 2020 AQA and its licensors. All rights reserved.

#### IB/M/CD/Jun20/8582/1/E2



