## GCSE POLISH

F

Foundation Tier Paper 2 Speaking

### Specimen 2019

Candidate's material – Role-play

To be conducted by the teacher-examiner

Time allowed: 7-9 minutes (+12 minutes' supervised preparation time)

#### Instructions

- During the preparation time you are required to prepare the Role-play card and Photo card stimulus cards given to you.
- You may make notes during the preparation time. You must not write on this card.
- Hand your notes and both stimulus cards to the teacher-examiner before the General Conversation. You must ask the teacher-examiner at least one question in the General Conversation.

- The test will last a maximum of 9 minutes and will consist of a Role-play (approximately 2 minutes) and a Photo card (approximately 2 minutes), followed by a General Conversation (between 3 and 5 minutes) based on your nominated Theme and the Theme which has not been covered in the Photo card.
- You must **not** use a dictionary at any time during the test. This includes the preparation time.

#### **ROLE-PLAY 1 (FOUNDATION TIER)**

#### CANDIDATE'S ROLE

#### Part 1

#### Instructions to candidates

Your teacher will play the part of the secretary of a youth club in Kraków and will speak first.

You should address the secretary as Pan/Pani.

When you see this -! - you will have to respond to something you have not prepared.

When you see this - **?** - you will have to ask a question.

Zapisujesz się do klubu młodzieżowego w Krakowie. Rozmawiasz z sekretarzem/sekretarką klubu.

- Wiek.
- !
- Zainteresowania podaj dwa
- Spotkania jak często.
- ? Sport.

## GCSE POLISH

F

Foundation Tier Paper 2 Speaking

### Specimen 2019

Candidate's material – Role-play

To be conducted by the teacher-examiner

Time allowed: 7-9 minutes (+12 minutes' supervised preparation time)

#### Instructions

- During the preparation time you are required to prepare the Role-play card and Photo card stimulus cards given to you.
- You may make notes during the preparation time. You must not write on this card.
- Hand your notes and both stimulus cards to the teacher-examiner before the General Conversation. You must ask the teacher-examiner at least one question in the General Conversation.

- The test will last a maximum of 9 minutes and will consist of a Role-play (approximately 2 minutes) and a Photo card (approximately 2 minutes), followed by a General Conversation (between 3 and 5 minutes) based on your nominated Theme and the Theme which has not been covered in the Photo card.
- You must **not** use a dictionary at any time during the test. This includes the preparation time.

#### **ROLE-PLAY 2 (FOUNDATION TIER)**

#### CANDIDATE'S ROLE

#### Instructions to candidates

Your teacher will play the part of your Polish friend and will speak first.

You should address your friend as ty.

When you see this - **!** - you will have to respond to something you have not prepared.

When you see this - **?** - you will have to ask a question.

Rozmawiasz o swoim domu z kolegą/koleżanką z Polski.

- Dom jaki (podaj jeden szczegół).
- !
- Dom opinia i dlaczego.
- Wieczorami **jedno** zajęcie.
- ? Dzielnica kolegi/koleżanki.

## GCSE POLISH

F

Foundation Tier Paper 2 Speaking

### Specimen 2019

Candidate's material – Role-play

To be conducted by the teacher-examiner

Time allowed: 7-9 minutes (+12 minutes' supervised preparation time)

#### Instructions

- During the preparation time you are required to prepare the Role-play card and Photo card stimulus cards given to you.
- You may make notes during the preparation time. You must not write on this card.
- Hand your notes and both stimulus cards to the teacher-examiner before the General Conversation. You must ask the teacher-examiner at least one question in the General Conversation.

- The test will last a maximum of 9 minutes and will consist of a Role-play (approximately 2 minutes) and a Photo card (approximately 2 minutes), followed by a General Conversation (between 3 and 5 minutes) based on your nominated Theme and the Theme which has not been covered in the Photo card.
- You must **not** use a dictionary at any time during the test. This includes the preparation time.

#### **ROLE-PLAY 3 (FOUNDATION TIER)**

#### CANDIDATE'S ROLE

#### Instructions to candidates

Your teacher will play the part of your Polish friend and will speak first.

You should address your friend as ty.

When you see this - **!** - you will have to respond to something you have not prepared.

When you see this - **?** - you will have to ask a question.

Rozmawiasz o swojej szkole z kolegą/koleżanką z Polski.

- Szkoła jaka (podaj jeden szczegół.)
- Która klasa.
- Ulubiony przedmiot i dlaczego.
- **?** Zadanie domowe.
- !

## GCSE POLISH

F

Foundation Tier Paper 2 Speaking

### Specimen 2019

Candidate's material – Role-play

To be conducted by the teacher-examiner

Time allowed: 7-9 minutes (+12 minutes' supervised preparation time)

#### Instructions

- During the preparation time you are required to prepare the Role-play card and Photo card stimulus cards given to you.
- You may make notes during the preparation time. You must not write on this card.
- Hand your notes and both stimulus cards to the teacher-examiner before the General Conversation. You must ask the teacher-examiner at least one question in the General Conversation.

- The test will last a maximum of 9 minutes and will consist of a Role-play (approximately 2 minutes) and a Photo card (approximately 2 minutes), followed by a General Conversation (between 3 and 5 minutes) based on your nominated Theme and the Theme which has not been covered in the Photo card.
- You must **not** use a dictionary at any time during the test. This includes the preparation time.

#### **ROLE-PLAY 4 (FOUNDATION TIER)**

#### CANDIDATE'S ROLE

#### Instructions to candidates

Your teacher will play the part of the waiter/waitress in a Polish café and will speak first.

You should address the waiter/waitress as Pan/Pani.

When you see this - **!** - you will have to respond to something you have not prepared.

When you see this - **?** - you will have to ask a question.

Jesteś w polskiej kawiarni z kolegą/koleżanką. Rozmawiasz z kelnerem/kelnerką.

- Stolik gdzie.
- Kanapki **dwa** rodzaje.
- Napój.
- !
- ? Cena.

## GCSE POLISH

F

Foundation Tier Paper 2 Speaking

### Specimen 2019

Candidate's material – Role-play

To be conducted by the teacher-examiner

Time allowed: 7-9 minutes (+12 minutes' supervised preparation time)

#### Instructions

- During the preparation time you are required to prepare the Role-play card and Photo card stimulus cards given to you.
- You may make notes during the preparation time. You must not write on this card.
- Hand your notes and both stimulus cards to the teacher-examiner before the General Conversation. You must ask the teacher-examiner at least one question in the General Conversation.

- The test will last a maximum of 9 minutes and will consist of a Role-play (approximately 2 minutes) and a Photo card (approximately 2 minutes), followed by a General Conversation (between 3 and 5 minutes) based on your nominated Theme and the Theme which has not been covered in the Photo card.
- You must **not** use a dictionary at any time during the test. This includes the preparation time.

#### **ROLE-PLAY 5 (FOUNDATION TIER)**

#### CANDIDATE'S ROLE

#### Instructions to candidates

Your teacher will play the part of the manager in a youth hostel in Zakopane and will speak first.

You should address the manager as Pan/Pani.

When you see this -! - you will have to respond to something you have not prepared.

When you see this - **?** - you will have to ask a question.

Zamawiasz nocleg w schronisku młodzieżowym w Zakopanem dla siebie i dla grupy kolegów/koleżanek. Rozmawiasz z kierownikiem/kierowniczką schroniska.

- Ile pokoi.
- Skąd jesteście i wasz wiek.
- !
- ? Śniadanie.
- Okolica opinia.

## GCSE POLISH

F

Foundation Tier Paper 2 Speaking

### Specimen 2019

Candidate's material – Role-play

To be conducted by the teacher-examiner

Time allowed: 7-9 minutes (+12 minutes' supervised preparation time)

#### Instructions

- During the preparation time you are required to prepare the Role-play card and Photo card stimulus cards given to you.
- You may make notes during the preparation time. You must not write on this card.
- Hand your notes and both stimulus cards to the teacher-examiner before the General Conversation. You must ask the teacher-examiner at least one question in the General Conversation.

- The test will last a maximum of 9 minutes and will consist of a Role-play (approximately 2 minutes) and a Photo card (approximately 2 minutes), followed by a General Conversation (between 3 and 5 minutes) based on your nominated Theme and the Theme which has not been covered in the Photo card.
- You must **not** use a dictionary at any time during the test. This includes the preparation time.



#### **ROLE-PLAY 6 (FOUNDATION TIER)**

#### CANDIDATE'S ROLE

#### Instructions to candidates

Your teacher will play the part of your Polish friend and will speak first.

You should address your friend as ty.

When you see this - **!** - you will have to respond to something you have not prepared.

When you see this - **?** - you will have to ask a question.

Rozmawiasz z kolegą/koleżanką z Polski o swojej sobotniej pracy w sklepie.

- Sklep jaki.
- Godziny pracy od ... do ...
- !
- Praca za granicą opinia.
- ? Praca zarobkowa kolegi/koleżanki.

## GCSE POLISH

Higher Tier Paper 2 Speaking

### Specimen 2019

Candidate's material – Role-play

To be conducted by the teacher-examiner

Time allowed: 10-12 minutes (+12 minutes' supervised preparation time)

#### Instructions

- During the preparation time you are required to prepare the Role-play card and Photo card stimulus cards given to you.
- You may make notes during the preparation time. You must not write on this card.
- Hand your notes and both stimulus cards to the teacher-examiner before the General Conversation. You must ask the teacher-examiner at least one question in the General Conversation.

- The test will last a maximum of 12 minutes and will consist of a Role-play (approximately 2 minutes) and a Photo card (approximately 3 minutes), followed by a General Conversation (between 5 and 7 minutes) based on your nominated Theme and the Theme which has not been covered in the Photo card.
- You must **not** use a dictionary at any time during the test. This includes the preparation time.

#### ROLE-PLAY 7 (HIGHER TIER)

#### CANDIDATE'S ROLE

#### Instructions to candidates

Your teacher will play the part of the assistant in a mobile phone shop in Poland and will speak first.

You should address the assistant as Pan/Pani.

When you see this -! - you will have to respond to something you have not prepared.

When you see this - **?** - you will have to ask a question.

Kupujesz nowy telefon komórkowy. Rozmawiasz z ekspedientem/ekspedientką w sklepie.

- Komórka jaki **typ** i jej **cena**.
- Do czego potrzebna podaj dwa szczegóły.
- Ostatni model komórki jaki i opinia.
- !
- ? Rada ekspedienta/ekspedientki.

## GCSE POLISH

Higher Tier Paper 2 Speaking

### Specimen 2019

Candidate's material – Role-play

To be conducted by the teacher-examiner

Time allowed: 10-12 minutes (+12 minutes' supervised preparation time)

#### Instructions

- During the preparation time you are required to prepare the Role-play card and Photo card stimulus cards given to you.
- You may make notes during the preparation time. You must not write on this card.
- Hand your notes and both stimulus cards to the teacher-examiner before the General Conversation. You must ask the teacher-examiner at least one question in the General Conversation.

- The test will last a maximum of 12 minutes and will consist of a Role-play (approximately 2 minutes) and a Photo card (approximately 3 minutes), followed by a General Conversation (between 5 and 7 minutes) based on your nominated Theme and the Theme which has not been covered in the Photo card.
- You must **not** use a dictionary at any time during the test. This includes the preparation time.

#### **ROLE-PLAY 8 (HIGHER TIER)**

#### CANDIDATE'S ROLE

#### Instructions to candidates

Your teacher will play the part of your Polish friend and will speak first.

You should address your friend as ty.

When you see this -! - you will have to respond to something you have not prepared.

When you see this - **?** - you will have to ask a question.

Dyskutujesz o zdrowym trybie życia z kolegą/koleżanką z Polski.

- Wczorajszy obiad jedzenie i picie.
- Zmiany podaj dwa szczegóły.
- ? Sport.
- Fast food opinia i dlaczego.
- !

## GCSE POLISH

Higher Tier Paper 2 Speaking

### Specimen 2019

Candidate's material – Role-play

To be conducted by the teacher-examiner

Time allowed: 10-12 minutes (+12 minutes' supervised preparation time)

#### Instructions

- During the preparation time you are required to prepare the Role-play card and Photo card stimulus cards given to you.
- You may make notes during the preparation time. You must not write on this card.
- Hand your notes and both stimulus cards to the teacher-examiner before the General Conversation. You must ask the teacher-examiner at least one question in the General Conversation.

- The test will last a maximum of 12 minutes and will consist of a Role-play (approximately 2 minutes) and a Photo card (approximately 3 minutes), followed by a General Conversation (between 5 and 7 minutes) based on your nominated Theme and the Theme which has not been covered in the Photo card.
- You must **not** use a dictionary at any time during the test. This includes the preparation time.

#### **ROLE-PLAY 9 (HIGHER TIER)**

#### CANDIDATE'S ROLE

#### Instructions to candidates

Your teacher will play the part of your Polish friend and will speak first.

You should address your friend as ty.

When you see this -! – you will have to respond to something you have not prepared.

When you see this - **?** - you will have to ask a question.

Rozmawiasz z kolegą/koleżanką z Polski o dalszej nauce po zdaniu egzaminów GCSE.

- Nauka przedmioty i gdzie.
- !
- ? Studia kolegi/koleżanki.
- Egzaminy opinia i dlaczego.
- W wieku 18 lat podaj dwie możliwości.

## GCSE POLISH

Higher Tier Paper 2 Speaking

### Specimen 2019

Candidate's material – Role-play

To be conducted by the teacher-examiner

Time allowed: 10-12 minutes (+12 minutes' supervised preparation time)

#### Instructions

- During the preparation time you are required to prepare the Role-play card and Photo card stimulus cards given to you.
- You may make notes during the preparation time. You must not write on this card.
- Hand your notes and both stimulus cards to the teacher-examiner before the General Conversation. You must ask the teacher-examiner at least one question in the General Conversation.

#### Information

Role-play Card 10

- The test will last a maximum of 12 minutes and will consist of a Role-play (approximately 2 minutes) and a Photo card (approximately 3 minutes), followed by a General Conversation (between 5 and 7 minutes) based on your nominated Theme and the Theme which has not been covered in the Photo card.
- You must **not** use a dictionary at any time during the test. This includes the preparation time.

#### **ROLE-PLAY 10 (HIGHER TIER)**

#### CANDIDATE'S ROLE

#### Instructions to candidates

Your teacher will play the part of the receptionist at a sports centre in Poznań and will speak first.

You should address the receptionist as Pan/Pani.

When you see this -! - you will have to respond to something you have not prepared.

When you see this -? – you will have to ask a question.

Organizujesz zajęcia dla siebie i dla grupy kolegów/koleżanek. Rozmawiasz z recepcjonistą/recepcjonistką w centrum sportowym w Poznaniu.

- Zamówienie rodzaj sportu i na kiedy.
- !
- Uprawianie sportu podaj dwie pozytywne opinie.
- Po zajęciach sportowych dwie czynności.
- ? Zapłata kiedy.

## GCSE POLISH

Higher Tier Paper 2 Speaking

### Specimen 2019

Candidate's material – Role-play

To be conducted by the teacher-examiner

Time allowed: 10-12 minutes (+12 minutes' supervised preparation time)

#### Instructions

- During the preparation time you are required to prepare the Role-play card and Photo card stimulus cards given to you.
- You may make notes during the preparation time. You must not write on this card.
- Hand your notes and both stimulus cards to the teacher-examiner before the General Conversation. You must ask the teacher-examiner at least one question in the General Conversation.

- The test will last a maximum of 12 minutes and will consist of a Role-play (approximately 2 minutes) and a Photo card (approximately 3 minutes), followed by a General Conversation (between 5 and 7 minutes) based on your nominated Theme and the Theme which has not been covered in the Photo card.
- You must **not** use a dictionary at any time during the test. This includes the preparation time.

#### ROLE-PLAY 11 (HIGHER TIER)

#### CANDIDATE'S ROLE

#### Instructions to candidates

Your teacher will play the part of the clerk in a tourist office in Poland and will speak first.

You should address the clerk as Pan/Pani.

When you see this -! - you will have to respond to something you have not prepared.

When you see this - **?** - you will have to ask a question.

Rozmawiasz o swoich planach na wakacje z pracownikiem/pracowniczką w biurze turystycznym w Polsce.

- Wycieczka dokąd i na jak długo.
- !
- Przejazd transport i dlaczego.
- ? Nocleg.
- Zajęcia podaj dwa przykłady.

## GCSE POLISH

Higher Tier Paper 2 Speaking

### Specimen 2019

Candidate's material – Role-play

To be conducted by the teacher-examiner

Time allowed: 10-12 minutes (+12 minutes' supervised preparation time)

#### Instructions

- During the preparation time you are required to prepare the Role-play card and Photo card stimulus cards given to you.
- You may make notes during the preparation time. You must not write on this card.
- Hand your notes and both stimulus cards to the teacher-examiner before the General Conversation. You must ask the teacher-examiner at least one question in the General Conversation.

- The test will last a maximum of 12 minutes and will consist of a Role-play (approximately 2 minutes) and a Photo card (approximately 3 minutes), followed by a General Conversation (between 5 and 7 minutes) based on your nominated Theme and the Theme which has not been covered in the Photo card.
- You must **not** use a dictionary at any time during the test. This includes the preparation time.

#### ROLE-PLAY 12 (HIGHER TIER)

#### CANDIDATE'S ROLE

#### Instructions to candidates

Your teacher will play the part of your Polish friend and will speak first.

You should address your friend as ty.

When you see this - **!** - you will have to respond to something you have not prepared.

When you see this - **?** - you will have to ask a question.

Rozmawiasz o swojej przyszłej pracy z kolegą/koleżanką z Polski.

- Przyszła praca jaka i dlaczego.
- !
- Opinia jedna zaleta i jedna wada pracy.
- Pieniądze opinia i dlaczego.
- ? Plany kolegi/koleżanki.

# AQA

## GCSE POLISH

Foundation Tier Paper 2 Speaking

### Specimen 2019

Candidate's material – Photo card

To be conducted by the teacher-examiner

Time allowed: 7-9 minutes (+12 minutes' supervised preparation time)

#### Instructions

- During the preparation time you are required to prepare the Role-play card and Photo card stimulus cards given to you.
- You may make notes during the preparation time. You must not write on this card.
- Hand your notes and both stimulus cards to the teacher-examiner before the General Conversation. You must ask the teacher-examiner at least one question in the General Conversation.

- The test will last a maximum of 9 minutes and will consist of a Role-play (approximately 2 minutes) and a Photo card (approximately 2 minutes), followed by a General Conversation (between 3 and 5 minutes) based on your nominated Theme and the Theme which has not been covered in the Photo card.
- You must **not** use a dictionary at any time during the test. This includes the preparation time.

#### FOUNDATION TIER

Part 2

#### Card A Candidate's Photo card

- Look at the photo during the preparation period.
- Make any notes you wish to on an Additional Answer Sheet.
- Your teacher will then ask you questions about the photo and about topics related to **me, my** family and friends.



Your teacher will ask you the following three questions and then **two more questions** which you have not prepared.

- Co widzisz na fotografii?
- Jak lubisz spędzać wolny czas z kolegami/koleżankami?
- Jakie masz plany na przyszły weekend?

## GCSE POLISH

F

Foundation Tier Paper 2 Speaking

### Specimen 2019

Candidate's material – Photo card

To be conducted by the teacher-examiner

Time allowed: 7-9 minutes (+12 minutes' supervised preparation time)

#### Instructions

- During the preparation time you are required to prepare the Role-play card and Photo card stimulus cards given to you.
- You may make notes during the preparation time. You must not write on this card.
- Hand your notes and both stimulus cards to the teacher-examiner before the General Conversation. You must ask the teacher-examiner at least one question in the General Conversation.

- The test will last a maximum of 9 minutes and will consist of a Role-play (approximately 2 minutes) and a Photo card (approximately 2 minutes), followed by a General Conversation (between 3 and 5 minutes) based on your nominated Theme and the Theme which has not been covered in the Photo card.
- You must **not** use a dictionary at any time during the test. This includes the preparation time.



#### FOUNDATION TIER

#### Card B Candidate's Photo card

- Look at the photo during the preparation period.
- Make any notes you wish to on an Additional Answer Sheet.
- Your teacher will then ask you questions about the photo and about topics related to **customs and festivals**.



Your teacher will ask you the following three questions and then **two more questions** which you have not prepared.

- Co widzisz na fotografii?
- Opisz prezent, który kiedyś dostałeś/aś pod choinkę albo na urodziny.
- Jak zwykle spędzasz święta?

## GCSE POLISH

F

Foundation Tier Paper 2 Speaking

### Specimen 2019

Candidate's material – Photo card

To be conducted by the teacher-examiner

Time allowed: 7-9 minutes (+12 minutes' supervised preparation time)

#### Instructions

- During the preparation time you are required to prepare the Role-play card and Photo card stimulus cards given to you.
- You may make notes during the preparation time. You must not write on this card.
- Hand your notes and both stimulus cards to the teacher-examiner before the General Conversation. You must ask the teacher-examiner at least one question in the General Conversation.

#### Information

- The test will last a maximum of 9 minutes and will consist of a Role-play (approximately 2 minutes) and a Photo card (approximately 2 minutes), followed by a General Conversation (between 3 and 5 minutes) based on your nominated Theme and the Theme which has not been covered in the Photo card.
- You must **not** use a dictionary at any time during the test. This includes the preparation time.

Card C image © iStock.com/olaser



#### FOUNDATION TIER

#### Card C Candidate's Photo card

- Look at the photo during the preparation period.
- Make any notes you wish to on an Additional Answer Sheet.
- Your teacher will then ask you questions about the photo and about topics related to **global issues**.



Your teacher will ask you the following three questions and then **two more questions** which you have not prepared.

- Co widzisz na fotografii?
- Jakie są korzyści z jazdy na rowerze?
- Czy w przyszłości chciałbyś/abyś mieć samochód? ... Dlaczego (nie)?

# AQA

## GCSE POLISH

## F

Foundation Tier Paper 2 Speaking

### Specimen 2019

Candidate's material – Photo card

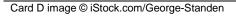
To be conducted by the teacher-examiner

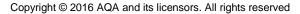
Time allowed: 7-9 minutes (+12 minutes' supervised preparation time)

#### Instructions

- During the preparation time you are required to prepare the Role-play card and Photo card stimulus cards given to you.
- You may make notes during the preparation time. You must not write on this card.
- Hand your notes and both stimulus cards to the teacher-examiner before the General Conversation. You must ask the teacher-examiner at least one question in the General Conversation.

- The test will last a maximum of 9 minutes and will consist of a Role-play (approximately 2 minutes) and a Photo card (approximately 2 minutes), followed by a General Conversation (between 3 and 5 minutes) based on your nominated Theme and the Theme which has not been covered in the Photo card.
- You must **not** use a dictionary at any time during the test. This includes the preparation time.





#### FOUNDATION TIER

#### Card D Candidate's Photo card

- Look at the photo during the preparation period.
- Make any notes you wish to on an Additional Answer Sheet.
- Your teacher will then ask you questions about the photo and about topics related to **home**, **town**, **neighbourhood and region**.



Your teacher will ask you the following three questions and then **two more questions** which you have not prepared.

- Co widzisz na fotografii?
- Jakie atrakcje Twoje miasto proponuje młodym ludziom?
- W jakim sklepie ostatnio byłeś/aś i co sobie kupiłeś/aś? ... Dlaczego?

## GCSE POLISH

F

Foundation Tier Paper 2 Speaking

### Specimen 2019

Candidate's material – Photo card

To be conducted by the teacher-examiner

Time allowed: 7-9 minutes (+12 minutes' supervised preparation time)

#### Instructions

- During the preparation time you are required to prepare the Role-play card and Photo card stimulus cards given to you.
- You may make notes during the preparation time. You must not write on this card.
- Hand your notes and both stimulus cards to the teacher-examiner before the General Conversation. You must ask the teacher-examiner at least one question in the General Conversation.

- The test will last a maximum of 9 minutes and will consist of a Role-play (approximately 2 minutes) and a Photo card (approximately 2 minutes), followed by a General Conversation (between 3 and 5 minutes) based on your nominated Theme and the Theme which has not been covered in the Photo card.
- You must **not** use a dictionary at any time during the test. This includes the preparation time.



#### **FOUNDATION TIER**

#### Card E Candidate's Photo card

- Look at the photo during the preparation period.
- Make any notes you wish to on an Additional Answer Sheet.
- Your teacher will then ask you questions about the photo and about topics related to education post-16.



Your teacher will ask you the following three questions and then **two more questions** which you have not prepared.

- Co widzisz na fotografii?
- Które szkolne przedmioty są dla Ciebie najciekawsze? ... Dlaczego?
- Gdzie będziesz kontynuować naukę, gdy skończysz 16 lat? ... Dlaczego?

## GCSE POLISH

F

Foundation Tier Paper 2 Speaking

### Specimen 2019

Candidate's material – Photo card

To be conducted by the teacher-examiner

Time allowed: 7-9 minutes (+12 minutes' supervised preparation time)

#### Instructions

- During the preparation time you are required to prepare the Role-play card and Photo card stimulus cards given to you.
- You may make notes during the preparation time. You must not write on this card.
- Hand your notes and both stimulus cards to the teacher-examiner before the General Conversation. You must ask the teacher-examiner at least one question in the General Conversation.

- The test will last a maximum of 9 minutes and will consist of a Role-play (approximately 2 minutes) and a Photo card (approximately 2 minutes), followed by a General Conversation (between 3 and 5 minutes) based on your nominated Theme and the Theme which has not been covered in the Photo card.
- You must **not** use a dictionary at any time during the test. This includes the preparation time.



#### **FOUNDATION TIER**

#### Card F Candidate's Photo card

- Look at the photo during the preparation period.
- Make any notes you wish to on an Additional Answer Sheet.
- Your teacher will then ask you questions about the photo and about topics related to **jobs**, **career choices and ambitions**.



Your teacher will ask you the following three questions and then **two more questions** which you have not prepared.

- Co widzisz na fotografii?
- Czy według Ciebie praca w szpitalu jest łatwa? ... Dlaczego (tak/nie)?
- Jaki zawód chciałbyś/abyś mieć w przyszłości? ... Dlaczego?

## GCSE POLISH

Higher Tier Paper 2 Speaking

### Specimen 2019

Candidate's material – Photo card

To be conducted by the teacher-examiner

Time allowed: 10-12 minutes (+12 minutes' supervised preparation time)

### Instructions

- During the preparation time you are required to prepare the Role-play card and Photo card stimulus cards given to you.
- You may make notes during the preparation time. You must not write on this card.
- Hand your notes and both stimulus cards to the teacher-examiner before the General Conversation. You must ask the teacher-examiner at least one question in the General Conversation.

- The test will last a maximum of 12 minutes and will consist of a Role-play (approximately 2 minutes) and a Photo card (approximately 3 minutes), followed by a General Conversation (between 5 and 7 minutes) based on your nominated Theme and the Theme which has not been covered in the Photo card.
- You must **not** use a dictionary at any time during the test. This includes the preparation time.

### Card G Candidate's Photo card

- Look at the photo during the preparation period.
- Make any notes you wish to on an Additional Answer Sheet.
- Your teacher will then ask you questions about the photo and about topics related to **me**, **my** family and friends.



- Co widzisz na fotografii?
- Jakie cechy charakteru powinien/powinna mieć, według Ciebie, dobry kolega/dobra koleżanka? ... Dlaczego?
- Opowiedz o jakimś niedawnym spotkaniu z kolegami/koleżankami.

## GCSE POLISH

Higher Tier Paper 2 Speaking

### Specimen 2019

Candidate's material – Photo card

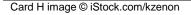
To be conducted by the teacher-examiner

Time allowed: 10-12 minutes (+12 minutes' supervised preparation time)

### Instructions

- During the preparation time you are required to prepare the Role-play card and Photo card stimulus cards given to you.
- You may make notes during the preparation time. You must not write on this card.
- Hand your notes and both stimulus cards to the teacher-examiner before the General Conversation. You must ask the teacher-examiner at least one question in the General Conversation.

- The test will last a maximum of 12 minutes and will consist of a Role-play (approximately 2 minutes) and a Photo card (approximately 3 minutes), followed by a General Conversation (between 5 and 7 minutes) based on your nominated Theme and the Theme which has not been covered in the Photo card.
- You must **not** use a dictionary at any time during the test. This includes the preparation time.





#### Card H Candidate's Photo card

- Look at the photo during the preparation period.
- Make any notes you wish to on an Additional Answer Sheet.
- Your teacher will then ask you questions about the photo and about topics related to **customs and festivals**.



- Co widzisz na fotografii?
- Z jakiej okazji ludzie zwykle otrzymują prezenty?
- Kiedy ostatnio zaprosiłeś/aś przyjaciół do swojego domu i co razem robiliście?

## GCSE POLISH

Higher Tier Paper 2 Speaking

### Specimen 2019

Candidate's material – Photo card

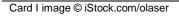
To be conducted by the teacher-examiner

Time allowed: 10-12 minutes (+12 minutes' supervised preparation time)

### Instructions

- During the preparation time you are required to prepare the Role-play card and Photo card stimulus cards given to you.
- You may make notes during the preparation time. You must not write on this card.
- Hand your notes and both stimulus cards to the teacher-examiner before the General Conversation. You must ask the teacher-examiner at least one question in the General Conversation.

- The test will last a maximum of 12 minutes and will consist of a Role-play (approximately 2 minutes) and a Photo card (approximately 3 minutes), followed by a General Conversation (between 5 and 7 minutes) based on your nominated Theme and the Theme which has not been covered in the Photo card.
- You must **not** use a dictionary at any time during the test. This includes the preparation time.



### Card I Candidate's Photo card

- Look at the photo during the preparation period.
- Make any notes you wish to on an Additional Answer Sheet.
- Your teacher will then ask you questions about the photo and about topics related to **global issues**.



- Co widzisz na fotografii?
- Dlaczego niektórzy lubią jeździć na rowerze?
- Jakim środkiem transportu ostatnio jechałeś/aś? Dokąd?

## GCSE POLISH

Higher Tier Paper 2 Speaking

### Specimen 2019

Candidate's material – Photo card

To be conducted by the teacher-examiner

Time allowed: 10-12 minutes (+12 minutes' supervised preparation time)

### Instructions

- During the preparation time you are required to prepare the Role-play card and Photo card stimulus cards given to you.
- You may make notes during the preparation time. You must not write on this card.
- Hand your notes and both stimulus cards to the teacher-examiner before the General Conversation. You must ask the teacher-examiner at least one question in the General Conversation.

- The test will last a maximum of 12 minutes and will consist of a Role-play (approximately 2 minutes) and a Photo card (approximately 3 minutes), followed by a General Conversation (between 5 and 7 minutes) based on your nominated Theme and the Theme which has not been covered in the Photo card.
- You must **not** use a dictionary at any time during the test. This includes the preparation time.



### Card J Candidate's Photo card

- Look at the photo during the preparation period.
- Make any notes you wish to on an Additional Answer Sheet.
- Your teacher will then ask you questions about the photo and about topics related to **home**, **town**, **neighbourhood and region**.



- Co widzisz na fotografii?
- Porównaj miasto z fotografii z miejscem, w którym obecnie mieszkasz.
- Gdzie chciałbyś/abyś mieszkać w przyszłości? ... Dlaczego?

## GCSE POLISH

Higher Tier Paper 2 Speaking

### Specimen 2019

Candidate's material – Photo card

To be conducted by the teacher-examiner

Time allowed: 10-12 minutes (+12 minutes' supervised preparation time)

### Instructions

- During the preparation time you are required to prepare the Role-play card and Photo card stimulus cards given to you.
- You may make notes during the preparation time. You must not write on this card.
- Hand your notes and both stimulus cards to the teacher-examiner before the General Conversation. You must ask the teacher-examiner at least one question in the General Conversation.

- The test will last a maximum of 12 minutes and will consist of a Role-play (approximately 2 minutes) and a Photo card (approximately 3 minutes), followed by a General Conversation (between 5 and 7 minutes) based on your nominated Theme and the Theme which has not been covered in the Photo card.
- You must **not** use a dictionary at any time during the test. This includes the preparation time.



### Card K Candidate's Photo card

- Look at the photo during the preparation period.
- Make any notes you wish to on an Additional Answer Sheet.
- Your teacher will then ask you questions about the photo and about topics related to education post-16.



- Co widzisz na fotografii?
- Co chciałbyś/abyś studiować w przyszłości? ... Dlaczego?
- Czy, według Ciebie, wyższe studia pomagają w znalezieniu pracy? ... Dlaczego (nie)?

## GCSE POLISH

Higher Tier Paper 2 Speaking

### Specimen 2019

Candidate's material – Photo card

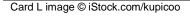
To be conducted by the teacher-examiner

Time allowed: 10-12 minutes (+12 minutes' supervised preparation time)

### Instructions

- During the preparation time you are required to prepare the Role-play card and Photo card stimulus cards given to you.
- You may make notes during the preparation time. You must not write on this card.
- Hand your notes and both stimulus cards to the teacher-examiner before the General Conversation. You must ask the teacher-examiner at least one question in the General Conversation.

- The test will last a maximum of 12 minutes and will consist of a Role-play (approximately 2 minutes) and a Photo card (approximately 3 minutes), followed by a General Conversation (between 5 and 7 minutes) based on your nominated Theme and the Theme which has not been covered in the Photo card.
- You must **not** use a dictionary at any time during the test. This includes the preparation time.





### Card L Candidate's Photo card

- Look at the photo during the preparation period.
- Make any notes you wish to on an Additional Answer Sheet.
- Your teacher will then ask you questions about the photo and about topics related to **jobs**, **career choices and ambitions**.



- Co widzisz na fotografii?
- Co sądzisz o pracy w szpitalu? ... Dlaczego?
- Jaki zawód, Twoim zdaniem, będziesz wykonywał/a w przyszłości? ... Dlaczego?