

www.PapaCambridge.com

9704 Art & Design AS/A Level

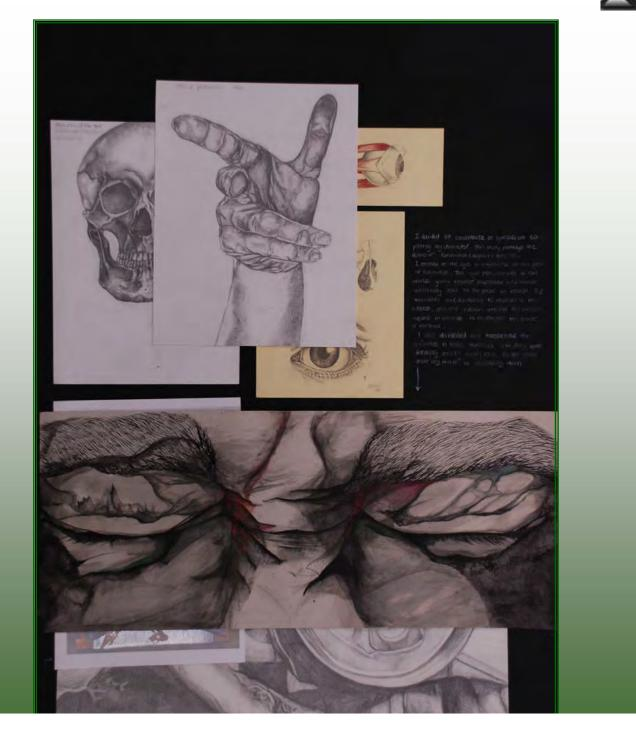
Paper 2: Coursework A

Standards and Exemplar Work June 2010


EXEMPLAR 93

Personal Qualities	 (i), (ii) Scope and vitality of personal ideas, subjects and themes. Degree of imagination and inventiveness. Experimentation. 	25	22
Manipulative, Artistic & Analytical Skills	(iii), (iv) Use of media, process and techniques to explore and investigate intentions.	25	25
Aesthetic Qualities	 (v) Composition and the use of chosen elements to emphasise and communicate intentions. 	25	24
Knowledge and Critical Understanding	(vi), (vii) Selection and evaluation of information as a means of developing intentions. Critical appraisal of the work of others; evidence of awareness of other cultural influences as displayed in work folder and/or sketch books.	25	22
	TOTAL MARK	100	93





www.papaCambridge.com





anxiety - itend to be anarous. And this is what thus shudy represents. Usually when i real like this muy hand turns numb, like it depit and just brakes off.

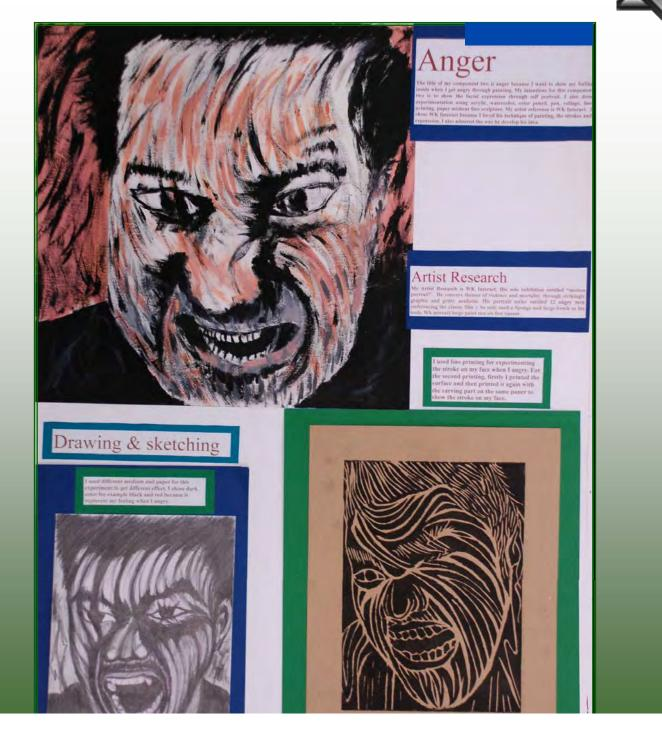
www.papaCambridge.com

EXEMPLAR 83


Personal Qualities	 (i), (ii) Scope and vitality of personal ideas, subjects and themes. Degree of imagination and inventiveness. Experimentation. 	25	21
Manipulative, Artistic & Analytical Skills	(iii), (iv) Use of media, process and techniques to explore and investigate intentions.	25	21
Aesthetic Qualities	 (v) Composition and the use of chosen elements to emphasise and communicate intentions. 	25	21
Knowledge and Critical Understanding	(vi), (vii) Selection and evaluation of information as a means of developing intentions. Critical appraisal of the work of others; evidence of awareness of other cultural influences as displayed in work folder and/or sketch books.	25	20
	TOTAL MARK	100	83


For my final piece I made a big size of paper "169x76.5". The medium that I used was a brush, my finger and my palm. I also used the technique of my artist reference. I chose white color represent my self overcame by black color which is represent anger. The splashing of red, black and white color show that I hate the things or person who made me angry.






www.papaCambridge.com











EXEMPLAR 71

	Personal Qualities	 (i), (ii) Scope and vitality of personal ideas, subjects and themes. Degree of imagination and inventiveness. Experimentation. 	25	18
	Manipulative, Artistic & Analytical Skills	 (iii), (iv) Use of media, process and techniques to explore and investigate intentions. 	25	18
	Aesthetic Qualities	 (v) Composition and the use of chosen elements to emphasise and communicate intentions. 	25	17
	Knowledge and Critical Understanding	(vi), (vii) Selection and evaluation of information as a means of developing intentions. Critical appraisal of the work of others; evidence of awareness of other cultural influences as displayed in work folder and/or sketch books.	25	18
		TOTAL MARK	100	71



Adjusted the contrast using the overlay feature to add more

TINAL PLECE EXPLORATION OF SELF UMITATIONS





INVESTIGATING THE INSINCE RITY OF SOME HUMAN EXPRESSION













I reduced the color solution. Then I adjusted the CALYE curves to give a slide brown home to it.


This series of photos shows how our own peruption of ourselves, and how we preceive our own expressions to be, can in-turn actually restrict our true expressions





**** S (25)

www.PapaCambridge.com



Vadja laber Fires

The model is hidden behind an a laborat scene, restore and costrine which uffects our public actions. These for hiding any sincarily behind our thre

Experiess

Tacking away the a lobor scene, teadre and costrue. And removing our limits tions of our own pergetions are will discover our true freelings, emotions and expressions





STANDARD 69

Personal Qualities	(i), (ii) Scope and vitality of personal ideas, subjects and themes. Degree of imagination and inventiveness. Experimentation.	25	18
Manipulative, Artistic & Analytical Skills	(iii), (iv) Use of media, process and techniques to explore and investigate intentions.	25	18
Aesthetic Qualities	 (v) Composition and the use of chosen elements to emphasise and communicate intentions. 	25	17
Knowledge and Critical Understanding	(vi), (vii) Selection and evaluation of information as a means of developing intentions. Critical appraisal of the work of others; evidence of awareness of other cultural influences as displayed in work folder and/or sketch books.	25	16
	TOTAL MARK	100	69

Introduction:

My project is discussing the fact that people can look kind from the outside but evil from the inside. People must get to know each other better to see what's in the inside rather than judging them from their outside. As I'm a veiled person, people tend to look at me as the kind of girl who's not outgoing, only the close ones are the ones that get to know you well. That's why I have used all the different Medias throughout my study sheets to show the relation between good and bad and the misunderstanding people get into when they firstjudge.



Here I was experimenting with composition and media I made proin triangular process to those that it's metals even though PCS but in ceremic

In the other I colleged megazine together to blend colour in a more interesting way

The shuded chatches were just trials of different competitions and colour to that later in 1 could develop them into something the But I didn't like how it linked to the project, so I left them as development development

Introduction:

My project is discussing the fact that people can look kind from the outside but evil from the inside. People must get to know each other better to see what's in the inside rather than judging them from their outside. As I'm a veiled person, people tend to look at me as the kind of girl who's not outgoing, only the close ones are the ones that get to know you well. That's why I have used all the different Medias throughout my study sheets to show the relation between good and bad and the misunderstanding people get into when they firstjudge.

Here I made the mask SD to show how people can be two faced, so the mask is like the other side of face bring taken off the under layer. I made the mask using tissue paper, magazines and newspaper and painted over it with poster colours However I didn't do that in the final piece because I didn't feel the colours blockd will together so instead I www.PapaCambridge.com

I painted this painting in black and white as a representative of bad and evil. The white (good) half is supposed to represent goodness: however I drew the eye evil-like to show that even though someone can look angelic from the outside he might be bad from the inside. Same goes for the black half, evil colour but kind eyes.

After several researches, this artist fitted in more with my project. Edward Steichen had, this painting drawn during war when people kept their feeling to themselve hut showed their solutions differently, that's why I thought it might be useful if uput it in as a titled. We printed leaves and drawn onto them with soft prates. Along with another trial of the artist reference in coloured printed leaves.

20

www.PapaCambridge.com



This arrange is to show the good said of proper conversal in bright set paties. Only half of the face is showing broasse the other side is supported to remain undersevered as it's the half half that propis sont necessarily see. I also have other trials in of paties and pencil shading. The one in soft protein looks more angelic that's why I shoke to put it in my final pace rather than anything else. Here I tried to make my work more interesting by changing the composition. I stuck pieces of newspaper in different areas so that they would show from between the faces and add effect to the drawing. I used poster paint, oil pastels and ink.



I wanted to experiment more with vivid colours for the headscarf. Oil pastels help you show the different shades in a thick effect rather than soft and fully blended; like soft pastels.

This drawing in pencil colours is supposed to show the other side of face represented in dark colours. The veil is a good symbol however it's linked with a bad overall view that leaves the picture is suspicion between good and evil.

www.papaCambridge.com

EXEMPLAR 62

Personal Qualities	 (i), (ii) Scope and vitality of personal ideas, subjects and themes. Degree of imagination and inventiveness. Experimentation. 	25	15
Manipulative, Artistic & Analytical Skills	(iii), (iv) Use of media, process and techniques to explore and investigate intentions.	25	16
Aesthetic Qualities	 (v) Composition and the use of chosen elements to emphasise and communicate intentions. 	25	16
Knowledge and Critical Understanding	(vi), (vii) Selection and evaluation of information as a means of developing intentions. Critical appraisal of the work of others; evidence of awareness of other cultural influences as displayed in work folder and/or sketch books.	25	15
	TOTAL MARK	100	62



































www.PapaCambridge.com






www.papaCambridge.com Alfred Stieglitz (Jan, 11, 1864 to July, 13, 1946) Alfred Stieglitz was an American photographer and modern art promoter who made photography an accepted art form over his illin year career.

Stieglitz is known for the New York art galleries that he ran in the early part of the 20th century. Georia O'keetie was his wile.]

Born in Hoboken, New Jersey in 1864 and schooled as an engineer in Germany, he came back to New York in 1890 determined to prove that photography was a medium as capable of artistic expression as painting or sculpture.






www.PapaCambridge.com After studying the work of Alfred Stieglitz I decided to take some architectural photos of some beautiful, old buildings in Palma.

In the photo on the left I like the different levels of the walls, the contrast of dark and light and the shapes of the different arches.



H

7777






15.11.1887 – 6.3.1986 Georgia O'Keeffe was an American artist who was born near Sun Prairie, Wisconsin. O'Keeffe was a major figure in American art from the 1920s.

1 took some photographs which were influenced by Georgia O'Keeffe's work in macro form. I used a digital Nikon D40 for these photographs with a 180mm lens.





www.papaCambridge.com

-





Georgia O'Keeffe was married to Alfred Stiglitz and when he passed away she inherited his fortune and travelled extensively painting and enjoying life. Eventually she returned to America going out in the day to paint.





Husband and wife George O'Keefe and Alfred Stieglitz have influenced my ideas. George O'Keefe for her novel perspective and Alfred Stieglitz for his sharp contrasting use of black and white, light and dark.





I am particularly proud of this shot where I have managed to get the different shades on the leaves to enhance and lift the photo.

The wide variety of plants can express many different moods. Their size, colour and shape all contribute towards making a photo more interesting.



The top left photo was taken on a dull day so that is why it is foggy. I had to shorten the time of light on the photo.



www.papaCambridge.com

I took this photo at an upwards angle to make it seem bigger and show the movement of the wind more clearly in order to get a more dramatic effect.






I created the bigger photo by using photo gallery to enhance the colour so that the picture is more vibrant






www.papaCambridge.com





I used our Mac computer to change the graphics on the above photo to a cartoon like style.

Personal Qualities	 (i), (ii) Scope and vitality of personal ideas, subjects and themes. Degree of imagination and inventiveness. Experimentation. 	25	15
Manipulative, Artistic & Analytical Skills	(iii), (iv) Use of media, process and techniques to explore and investigate intentions.	25	15
Aesthetic Qualities	 (v) Composition and the use of chosen elements to emphasise and communicate intentions. 	25	15
Knowledge and Critical Understanding	(vi), (vii) Selection and evaluation of information as a means of developing intentions. Critical appraisal of the work of others; evidence of awareness of other cultural influences as displayed in work folder and/or sketch books.	25	15
	TOTAL MARK	100	60



Introduction.

My topic is the spirit of the place and infocusing an auter In choosing it because i an so attracted by its colour that is reflected into it when I was taking some of landsame pictures infront of my house, in totally increated by it colours which is mixing with difform kind of colours. All my painting that I had done is usually do not copying from the mat picture in just using my pictures for my neveries in autoing my pictures for my never a noisebox painting and to develop my own as a noisebox painting and to develop my own and o techniques. With that photographs that I had descen, I play it with photoskop to change it colour

into more stronger and attractive.

My artist research is peter Dog because his punting inspire me a lot since he focusing more into water too. In really impressed how he an manage to mix a strong solour with different technique and end it up with an awasome painting. By looking his works. I'm slowly can develop my own skill and becking to apply in my own painting.



Ere





www.papaCambridge.com









I took this pictures infront of my house and my school. I m really interested to all the nice pattern that is reflect on the water with different colours.




This painting is more likely that I want to apply for my final piece work. Im splashing the while colours a bit into the black one because black is too dark.



Im done this by using acrylic and poster colours. Im really attracted of its mizing colours



Personal Qualities	 (i), (ii) Scope and vitality of personal ideas, subjects and themes. Degree of imagination and inventiveness. Experimentation. 	25	15
Manipulative, Artistic & Analytical Skills	(iii), (iv) Use of media, process and techniques to explore and investigate intentions.	25	15
Aesthetic Qualities	 (v) Composition and the use of chosen elements to emphasise and communicate intentions. 	25	14
Knowledge and Critical Understanding	(vi), (vii) Selection and evaluation of information as a means of developing intentions. Critical appraisal of the work of others; evidence of awareness of other cultural influences as displayed in work folder and/or sketch books.	25	15
	TOTAL MARK	100	59





in tipate

that the states

ELAT ELAT ELAT ELAT ELAN ELAN



www.papaCambridge.com


























ce de la

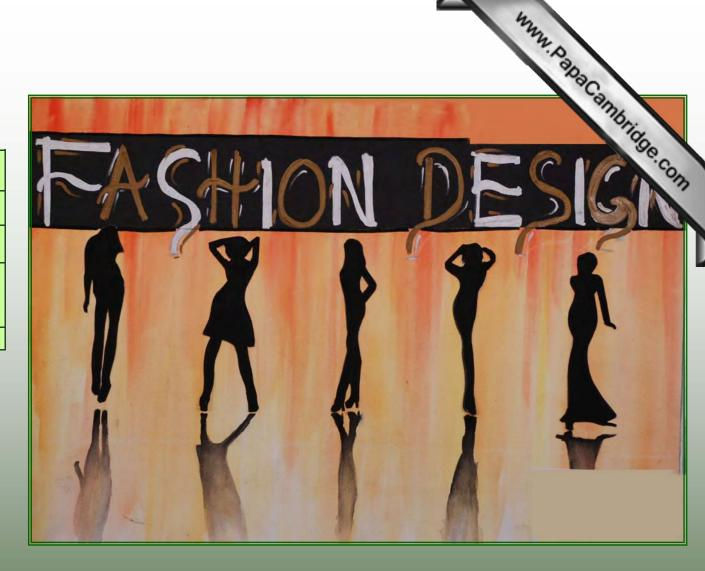
LAULT AVEN

d have not i Marriel Posteriel Barriel (posti






Personal Qualities	 (i), (ii) Scope and vitality of personal ideas, subjects and themes. Degree of imagination and inventiveness. Experimentation. 	25	14
Manipulative, Artistic & Analytical Skills	(iii), (iv) Use of media, process and techniques to explore and investigate intentions.	25	15
Aesthetic Qualities	 (v) Composition and the use of chosen elements to emphasise and communicate intentions. 	25	14
Knowledge and Critical Understanding	(vi), (vii) Selection and evaluation of information as a means of developing intentions. Critical appraisal of the work of others; evidence of awareness of other cultural influences as displayed in work folder and/or sketch books.	25	14
	TOTAL MARK	100	57

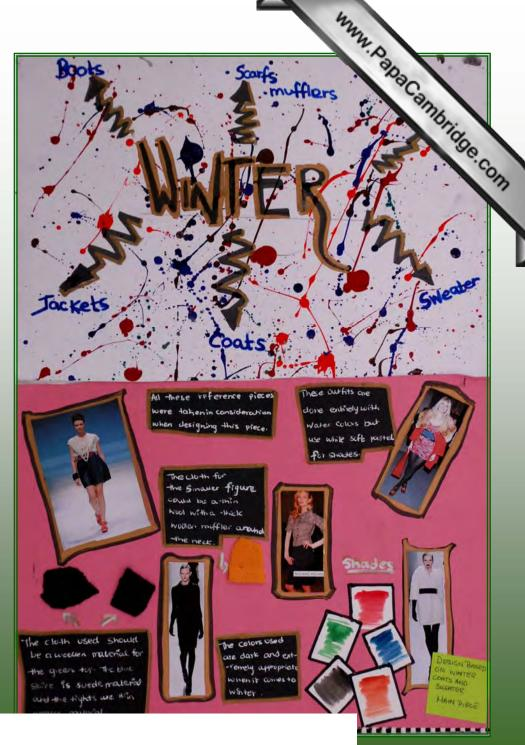

























Personal Qualities	(i), (ii) Scope and vitality of personal ideas, subjects and themes. Degree of imagination and inventiveness. Experimentation.	25	13
Manipulative, Artistic & Analytical Skills	(iii), (iv) Use of media, process and techniques to explore and investigate intentions.	25	13
Aesthetic Qualities	 (v) Composition and the use of chosen elements to emphasise and communicate intentions. 	25	12
Knowledge and Critical Understanding	(vi), (vii) Selection and evaluation of information as a means of developing intentions. Critical appraisal of the work of others; evidence of awareness of other cultural influences as displayed in work folder and/or sketch books.	25	13
	TOTAL MARK	100	51

Final Piece Evaluation: 1 think my final piece worked well because the colors

I think my final piece worked well because the colors really made it eye-catching and beautiful. I didn't like it at first because of my illustrative style, but I really liked it once it was finished. If I could re-do it I would lay the colors out a bit better so that one side of the painting doesn't draw more attention.



Alma'ch is an Italian artist whom I greatly admire for her "Vmetables" line of work, she seems to take ordinanily dull, non-important, every day objects and blow them up to look really juicy, and very significant. Almaich is the alias she chose, to remain ononymous. Almaich is actually a star in the Taurus constellation, a symbol of permininity, sergness, and overall woman hood. I think this was a great name to use. It says that she is a remole artist, and is not of all Shy to be known as that.

Alma Chuses a lot of bright colors to make her objects stand out. Also water droplets to make her work appear more desirable and

In my opinion, she chose to work this way because she brings life to ordinarily lifeless things. Take on Aubergine, it isn't one of the best liked vegetables. However, when portrayed in one of her paintings, it becomes one of the most sought ofter objects out there. She uses oil and actualic paints to create these works of art. It's done quite cleverly, for she uses her brush strakes to bring out the fine leaturs of each urgetable. Quite a hard job.

Her work is described as part of the mayemmt. So. I think she works this way as it truly makes her as an herself as an orther stand out Her style is very unique. I also peel as if she does this that try and make prople see the true beauty in otherwise non-too-noticeable objects . Dane quite succesfully, for it certainly had this effect on me.

I shall definitely keep in mind the way she expresses and depicts the form, tone and color of each of the various objects.





Statement of intent: I plan to investigate color, and to produce my own interpretation of it in the natural world. I plan to look at several artists work in order to influence and develop my own style . I am partie

Rese

Here is a drawing of a

pair of auberginm. Jused

watercolor pencils on black

cord it came out looking

realistic and very good. I definitely think I am

good with using colors, and will

keep using a lot

final

DIECE

of it for my


No Changan

U Changan is a chinese artist I found while looking for different londscope pointings and artists. He particularly stood out to me because ; greatly admire the technique he used in painting his landscapes. Using govache, watercolors and acrylics, he creates illustrative sine art observational pieces which delive into the imagination . I want to use his ways of portraying his work and what messages they send to one's mind-

Phillip Gray

hip Groy is another artist 1 come cross whilst looking for landscapes though he may not be a specific inducape ortist, I admire the way in which he points his sunsets. The use f color is very intense and creates a ceiling of awe







An oil pastel drawing of a red apple, also coated with FUTA glue.



On top 1 used oil pastels to draw a picture of juicy oranges. I like the way the pashels are so bright against the black cord. They draw one's eyes only the prob. I just don't like the way the pastels are a bit tricky as to use, and manipulate.

All three drawings were made on black card.

Below is a picture I drew of Cherries. I used oil pastels as well as cheik pastels for a bit of exprementation However, I painted over the drawing with RVA give to prevent the pastel color from caming off. The Oheries I drew with Chalt dight came out nicely offer the gloc was added. The effect was nice though, but the Chaik was herder to use them the it destine. to use than the oil pastels.





on the right 1 painted an aubergine type vegerable with gouache paint on light blue colored paper. Although the texture was hard to bring out with this medium, the color and form came out really good. The green part come out especially nicely. The texture there was good. This was also direct observation, however the cast Shadow I painted on afterwards. I really like govache paint, it is just a bit hard to use.

This is a colorpencil drawing of a tea apple. The overall effect was really nice, although the colors arent that bright. They are just a little bit dull. red apple 1 drew with watercolor pencils. I then added water to give it a painted lack. The colors are quite bight, and you can see it isn' point that 1 used. The effect is a bit fough, but 1 like it.

> Here i used gouache paint agoin. I used blue and giern to painte this apple because I wanted to investigate the different bones and shades of color.

On top 1 drew a lemon with oil pastels from direct observation. I pointed the cast shadow with black govache paint. The lemon itself looks very 3D, and the oil pastels ically bring out the colors nicely.





Both of these orange slices I doe painted an colored pieces of paper with gouache paint. I liked the effect it goods gove aff because it seemed to compliment the colors of the orange slices. The orange slices themselves look good in gouache paint, however, the point was quite hord to use and I couldn't get the textures of the fruit nicely with it. But the overall is effect is pleasant. They were both from direct observation.

Observation drawing i made of a tree and some plants. It was drawin under a minute without lifting my ways of drawing textures. This was inter observation drawing i made of a tree and some plants. It was drawin under a minute without lifting my ways of drawing textures. This was if the observation, and drawn with a percent observation, and drawn with a

www.papaCambridge.com







Here are some bird images (used.) used lovebirds because of their colors, and the general shape of them and the Sparrow on the right are similar.



I looked at a lot of flower images . 1 I liked this one in particular because of the intense colors.

I looked at a lot of butterflies and dragonflies. They have a lot to do with flowers and their colors are also beautiful with interesting potterns.





On the right is a beach landscape i made using watercolors 1 loved the colors of the ocean, and background experimentation.

used it in my The left is just some ideas 1 used from



Obterive

initial ideas, mixed media & experimental drawings

On the left i Used a fine liner to Skerch Some bomane leaves, the bomanes and an intersting looking plant. To give call, i Used Waltrader points penel. Togethe with the find liner it came out looking guite nee. The black makes the caler and plants really stand out. It was also dene quite looking guite al nice effect. I liked the bright cales an the plant, i thought it was ideal a may

deas

cales an the plant, i thought it was ideal in my experimentation. I also loved the Shoten of green in the leaves and base the way he light fill and reflected in them was also nice. This was ideal in my perimentation with color and texture. lot of color and vibrant fextures. I experimented a bit with patterns and zoomed in and out an Various flowers.

Here reperimented with disperant media, and o on which to use as a background convas- I used a

I used water color paints in this direct observational drawing of a plant and flowers. The colors on these are very bright, and look really good together. I will definitely use water colors in my final pirec. It brings out the colors nicely, and it is a medium in which I am confident and quite skilled in.

The style in which I made the Flowers also gives a nice impression and in my opinion it creates a generally pleasant picture. I Spetched two different flowers using just on He pencil. I wanted to experiment a bit with texture and objes. The overall effect makes them look 30, and a bit realistic. I used these to help me in my selection of flowers and styles in which I shall Use an my pinal piece. www.PapaCambridge.com



Arcist Research: Paul Cézanne

Born 1839, France. Died 1906, France.

Paul Cézanne was a french painter, and a leading member of the post impressionists. He studied at Aris, and at the time his work was full of Violent, romantic imagery. He didni really mix well with others as



 he wids withdown suspicious and prene to societan rages. In art as in life, Ceanne was a sahrary figure and he soon found the movement too reatriching he hen retwined to Asywere his aim was to produce - constructions ager.

nature*

On the left is my imprisonation of his painting

Mont Sainte-Victore" I used watercalor paints, but I did not use as much detail. This preventing is more to my own style I bried to capture the suntigne as micely as in the original, I churk I did this ok, although the contrast could have been better.

He pollowed the Simpressionist¹ practice of pointing outdates but instead of the binf effects Without the underlying gene hug of the notucal workd. This made hum a big inspirations to arrist pollowing the cubism

mevement



Creanne loved painting Hent Saintz Victoire. He used it in most at his paintings. It uses ideal parkim that the face as this glarieus mountern only changed was the vaging ight and seesons of the gear de was the mant's cleannes user Under her stradew beam and



a paunter wha hardly exchanged a word with ather yet snis athred the world who with his ground baraking pleborial languag

nded the life of



On this page 1 looked at various artists' landscape paintings. I looked at different landscapes to try and develop my ideas for backgrounds. All the paintings on here were done in watercolor paints, as it is my Strongest medium, and it looks really good.



Paul Cisanne 9

In my opinion, Paul Cézanne was a brilliant landscape artist. I really admire the style in which he paints and depicts the settings. Most of his work is quite vibrant, filled with bright colors. The sunlight always gets shown clearly, and his paintings always carry a certain wormth. This is truly an artist 1 will look more into. Below is a painting

of his which I pointed to experiment with different styles. Below is an example of his work that I had painted. It's of a little town, all you see is the vegetation and buildings.



On the left is just some testing I did of the different colors while pointing the picture on the for left. I decided to keep it because it looked quite cool Like o bunch of flowers olmost, when you look of it from

Henry Matisses

Henri Matisse was a prench pointer. He used a lat of bright colors and windows in his pointings. His workings are a bit loose and rough, but this was the quality that I liked. On the left is a watercolor pointing I made of one of his farmous pieces of a window.



Here I was experimenting with dots. I wanted to test out different style. I quite liked the effect of this, it just takes a while to do. If I had finished it, I think it would have looked really good I'll keep this style in mind.



www.papaCambridge.com


Here is another one of Celeannes pieces. It carries mere green and blue tones and is a

bit more colm than the rest An per usual, Mont st victoire is depicted

Final Piece Development and Experimentation


On this page is my final piece development and experimentation. I looked mainly at flowers, butterflies, trees and color. On the left, and right I used felt tip markers to draw different plants. This had the effect of making the drawing look more illustrative.

> However, jused some watercolor paints with them, to give et color. I feel as if the points gave better, brighter, colors on the right,1 also looked of trees; i used a fine liner. felt tip markers and watercolor points. In the corner 1 experimented with metallic paints over acrylics, in order to create a more magical, nightime effect. It did not work too well. On the left i used ail pastels to draw colorful flowers, and spooky trees. The



A			
Personal Qualities	 (i), (ii) Scope and vitality of personal ideas, subjects and themes. Degree of imagination and inventiveness. Experimentation. 	25	12
Manipulative, Artistic & Analytical Skills	(iii), (iv) Use of media, process and techniques to explore and investigate intentions.	25	12
Aesthetic Qualities	 (v) Composition and the use of chosen elements to emphasise and communicate intentions. 	25	12
Knowledge and Critical Understanding	(vi), (vii) Selection and evaluation of information as a means of developing intentions. Critical appraisal of the work of others; evidence of awareness of other cultural influences as displayed in work folder and/or sketch books.	25	12
	TOTAL MARK	100	48










STANDARD 40

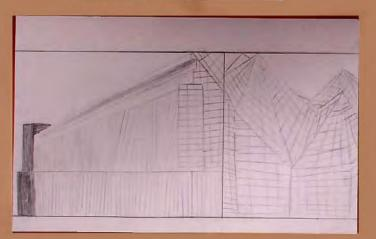
Personal Qualities	 (i), (ii) Scope and vitality of personal ideas, subjects and themes. Degree of imagination and inventiveness. Experimentation. 	25	10
Manipulative, Artistic & Analytical Skills	(iii), (iv) Use of media, process and techniques to explore and investigate intentions.	25	10
Aesthetic Qualities	 (v) Composition and the use of chosen elements to emphasise and communicate intentions. 	25	10
Knowledge and Critical Understanding	(vi), (vii) Selection and evaluation of information as a means of developing intentions. Critical appraisal of the work of others; evidence of awareness of other cultural influences as displayed in work folder and/or sketch books.	25	10
	TOTAL MARK	100	40







Larcent 2 Unaily we saw a hiskling in phone at one direction. To see more parts of the building, I would like in show parts of building from different angle. Then combine them as the order of real. This size can relate to Calsum.



This is a photo of unional challents I have its larging. Let a long corporate time one. It should be first hilf of corporate same I flowed the samerers in get the same of mature. Then 1 (suckly) more, the samerers in the flowed on time light and should be converse. Than the samered tight large appendix on the time same light and should be

a

V

UL,



Laty cast 1 Different temperature of other can make a big deficient of felling to some summary 1 would his is take plotter of one right piece. Then combine them in one ing incluse




This is a plane 1 loss in the Fortudin City in Deging. The DarsMang was being reprint. The old hadding cookies with thickers work site is a held's through for this is a recentary prediction of the badding. No matter what, all the ange takes can be written in the battery. The construction of baddings is also part of constructions of nerworks.








These two physics are seen of large apertain. I say the aperture = 127 The light show a




















I really liked the secret times he used to pertage the pursed








- 275


STANDARD 39

Personal Qualities	 (i), (ii) Scope and vitality of personal ideas, subjects and themes. Degree of imagination and inventiveness. Experimentation. 	25	9
Manipulative, Artistic & Analytical Skills	(iii), (iv) Use of media, process and techniques to explore and investigate intentions.	25	9
Aesthetic Qualities	 (v) Composition and the use of chosen elements to emphasise and communicate intentions. 	25	11
Knowledge and Critical Understanding	(vi), (vii) Selection and evaluation of information as a means of developing intentions. Critical appraisal of the work of others; evidence of awareness of other cultural influences as displayed in work folder and/or sketch books.	25	10
	TOTAL MARK	100	39










EXEMPLAR 30


Personal Qualities	 (i), (ii) Scope and vitality of personal ideas, subjects and themes. Degree of imagination and inventiveness. Experimentation. 	25	8
Manipulative, Artistic & Analytical Skills	(iii), (iv) Use of media, process and techniques to explore and investigate intentions.	25	8
Aesthetic Qualities	 (v) Composition and the use of chosen elements to emphasise and communicate intentions. 	25	6
Knowledge and Critical Understanding	(vi), (vii) Selection and evaluation of information as a means of developing intentions. Critical appraisal of the work of others; evidence of awareness of other cultural influences as displayed in work folder and/or sketch books.	25	8
TOTAL MARK		100	30




TWEEN TWO O THAT, I IN CLUDE



















EXEMPLAR 26

Personal Qualities	 (i), (ii) Scope and vitality of personal ideas, subjects and themes. Degree of imagination and inventiveness. Experimentation. 	25	7
Manipulative, Artistic & Analytical Skills	(iii), (iv) Use of media, process and techniques to explore and investigate intentions.	25	7
Aesthetic Qualities	 (v) Composition and the use of chosen elements to emphasise and communicate intentions. 	25	6
Knowledge and Critical Understanding	(vi), (vii) Selection and evaluation of information as a means of developing intentions. Critical appraisal of the work of others; evidence of awareness of other cultural influences as displayed in work folder and/or sketch books.	25	6
	TOTAL MARK	100	26


Introduction


My topic in this component 2 is decorated body.In this topic I tried to do a design.To create the design i focus on nature like plants and flowers.I tried different technique of painting to made a design.My first idea is to create flow design.I look at different design on shirts and also textiles.I took several picture of it.I applied it to made a design.But I find it not successfully created.

Then I find out shadow of plants that is like an abstract.I decided to made shadow as a design for this topic.I took plenty picture of shadow from different type of plants.I tried to develope my idea.I find it successfull,so I made it as my final piece.

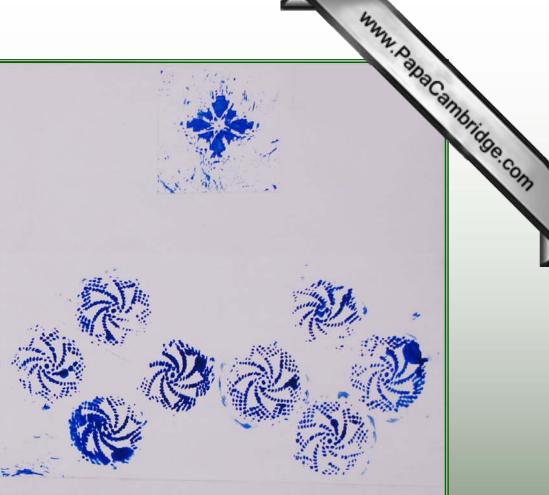
My artists reference is Linda Apple.I choose her work because she also look at shadow in her painting.I like the different way she paint the shadow.she used different colour for the shadow but still look more darker.












Development of idea

To made a design I tried different technique of painting to work out my idea.I want to add differrent pattern to my design.I tried using candle wax and dye colour for the background.And also soft pastel to create flow design.





I then tried different colour to express my design.I applied pattern that I got from looking the nature but I change it a bit more abstract.but I learn that it not successfully created well.so, to figured out different way to look at for my design.

Other technique I used to create the design is using screen printing.I tried different type of leaf to develope my idea.I used this type of skill is to look at the texture.





