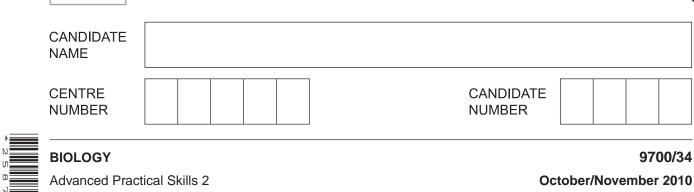


UNIVERSITY OF CAMBRIDGE INTERNATIONAL EXAMINATIONS General Certificate of Education Advanced Subsidiary Level and Advanced Level

9700/34

2 hours



Candidates answer on the Question Paper.

As listed in the Confidential Instructions. Additional Materials:



Write your Centre number, candidate number and name on all the work you hand in.

Write in dark blue or black ink.

You may use a pencil for any diagrams, graphs or rough working.

Do **not** use red ink, staples, paper clips, highlighters, glue or correction fluid.

DO NOT WRITE IN ANY BARCODES.

Answer all questions.

You may lose marks if you do not show your working or if you do not use appropriate units.

At the end of the examination, fasten all your work securely together.

The number of marks is given in brackets [] at the end of each question or part question.

For Examiner's Use		
1		
2		
Total		

This document consists of 11 printed pages and 1 blank page.



www.PapaCambridge.com You are reminded that you have only one hour for each question in the property of the property examination. You should read carefully through the whole of each question and then your use of the time to make sure that you finish all of the work that you would like to do

You will gain marks for recording your results according to the instructions.

- There are molecules on the surface of yeast cells which cause the cells to stick together. When a yeast suspension is placed in a test-tube some of the cells sink slowly to the bottom.
 - (a) (i) Show clearly on Fig. 1.1 what you would expect the contents of the test-tube to look like after 10 minutes. You will gain marks for clear labels.

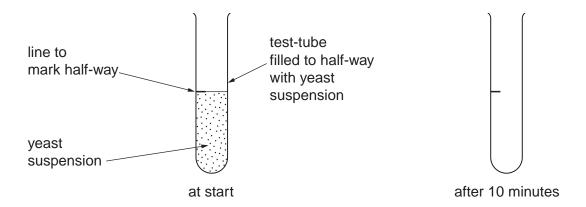


Fig. 1.1

sedimentation of a yeast cell suspension over a period of 10 minutes.

You are required to investigate the effect of the independent variable, pH, on the

(ii)	State the time intervals you will use and what you will use the graph paper scale to measure.

.....[2]

[2]

You are provided with labelled contents hazard volume /cm³ pH3 buffer solution irritant 30				
labelled	contents	hazard	volume /cm³	Tabe.
рН3	buffer solution	irritant	30	
pH4	buffer solution	irritant	30	
pH5	buffer solution	irritant	30	
рН6	buffer solution	irritant	30	
Υ	yeast suspension	none	60	
С	calcium chloride solution	irritant	15	

Proceed as follows:

- 1. Label one test-tube for each pH.
- 2. Use the marker provided to mark a line half-way along the length of each test-tube as shown in Fig. 1.1.

olume of **Y** all ay mark as show

You will need to put 1 cm³ of **C** in each test-tube and then an equal volume of **Y** and buffer solution so that the mixture will fill the test-tube to the half-way mark as show Fig. 1.2.

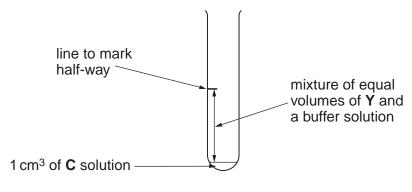


Fig. 1.2

(iii) Use the test-tube labelled **T** and the other apparatus provided and decide on the volume of **Y** and the volume of each buffer solution to use.

Describe all the steps you used to work out the volumes.	
	[1]
State the volume of Y and the volume of each buffer solution to use.	
volume of Y	
volume of each buffer solution	[1]

- Put the volume of buffer solution labelled pH3, stated in (iii), into the test-tube labelled pH3.
- 4. Put 1 cm³ of **C** to the same test-tube.
- 5. Repeat steps 3 and 4 with each of the other buffer solutions **pH4**, **pH5** and **pH6**.
- 6. Stir the yeast suspension Y with a glass rod.
- 7. Put the volume of **Y**, stated in (iii), into each test-tube to make the total volume up to the half-way mark.
- 8. Put a bung or cork into the test-tube and invert the test-tube twice to mix well. Repeat with each test-tube.
- 9. Immediately start timing. At your selected times, record your observations. You may need to lift each test-tube to eye level to take each reading. Take care not to disturb the contents of the test-tube.

(iv) Prepare the space below and record your observations.

(v)	Use your results to state the effect of pH on the yeast suspension.	
	[1]	
(vi)	Identify one significant source of error in this experiment.	
	[1]	
(vii)	State the degree of uncertainty of using the graph paper scale as a measure.	
	[1]	

[5]

www.PapaCambridge.com


	**
	6
ii)	Suggest how you could make this investigation
	Suggest how you could make this investigation as accurate as possible,
	as reliable as possible.
	as reliable as possible.
	[3]

A yeast cell suspension can be used to produce ethanol for use as a fuel. The yeast cells are allowed to sediment out at the end of the process so that they can be reused. It has been found that calcium chloride affects the rate of sedimentation.

Table 1.1 shows the effect of adding calcium chloride to a yeast suspension.

calcium chloride concentration /mmol	sedimentation time /min
0.00	85
0.25	140
0.40	69
0.50	50
0.75	12
1.00	12

Table 1.1



[4]

(ii) State the concentration of calcium chloride required for the yeast to sediment out at 40 minutes.

You may lose marks if you do not show your working or if you do not use appropriate

concentration of calcium chloride required m mol [1]

[Total: 22]

- www.PapaCambridge.com **M1** is a slide of a stained transverse section through a plant organ.
- Select a large vascular bundle and draw a large plan diagram of the vascular bundle.

Label the xylem tissue.

2

(ii) The epidermis has hair-like structures called trichomes.

www.PapaCambridge.com Make a high-power drawing of one trichome, made up of at least three cells, an one epidermal cell on each side touching the base of the trichome.

Label the trichome.

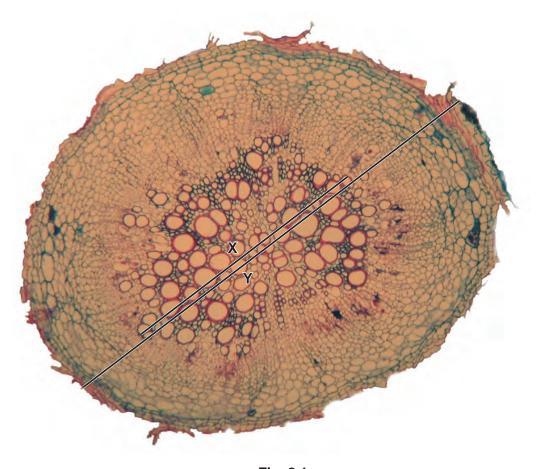


Fig. 2.1

(b) (i) Calculate the ratio of the total diameter of the plant organ labelled Y to the diameter of the vascular tissue labelled X.

You may lose marks if you do not show your working or if you do not use appropriate units.

www.PapaCambridge.com (ii) Prepare the space below so that it is suitable for you to describe the obs differences between M1 and Fig. 2.1.

Record your observations in the space you have prepared.

[5]

[Total: 18]

12

BLANK PAGE

www.PapaCambridge.com

Permission to reproduce items where third-party owned material protected by copyright is included has been sought and cleared where possible. Every reasonable effort has been made by the publisher (UCLES) to trace copyright holders, but if any items requiring clearance have unwittingly been included, the publisher will be pleased to make amends at the earliest possible opportunity.