UNIVERSITY OF CAMBRIDGE INTERNATIONAL EXAMINATIONS

GCE Advanced Subsidiary Level and GCE Advanced Level

MARK SCHEME for the May/June 2008 guestion paper

9701 CHEMISTRY

9701/05

Paper 5 (Planning, Analysis and Evaluation), maximum raw mark 30

This mark scheme is published as an aid to teachers and candidates, to indicate the requirements of the examination. It shows the basis on which Examiners were instructed to award marks. It does not indicate the details of the discussions that took place at an Examiners' meeting before marking began.

All Examiners are instructed that alternative correct answers and unexpected approaches in candidates' scripts must be given marks that fairly reflect the relevant knowledge and skills demonstrated.

Mark schemes must be read in conjunction with the question papers and the report on the examination.

CIE will not enter into discussions or correspondence in connection with these mark schemes.

CIE is publishing the mark schemes for the May/June 2008 question papers for most IGCSE, GCE Advanced Level and Advanced Subsidiary Level syllabuses and some Ordinary Level syllabuses.

www.PapaCambridge.com

ge 2 Mark Scheme Syllabus er GCE A/AS LEVEL – May/June 2008 9701			m
GCE A/AS LEVEL – May/June 2008 9701	Page 2	Mark Scheme	Syllabus
Tag.		GCE A/AS LEVEL – May/June 2008	9701
		GCE A/AS LEVEL – May/June 2008	9701

Skill	Total	Breakdown of marks			Question 1	Quest Thritis
	marks		Statement	Marks		100
Planning	15 marks	Defining the problem	Р	5	5	0
		<u>Methods</u>	М	10	10	0
Analysis,	15 marks	Dealing with data	D	8	0	8
conclusions and		Evaluation	E	4	0	4
evaluation		Conclusion	С	3	0	3

Question	Sections	Statement	Indicative material	Mark
1 (a)	PLAN Problem	P3	CH ₂ identified as structural unit or different number of carbon and hydrogen atoms	1
1 (b)	PLAN Problem	P3	Accept only (a straight line / points in a straight line / bars in a straight line) showing increasing numerical value from C ₁ to C ₅ . Freehand sketches are acceptable	1
1 (c)	PLAN Problem	P1	 Independent (Controlled) variable (i) mass/moles of alcohol identified as independent variable. (do not accept amount) (ii) temperature rise or change identified as independent variable. (iii) (alcohol chosen / number of carbon atoms in alcohol / carbon chain length) identified as independent variable or duration of experiment identified as independent variable 	1
		P2	 Dependent variable (consequential to the Independent variable) (i) (temperature rise or change / heat produced / energy change) identified as dependent variable. (ii) Ignore any reference to ΔH_c (iii) mass/moles of alcohol identified as dependent variable. (do not accept amount) (iv) (temperature rise or change or final temperature / heat produced / energy change) identified as dependent variable or mass/moles of alcohol identified as dependent variable. Ignore any reference to ΔH_c 	1

		www.
Page 3	Mark Scheme	Syllabus
	GCE A/AS LEVEL – May/June 2008	9701

Question	Sections	Statement	Indicative material	78
1 (c) contd.	PLAN Problem	P4	Two variables to be controlled selected from: (i) mass or volume of water, (allow amount here) (ii) initial temperature of water or ambient/room temperature (iii) use of same metal can or same position of the burner If alcohol chosen/chain length is chosen as independent variable (iv) mass/moles is controlled	ambri
1 (d) Part 1	PLAN Methods	M6 M1	 Uses thermometer capable of reading to 1 °C or better or balance capable of reading to 0.1 g or better. Burns stated or measured mass or moles of ethanol completely, or burns ethanol to get a particular temporature rise. or burns ethanol for 	1
		M2 M6	 particular temperature rise, or burns ethanol for a particular length of time. Measures initial and final temperature, or measures initial and final masses of ethanol. Shows how the mass of ethanol is converted to moles. (Items 3 & 4 can be taken from the table or the calculation.) (46 must be shown in an expression – not the symbol M_r) 	1
		M5 M5	 Uses mc∆T to calculate heat absorbed by the water in the can. We need to look for either suggested numbers or algebraic symbols (not just mc∆T. Accept ∆T but not theta unless defined. Scales heat absorbed for 1 mol of ethanol (correct units are needed here) 	1
1 (e)	PLAN Methods		Draws up table(s), for range of alcohols, to show the following headings (with correct units, there is no penalty here for representing the units incorrectly but EACH COLUMN in the table needs to have correct units recorded (even if this means several columns with the same unit). Allow K for °C):	
		M9 M9	 (i) two weighings + mass of alcohols or two temperature readings + ΔT (ii) The "other" measured quantity: mass of alcohol used or ΔT. If the table is for less than all the alcohols apply a 	1
			penalty of 1 mark Safety mark: If the table only contains the following recordings; initial and final mass and initial and final temperature, give one mark	
			On pages 4 & 5 penalise a unit error only once.	

		my.
Page 4	Mark Scheme	Syllabus
	GCE A/AS LEVEL – May/June 2008	9701

1 (f)	PLAN Methods	M5	One improvement to reduce heat loss given in diagram and by explanation. From:	amb
			 (i) insulation on sides but not bottom of can (ii) lid on can (iii) draught shield fitted (iv) lower tripod or raise burner (v) replacement of tripod with insulated support 	
			Each suggestion should be supported by an appropriate reason and for such items as 'move the flame closer to the can' we need to know how this is to be done. Heat lost to the surroundings or atmosphere etc., generates no mark. Heat loss could be through the top of the cup (convection) or through the sides of the can (conduction)	
			Second improvement from same list	
		M5	Give one of these two marks for two listed improvements without explanation.	1
Qn 1	Total			15

		my.
Page 5	Mark Scheme	Syllabus er
	GCE A/AS LEVEL – May/June 2008	9701

Question	Sections	Statement	Indicative material	10
2 (a)	ACE Data	D1	Labels all additional columns used, including units (e.g. /g or (g)) and an appropriate equation: the mass of basic copper(II) carbonate (B-A) the mass of copper(II) oxide (C-A) the mass lost in the expt (B-C) (or from additional columns)	dinb.
		D2	Correct subtractions for columns containing plotted data. (ignore any columns which list the number of moles) See appendix 1 (Allow 2 errors) All values must be correct to 2 decimal places	1
2 (b)	ACE Data	D3	Plots any two of mass/moles of copper(II) oxide; mass of basic copper(II) carbonate; mass lost in the experiment with correct labels and units. (If unit error is the same as in 2(a) do not penalise again) (Accept equations as acceptable labels)	1
		D3	Suitable scales selected – data to be plotted over more than half of each axis	1
		D3	All 10 points plotted and a straight-line passing through the origin and close to the majority of points.	1
2 (c)	ACE Evaluation	E1	Identifies the most significant anomalous point and its coordinates from the graph drawn by the candidate not from the table. If points have been plotted correctly the point identified should be for student 3: 2.22 g carbonate / 1.13 g (0.0142 mol) CuO / 1.09 g mass loss, otherwise the most anomalous point is the one furthest from the graph in a perpendicular direction	1
		E2	Suggests an appropriate reason for the anomalous point. See Appendix 2	1
			 (i) if lower than expected mass of CuO, (higher than expected plotted loss of mass) Solid blown out of tube (by not heating gently) Do not allow this mark for spillage. (ii) if higher than expected mass of CuO, (lower than expected plotted loss of mass) Incomplete decomposition 	

		my
Page 6	Mark Scheme	Syllabus er
	GCE A/AS LEVEL – May/June 2008	9701

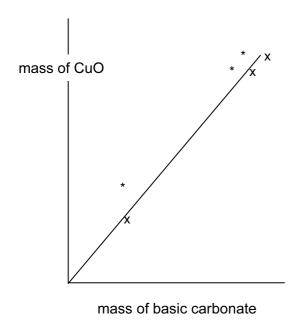
Page 6				Mark Scheme Syllabus	er
			LEVEL – May/June 2008 9701	8-	
					COM
Question	Sections	s	Statement	Indicative material	MO
2 (d)	ACE Evaluati	ion	E2	Mark Scheme LEVEL – May/June 2008 Indicative material Mark consequentially – see Appendix 2 If points have been correctly plotted they should indicate (insufficient loss in mass or mass of copper oxide too high) caused by incomplete decomposition	
2 (e)	ACE Conclus	sions	C3	 Mark consequentially – see Appendix 2 (this may involve a simple ecf from (d)) (i) For a mass of copper oxide that is too high refers to heating to constant mass (allow any practical technique which would yield constant mass if carried out e.g. more heat; spreading out the solid; heat for a longer time etc.) (ii) For a mass of copper oxide that is too low refers to heating more gently 	1
2 (f)	ACE Data		D3 D2	Construction (lines) on graph and values read from the graph (with units) Two of the following expressions used in a calculation:	1
			D2	(221 + 18 \mathbf{x}); 44 + 18(\mathbf{x} + 1); 159 (or 2 x 79.5) The value of \mathbf{x} correctly evaluated The expected value of \mathbf{x} is approximately 0.5	1
2 (g)	ACE Conclus	sions	C1	Refers to one of the following as supporting evidence: straight line, line through origin, few points off the line, Any reference to direct proportionality. If the plotting is so poor that a reverse comment might be appropriate here do not reward	1
2 (h)	ACE Conclus	sions	C3	Realises that (i) CO ₂ gas or CO ₂ and gaseous H ₂ O could be (collected) and its volume (measured) (not amount) (ii) H ₂ O can be condensed and weighed, (iii) CO ₂ and/or H ₂ O can be absorbed and weighed	1
2 (i)	ACE Evaluati	ion	E5	Candidate refers to or calculates a reduction in the % error if using a balance weighing to 3 dp.	
Qn 2	Total				15

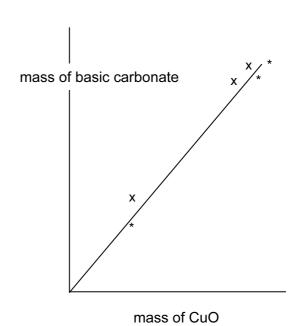
Page 7	Mark Scheme	Syllabus	A er
	GCE A/AS LEVEL – May/June 2008	9701	abs.

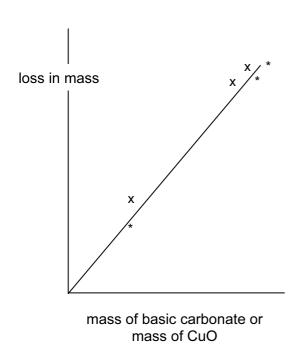
Qn 2 (b)

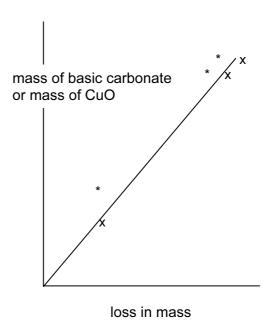
Page	e 7					· Ager
		GCE A/AS LE\	S LEVEL – May/June 2008		9701	Day.
Qn 2 (b)						App announced mass of
student	mass of empty boiling-tube	mass of boiling-tube and basic carbonate before heating	mass of boiling-tube and residue after heating	mass of basic carbonate before heating	mass of residue	mass of material lost on heating
	/ g	/ g	/ g	/ g	/ g	/ g
1	10.32	11.19	10.92	0.87	<u>0.60</u>	0.27
2	10.05	11.56	11.09	1.51	1.04	0.47
3	10.11	12.33	11.24	2.22	1.13	1.09
4	9.94	12.39	11.62	2.45	1.68	0.77
5	9.99	13.73	12.56	3.74	2.57	1.17
6	10.23	14.68	13.28	4.45	3.05	1.40
7	10.01	15.19	13.56	5.18	3.55	1.63
8	9.87	15.80	13.97	5.93	<u>4.10</u>	1.83
9	9.96	16.62	14.66	6.66	4.70	1.96
10	9.84	17.83	15.46	7.99	5.62	2.37

Page 8	Mark Scheme	Syllabus
	GCE A/AS LEVEL – May/June 2008	9701
		AD CAIN
x represe	nts copper oxide/residue blown out of the tube	dide
•		agi.
* represe	nts insufficient decomposition	- On









If labelled axes are reversed, points will be on the opposite side of the line drawn.