

COMPUTER SCIENCE

9608/21 May/June 2018

Paper 2 Written Paper MARK SCHEME Maximum Mark: 75

Published

This mark scheme is published as an aid to teachers and candidates, to indicate the requirements of the examination. It shows the basis on which Examiners were instructed to award marks. It does not indicate the details of the discussions that took place at an Examiners' meeting before marking began, which would have considered the acceptability of alternative answers.

Mark schemes should be read in conjunction with the question paper and the Principal Examiner Report for Teachers.

Cambridge International will not enter into discussions about these mark schemes.

Cambridge International is publishing the mark schemes for the May/June 2018 series for most Cambridge IGCSE[™], Cambridge International A and AS Level and Cambridge Pre-U components, and some Cambridge O Level components.

IGCSE[™] is a registered trademark.

Generic Marking Principles

These general marking principles must be applied by all examiners when marking candidate answers. They should be applied alongside the specific content of the mark scheme or generic level descriptors for a question. Each question paper and mark scheme will also comply with these marking principles.

GENERIC MARKING PRINCIPLE 1:

Marks must be awarded in line with:

- the specific content of the mark scheme or the generic level descriptors for the question
- the specific skills defined in the mark scheme or in the generic level descriptors for the question
- the standard of response required by a candidate as exemplified by the standardisation scripts.

GENERIC MARKING PRINCIPLE 2:

Marks awarded are always **whole marks** (not half marks, or other fractions).

GENERIC MARKING PRINCIPLE 3:

Marks must be awarded **positively**:

- marks are awarded for correct/valid answers, as defined in the mark scheme. However, credit
 is given for valid answers which go beyond the scope of the syllabus and mark scheme,
 referring to your Team Leader as appropriate
- marks are awarded when candidates clearly demonstrate what they know and can do
- marks are not deducted for errors
- marks are not deducted for omissions
- answers should only be judged on the quality of spelling, punctuation and grammar when these features are specifically assessed by the question as indicated by the mark scheme. The meaning, however, should be unambiguous.

GENERIC MARKING PRINCIPLE 4:

Rules must be applied consistently e.g. in situations where candidates have not followed instructions or in the application of generic level descriptors.

GENERIC MARKING PRINCIPLE 5:

Marks should be awarded using the full range of marks defined in the mark scheme for the question (however; the use of the full mark range may be limited according to the quality of the candidate responses seen).

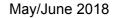
GENERIC MARKING PRINCIPLE 6:

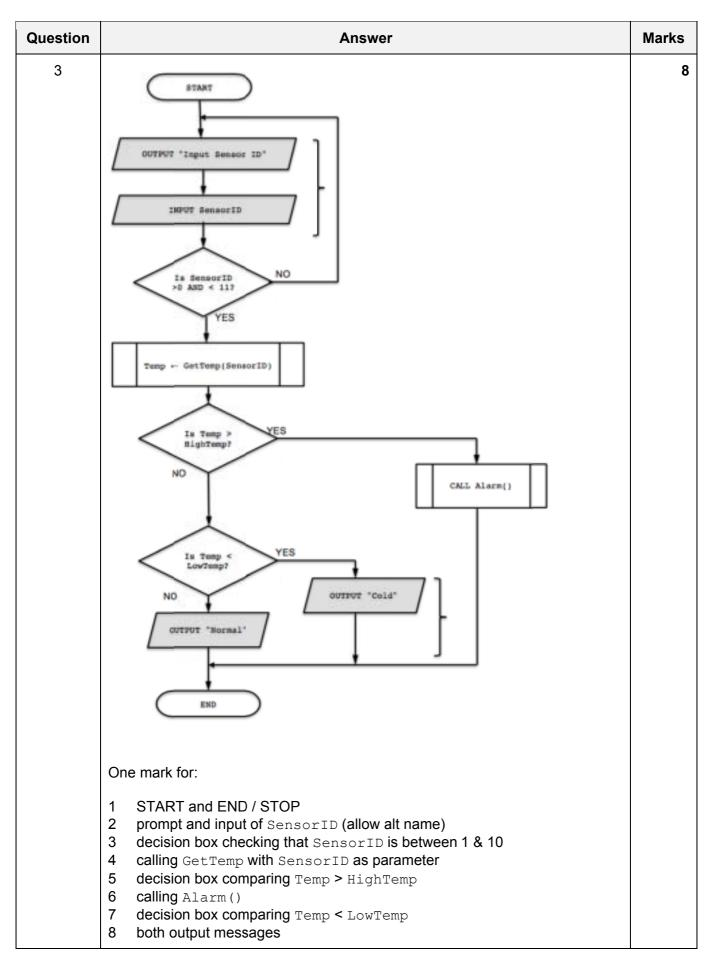
Marks awarded are based solely on the requirements as defined in the mark scheme. Marks should not be awarded with grade thresholds or grade descriptors in mind.

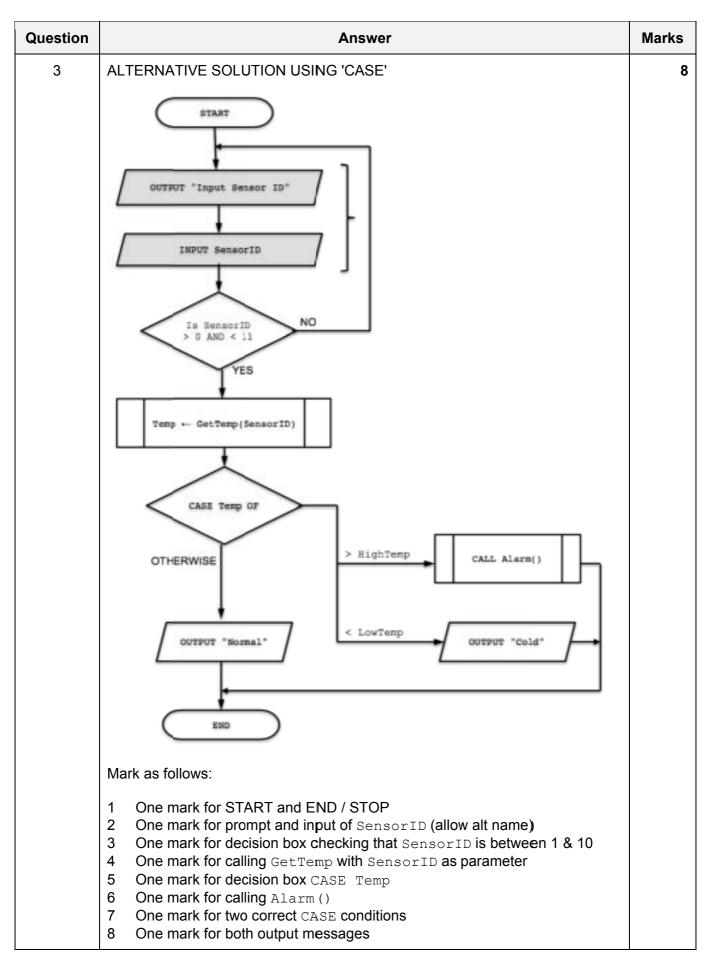
Question		Answer		Marks
1(a)	Descr	iption of Data Item	Suitable Identifier Name	
	The temperature	of the patient	PatientTemperature	
	The temperature	of the room	RoomTemperature	
	The patient ident	ification number	PatientID	
	The name of the measurement	The name of the nurse taking the measurement	NurseName	
1/h)/i)		eaningful and unambiguous have suitable prefix / suffix (i.e.	- · · ·	
1(b)(i)		Expression	Evaluates to	
	"Mon" & MID(MyG	reeting, 10, 2)	"Month"	
	AgeInYears + AS	C(MyInitial)	94	
	INT(MyInitial)		ERROR	
	MOD(Weight * 2,	10)	1	
	Maried AND (NOT	Children)	FALSE	
1(b)(ii)	Variable	Data	type	
	MyGreeting	STRI	NG	
	MyInitial	CHA	٨R	
	AgeInYears	INTEC	GER	
	Weight	REA	AL	
	Married	BOOL	EAN	
	One mark per answ	ver		

Question	Answer	Marks
2(a)(i)	 Indentation Blank lines / white space Capitalisation of keywords Meaningful identifier names 	4
2(a)(ii)	• Comments	1

Question	Answer		Marks
2(b)	Feature	Answer	9
	A line containing an example of an assignment statement	08,12,13,19	
	A line containing the start of a repetition block	10	
	A line containing the end of a repetition block	23	
	The line containing the start of a selection statement	15	
	The number of parameters of the MID function	3	
	The boolean operator used	AND	
	The number of local variables	4	
	The number of function calls from within StringClean() resulting from the call: NewString ← StringClean("Me")	5	
	The number of a line containing an unneccessary statement	06	







Question	Answer	Marks
4(a)	Features:	3
	 The <u>hierarchy</u> of modules The <u>parameters</u> that are passed between modules // the <u>interface</u> between the modules The <u>sequence</u> of module execution 	
4(b)	One mark per item	6
	Mark as follows: One mark for top box One mark for both lower boxes One mark for diamond 'decision' symbol One mark for each parameter (3 parameters)	

Question	Answer	Marks
5(a)	Details are saved after the program ends // after the computer is switched off	1
5(b)	 Two from the following examples: Context-sensitive help Syntax checking (on entry) Automatic indentation Type checking (Parameter checking) PrettyPrinting Highlight structure blocks (e.g. selection, iteration) Highlight any undeclared variables Highlight any unassigned variables 	Max 2

Question	Answer	Marks
5(c)	'Pseudocode' solution included here for development and clarification of mark scheme. Programming language solutions appear in the Appendix.	9
	PROCEDURE AddNewScores()	
	DECLARE FileData : STRING DECLARE ScoreDate : STRING DECLARE MembershipNumber : STRING DECLARE Score : STRING	
	OUTPUT "Input the date for the scores" INPUT ScoreDate	
	OPENFILE "ScoreDetails.txt" FOR APPEND	
	OUTPUT "Input the Membership number" INPUT MembershipNumber	
	<pre>WHILE NOT MembershipNumber = "" OUPUT "Input the score" INPUT Score WHILE (INT(SCORE) < 50) OR (INT(SCORE) > 99) OUTPUT "Input a valid score from 50 to 99" INPUT Score ENDWHILE FileData = MembershipNumber & ScoreDate & Score WRITEFILE "ScoreDetails.txt", FileData OUTPUT "Input the Membership number" INPUT MembershipNumber</pre>	
	ENDWHILE	
	CLOSEFILE("ScoreDetails.txt")	
	ENDPROCEDURE	
	1 mark for each of the following:	
	 Declare MembershipNumber as STRING and Score as INTEGER / STRING (commented in Python) Prompt and Input of ScoreDate Open ScoreDetails.txt in APPEND mode Prompt and Input of MembershipNumber in a loop (Outer) loop terminated when MembershipNumber = "" Input Score and loop until valid Form the text string from the three variables Write the text string to the file Close the file 	

Question	Answer	Marks
6(a)(i)	 The array is 1D 1 is the lower bound 5 is the upper bound size of array / number of elements = 5 	Max2
6(a)(ii)	subscript / index	1
6(b)	<pre>FUNCTION Lighten() RETURNS BOOLEAN DECLARE OldPixelValue : INTEGER DECLARE NewPixelValue : INTEGER DECLARE PixelTemp : REAL DECLARE BurnFlag : BOOLEAN DECLARE i : INTEGER DECLARE j : INTEGER BurnFlag ← FALSE</pre>	MAX8
	<pre>FOR i ← 1 TO 8 FOR j ← 1 TO 8 OldPixelValue ← Picture[i, j] PixelTemp ← OldPixelValue * 1.1 NewPixelValue ← INT(PixelTemp) IF NewPixelValue >= 255 THEN NewPixelValue ← 255 BurnFlag ← TRUE ENDIF Picture[i, j] ← NewPixelValue ENDFOR ENDFOR</pre>	
	RETURN BurnFlag	
	ENDFUNCTION	
	 mark for each of the following: Function heading as above and ending Declare and initialise local variable for return BOOLEAN / other mechanism to record 'burnt out' Declare local variables for loop counters Correct nested loops Accessing element from array Calculating new value and convert to an INTEGER Comparing new value with 255 and if greater: limit to 255 and assign to original element Set flag / other mechanism if limit applied (Only change once) Return a BOOLEAN (following conversion if other mechanism used) MUST WORK 	

Question	Answer	Marks
7	'Pseudocode' solution included here for development and clarification of mark scheme. Programming language solutions appear in the Appendix.	Max7
	FUNCTION ProcessMarks(Mark: ARRAY[1:20] OF INTEGER) RETURNS INTEGER DECLARE Highest : INTEGER DECLARE Average as REAL DECLARE Total as INTEGER DECLARE Position as INTEGER	
	Total \leftarrow 0 Highest \leftarrow Mark[1] //The highest mark is the first one Position \leftarrow 1	
	<pre>FOR i ← 1 to 20 Total ← Total + Mark[i] IF Mark[i] > Highest THEN Highest ← Mark[i] Position ← i ENDIF ENDFOR Average ← Total/20</pre>	
	Output ("The average mark is " & Average & " and the highest mark is " & Highest) RETURN Position	
	ENDFUNCTION 1 mark for each of the following:	
	 Correct Function heading (including Mark as parameter) and ending Declare local variable for Highest and initialise Loop structure (1 to 20 or 0 to 19) Comparison with current Highest Assign new Highest Calculate Average Output message including both variables and explanatory text Return value of index 	

*** End of Mark Scheme – example program code solutions follow ***

Appendix

Program Code Example Solutions

Q5(c)

Visual Basic

```
Sub AddNewScores()
Dim FileData As String
Dim MembershipNumber As String
Dim Score As Integer
Dim ScoreDate As String
Dim FileHandle As IO.StreamWriter
   FileHandle = New IO.StreamWriter("ScoreDetails.txt")
   Console.WriteLine("Input the date for the scores")
   ScoreDate = Console.ReadLine()
   Console.WriteLine("Input the Membership number")
   MembershipNumber = Console.ReadLine()
   Do While MembershipNumber <> ""
      Console.WriteLine("Input the score")
       Score = Console.ReadLine()
       Do While Score < 50 Or Score > 99
          Console.WriteLine("Input a valid score from 50 to 99")
          Score = Console.ReadLine()
      Loop
      FileData = MembershipNumber & ScoreDate & Str(Score)
      FileHandle.WriteLine(FileData)
      Console.WriteLine("Input the Membership number")
      MembershipNumber = Console.ReadLine()
   Loop
```

FileHandle.Close()

End Sub

Python

```
def AddNewScores():
  #ScoreDate as string
  #MembershipNumber as string
  #Score as integer
 #FileHandle as text file
 FileHandle = open("ScoreDetails.txt", "a")
 ScoreDate = str(input("Input the date for the scores"))
 MembershipNumber = str(input("Input the Membership number"))
 while MembershipNumber != "":
     Score = int(input("Input the score"))
     while Score < 50 or Score > 99:
        Score = int(input("Input a valid score from 50 to 99"))
        FileData = MembershipNumber + ScoreDate + str(Score)
        FileHandle.write(FileData)
        MembershipNumber = str(input("Input the Membership number"))
 FileHandle.close
```

Pascal

```
procedure AddNewScores;
  var FileData, ScoreDate, MembershipNumber: String;
  Score: Integer
 MyFile: text;
 begin
     assign(MyFile, 'ScoreDetails.txt');
     append(MyFile);
     writeln('Input the date for the scores');
     readln(ScoreDate);
     writeln('Input the Membership number');
     readln(MembershipNumber);
     while MembershipNumber <> '' do
        begin
           writeln('Input the score');
           readln(Score);
           while (Score < 50) or (Score > 99) do
              begin
                 writeln('Input the score');
                 readln(Score);
              end;
           FileData := MembershipNumber + ScoreDate + IntToStr(Score);
           write(MyFile, FileData);
           writeln('Input the Membership number');
           readln(MembershipNumber);
        end;
     close (MyFile);
  end;
```

Q7

Visual Basic

```
Function ProcessMarks(ByVal Mark() As Integer) As Integer
Dim Highest As Integer
Dim Average As Single
Dim Total As Integer
Dim Position As Integer
Dim i As Integer
Total = 0
Position = 1
Highest = Mark(1)
For i = 1 To 20
   Total = Total + Mark(i)
       If Mark(i) > Highest Then
         Highest = Mark(i)
          Position = i
       End If
Next
Average = Total / 20
Console.WriteLine ("The average mark is " & Average &
                    " and the highest mark is " & Highest)
```

```
Return Position
End Function
```

Python

```
def ProcessMarks (mark):
    #highest, i, position, total as integer
    #average as real
    highest = mark[0]
    total = 0
    position = 0
    for i in range(0,20):
        total = total + mark[i]
        if mark[i] > highest:
            highest = mark[i]
            position = i
    average = total/20
    print('The average mark is ' + str(average) + \
            ' and the highest mark is ' + str(highest))
    return position
```

Pascal

```
function ProcessMarks (mark:array of integer):integer;
 var highest, total, position, i: integer;
 average: real;
 begin
    highest := mark[1];
    total := 0;
    position := mark[1];
    for i := 1 to 20 do
        begin
           total := total + mark[1];
           if mark[i] > highest then
           begin
             highest := mark[i];
              position := i;
           end;
        end;
    average := total / 20;
    writeln ('The average mark is ', average, ' and the highest mark is ',
highest);
    ProcessMarks := position;
 end;
```