WWW. PapaCambridge.com



0400 IGCSE Art and Design

Paper 2: Design Assignment

Standards and Exemplar June 2010



UNIVERSITY OF CAMBRIDGE INTERNATIONAL EXAMINATIONS International General Certificate of Secondary Education

ART AND DESIGN

0400/02

Paper 2 Design Assignment

June 2010

8 hours

To be given to candidates on receipt or at the discretion of the Head of Art and Design.

Candidates must have at least two weeks' preparation time. The examination can be scheduled at any time provided it is completed no later than 30 April.

READ THESE INSTRUCTIONS FIRST

Write your Centre number, candidate number, name and question number on the top right-hand come of the front of each sheet of paper.

Answer one question.

In addition to the examination piece, up to two A2 sheets (four sides) of supporting work should be submitted. These should be the sheets of supporting work undertaken after receipt of this paper. Candidates should refer to this supporting work during the examination.

Supporting studies must be taken into the examination room and must be submitted for external assessment. together with the final examination work. The submission will be assessed as a whole.

At the end of the examination, faster all your work securely together at the top left-hand corner of each

All questions in this paper carry equal marks.

This document consists of 2 printed pages.



2

1 Design using Lettering

Design a logo for a chain of shops selling jewellery. The name of the chain, ON included in your design. In addition show how the logo might look on a shop sign 3 newspaper advertisement.

Illustration and Calligraphy

Either (a) Design the DVD cover for a film entitled BEFORE DAYBREAK, produced by a company named Enigma. You may work on a larger scale, but to the same proportions as a DVD cover.

(b) Using a calligraphic script with which you are familiar, write out the following poem. to be integrated with an illustration and/or a decorative border.

Night Crow

When I saw that clumsy crow Flap from a wasted tree. A shape in the mind rose up: Over the gulfs of dream Flow a tramendous bird Further and further away Into a moonless black Deep in the brain, far back.

Theodore Roethke

3 Fabrio Design

Design a repeat pattern for a sunshade based on research from animal or reptile markings.

4 Fashion Design

Design the costume for a travelling street performer or entertainer, such as a Juggler, an Acrobat or a Magician.

Interior Design

With reference to marine life, design a mosaic for the base of a distinctively shaped swimming pool.

Environmental Design

Design an aviary, based on a hexagonal ground plan, to surround a pond and water cascade. Consider the placing of perches, platforms, trees, shrubs and plants. Show in an artist's impression. how your design will look from one side.

Pennission to reproduce items where third-party owned material protected by copyright is included has been sought and cleaned where possible. Every responsible effort has been made by the publisher (UCLES) to trace copyright holders, but if any items requiring cleanance have unwittingly been included, the publisher will be pleased to make amends at the earliest possible opportunity

University of Combridge International Examinations is part of the Combridge Assessment Group. Combridge Assessment is the brand name of University of Cambridge Local Examinations Syndicate (UCLES), which is itself a department of the University of Cambridge. @ UCLES 2010 0400/02/M/J/HD

DC (NH) 17984/2 @ UCLE 5 2010

[Turn over

AO1	GATHERING, RECORDING, RESEARCH AND INVESTIGATION (a) Investigate and research a variety of appropriate sources (b) Record and analyse information from direct observation and personal experience	20	18
AO2	EXPLORATION AND DEVELOPMENT OF IDEAS (a) Explore a range of visual ideas by manipulating images (b) Show a development of ideas through appropriate processes	20	19
AO3	ORGANISATION AND RELATIONSHIP OF VISUAL ELEMENTS (a) Organise and recognise the relationship of visual elements to contribute to the quality of the idea (b) Express ideas visually and make informed aesthetic judgements	20	20
AO4	SELECTION AND CONTROL OF MATERIALS, MEDIA AND PROCEESSES (a) Show exploration and experimentation with appropriate materials (b) Select and control appropriate media and processes showing clarity of intention	20	20
AO5	PERSONAL VISION AND PRESENTATION (a) Show personal vision and commitment through an interpretative and creative response (b) Present an informed response through personal evaluation, reflection and critical thinking	20	20
	TOTAL MARKS	100	97



2 econdary Resources



Resource: «A series of Dress Design » I like the soft dress and its waves. It is natural and warm. I want mg dress has its shape.



I like ribbons on her

hip. It looks like the

light in the dark.

head is pretty. I want this part to decorate magician's head. It The chameleon has colorful shows power and life. skin and elegant tail. It shows magic. esource, nipic.com

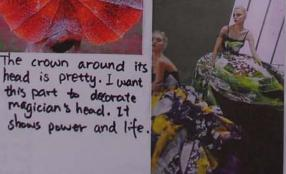


Resource: & The Encycle pedia of animalso I like bat's wings. It can show mystery and darkness. I think it is suitable to decorate magician's



«A series of Dress be «The Encycle Pedia of Hnimals»

Signal I like the face of owls that are pers of magicians. I want to use ropes to form the pattern of owl's faces and composed them in to a laughing tace, which is the best of magician.



LLA series of Dress Designa I like the transparent out shell dress over her inner dress. It inspires me to put a transparent nibbon's shell on my magiciant dress.

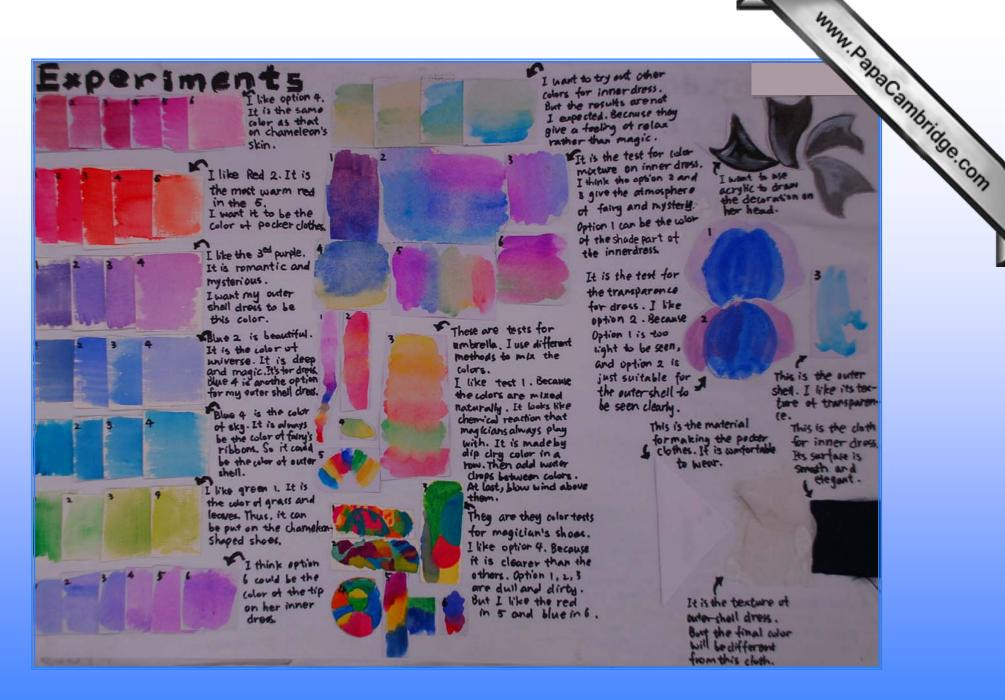


Resource: WWW. 56 Magic. com It inspires me that pocker cards could be in other colors rather than black and white only . I want to paint my magician's clothes into white and purple or black.



Resource: www.wallcoo.com

Her ribbons have similar shape and texture as my magician's outer shell of dress. I like its color and feeling of transparence.



is her stage property. It helps her with puzzling the audience.

Pheervational Study



John Galliano was born in Gibraltar on 28 November 1960. His mother was a Spanish and his father is a Gabriela. He attended Martin's College of Art and Design and graduated in 1984, with a collection inspired by the French Revolution. In 1987 and 1994, he was awarded to be "British Designer of the Year". In 1997, Galliano shared this reward with Alexander McQueen. However, his first show was in 1989, as a part of Paris Fashion Week. In Paris, he lost finance support from Amor, but with the help of Vogue's chief and correspondent at Vanity Fair, finally, he obtained financial backing and high statue in fashion. John became to be the designer of Givenchy in 1995 and was introduced into Christian Dior in 1996.

Galliano is the first British designer, leading French fashion houses. His ideas are

His designs preserve and combine English preciseness and operatic features of eschatological romance. These designs are about a legend of the Century. They have some conclient element and some free closer These designs are creative and mysterious. They the feelings the magicians should give to their audience. I think there are connections between my clothes and his. We tend to present on atmosphere of darkness and mysteries. Our dresses all have ball-shape parts. So I think John Galliano's work can help me.

of-at High Lustern Clothing Line Winter



I need a body proportion for my magician. It helps me to draw the pose of my magician.





Photographs



It is magic lotus lantern I use its bud as the shape of magician's inner dress. But I like the purpleblue color of its blooming flower. So Ireplace the red by using purple -blue,




It is peony. I like its bent edge on the petal. Because it is elegant. I want the edge to be the drape on my inner dress.



Alice, a 19-year -old girl, escapes from her engage ment party and accidentally talls into "Underland" often encounters with a talking rabbit. Here she spee magic animals . foods and people.

The Red Queen's lip is in the shape of redhaut Also her guards are red heart card men. It coincides with my magician's poctor clothes. The movie is about a magic world \$1 think our thomos are similar. We also use purple, blue and red to creat the feeling of monance and mystery. In addition, the movie contains incredible elements, such as large must be have cat. Stue corperter warm, while it and chemoleon and Out to produce majic atmosphere.

AO1	GATHERING, RECORDING, RESEARCH AND INVESTIGATION (a) Investigate and research a variety of appropriate sources (b) Record and analyse information from direct observation and personal experience	20	18
AO2	EXPLORATION AND DEVELOPMENT OF IDEAS (a) Explore a range of visual ideas by manipulating images (b) Show a development of ideas through appropriate processes	20	19
AO3	ORGANISATION AND RELATIONSHIP OF VISUAL ELEMENTS (a) Organise and recognise the relationship of visual elements to contribute to the quality of the idea (b) Express ideas visually and make informed aesthetic judgements	20	18
AO4	SELECTION AND CONTROL OF MATERIALS, MEDIA AND PROCEESSES (a) Show exploration and experimentation with appropriate materials (b) Select and control appropriate media and processes showing clarity of intention	20	18
AO5	PERSONAL VISION AND PRESENTATION (a) Show personal vision and commitment through an interpretative and creative response (b) Present an informed response through personal evaluation, reflection and critical thinking	20	18
	TOTAL MARKS	100	91

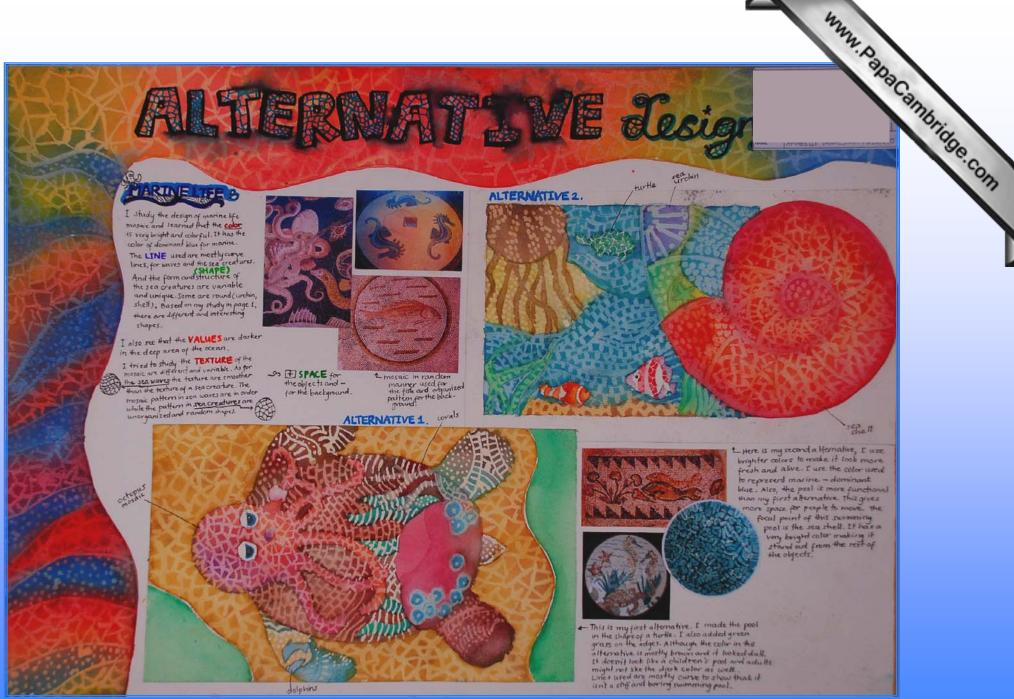




Supporting Work



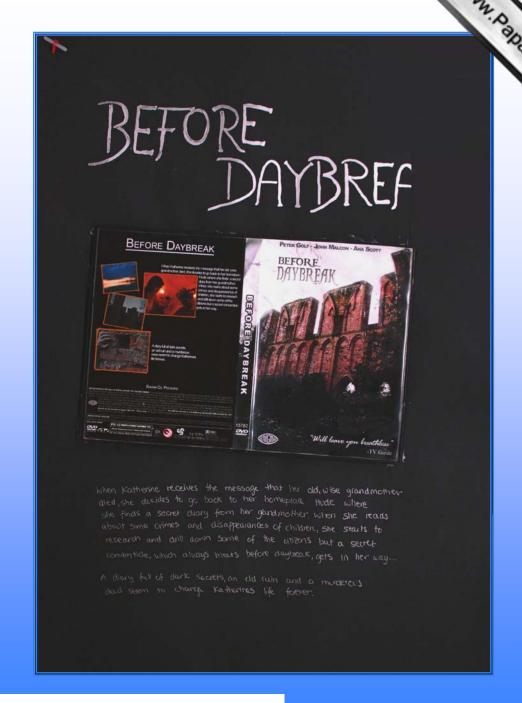
Supporting Work






Supporting Work

AO1	GATHERING, RECORDING, RESEARCH AND INVESTIGATION (a) Investigate and research a variety of appropriate sources (b) Record and analyse information from direct observation and personal experience	20	17
AO2	EXPLORATION AND DEVELOPMENT OF IDEAS (a) Explore a range of visual ideas by manipulating images (b) Show a development of ideas through appropriate processes	20	17
AO3	ORGANISATION AND RELATIONSHIP OF VISUAL ELEMENTS (a) Organise and recognise the relationship of visual elements to contribute to the quality of the idea (b) Express ideas visually and make informed aesthetic judgements	20	17
AO4	SELECTION AND CONTROL OF MATERIALS, MEDIA AND PROCEESSES (a) Show exploration and experimentation with appropriate materials (b) Select and control appropriate media and processes showing clarity of intention	20	18
AO5	PERSONAL VISION AND PRESENTATION (a) Show personal vision and commitment through an interpretative and creative response (b) Present an informed response through personal evaluation, reflection and critical thinking	20	17
	TOTAL MARKS	100	86







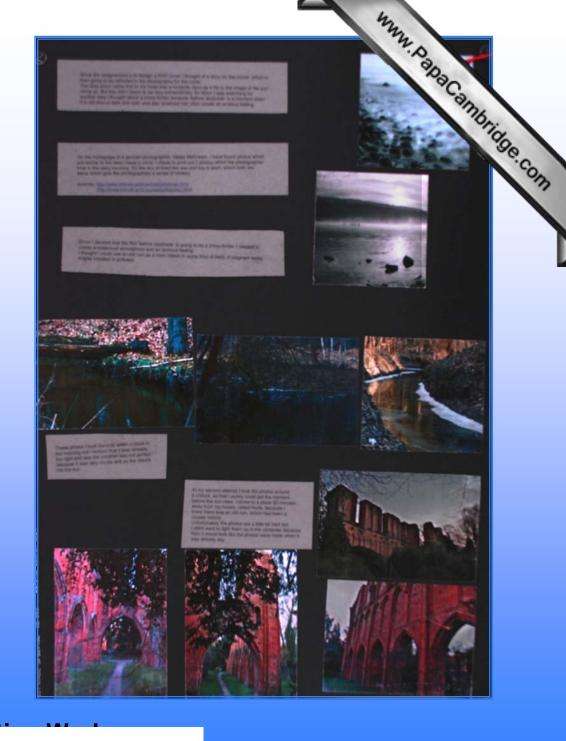
But it's not only important to capture the right moment, you can also associate before daybreak' with a lot of different items. Think about it, what do you do before daybreak? What do other people do?


The first idea which came to my head and really foscinated me was on image of a woman on her way home after a long party night, highness in her hand, messy hair, blurry make up...


Or A taker getting up because he needs to start making the bread

or a business man, in one hand a coffee and in the other hand his suite ase, waiting for his plane at the airport.

I really like making photographies of people because they show so much amorians but this time I chose to work with a building and nature because in my opinion the topic before day break has a lot to allo with nature and what I we about this is that you can really feel the freedom/nature when you have a wide purposed by the freedom/nature when



















colours up so that one can see the achai image dearly and properly but when I worked on photo shop with it beer I made the colours dorker again to that It doesn't look like it was made at day.

The process on the computer:

with the help of photoshop I now areated the real cover. Starting with the normal p I firstofall changed the colours to more dank and put some more contrast into the imag colour of the sky I edited to while/grey which gives the image a different atmosphere


Tristly I made as a DVD cover and added the other half of the cover as a white blank page which is going to be the back sik. Then I added the title BEFORE DAY BREAK simply in black, using

n my opinion fits to the authorsphere because it looks a little when I experienced further with the title, I change

I added the names of actors (made them up) nd put them on the top because on the bottom there was



already the comment. Again I wish the the the site because in every Didcover these is the name of the movie at the side of the DUD box written. Furthermore I added a number as room DUD has its own number and also the logo of DVD Video.









This is the final DVD cover: There are photos from different scenes, like the one with the diary, the dayonak, and two pictos much at the ruin I added text which describes the story and com another Did cover I copied the copyright information



it to more grey, which makes it not looking so ovistanding. Also I changed the seek of Day BREAK which makes it lock more interesting. Then I add Something similar





AO1	GATHERING, RECORDING, RESEARCH AND INVESTIGATION (a) Investigate and research a variety of appropriate sources (b) Record and analyse information from direct observation and personal experience	20	16
AO2	EXPLORATION AND DEVELOPMENT OF IDEAS (a) Explore a range of visual ideas by manipulating images (b) Show a development of ideas through appropriate processes	20	16
AO3	ORGANISATION AND RELATIONSHIP OF VISUAL ELEMENTS (a) Organise and recognise the relationship of visual elements to contribute to the quality of the idea (b) Express ideas visually and make informed aesthetic judgements	20	16
AO4	SELECTION AND CONTROL OF MATERIALS, MEDIA AND PROCEESSES (a) Show exploration and experimentation with appropriate materials (b) Select and control appropriate media and processes showing clarity of intention	20	18
AO5	PERSONAL VISION AND PRESENTATION (a) Show personal vision and commitment through an interpretative and creative response (b) Present an informed response through personal evaluation, reflection and critical thinking	20	18
	TOTAL MARKS	100	84



idge con





Street Performer

For this fashion project I wanted my performers so be very mysterous , as may mind I see the screen performer as an un known and shaidy character.



To the wright are six quick per shares to pepiore a greater wie of tradisonal Arab and African cloths with more casual



To the right I clashed an American sereet look with an ethnic hed vale





expering a von doo .Ekg. marked mee Idea however







To the left I have desired the chariceon in American like sarege bright cribal colours.




I mixed a number of previous ideas in tables of my find concurer I styled to desperate the she differen emittered in this peace.

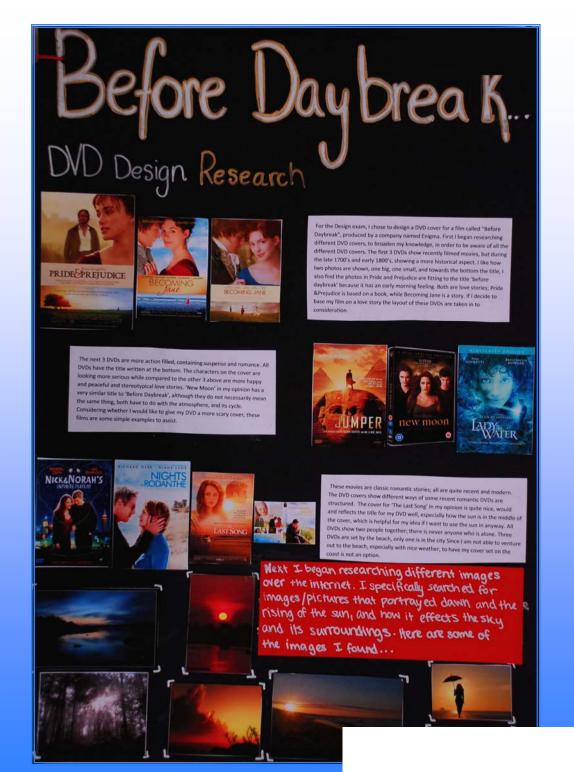


Alles of my Ideas originated from the book "Eshnic Dress" by Frances kennece with explores different Estic caseumes from around the world. The photo where we taken from a chapter of the back that I soudied carrules


Above are two more experimental oprochis, this time focating greatly on an aughthentic African and arab aradisional dress.

AO1	GATHERING, RECORDING, RESEARCH AND INVESTIGATION (a) Investigate and research a variety of appropriate sources (b) Record and analyse information from direct observation and personal experience	20	15
AO2	EXPLORATION AND DEVELOPMENT OF IDEAS (a) Explore a range of visual ideas by manipulating images (b) Show a development of ideas through appropriate processes	20	17
AO3	ORGANISATION AND RELATIONSHIP OF VISUAL ELEMENTS (a) Organise and recognise the relationship of visual elements to contribute to the quality of the idea (b) Express ideas visually and make informed aesthetic judgements	20	17
AO4	SELECTION AND CONTROL OF MATERIALS, MEDIA AND PROCEESSES (a) Show exploration and experimentation with appropriate materials (b) Select and control appropriate media and processes showing clarity of intention	20	17
AO5	PERSONAL VISION AND PRESENTATION (a) Show personal vision and commitment through an interpretative and creative response (b) Present an informed response through personal evaluation, reflection and critical thinking	20	17
	TOTAL MARKS	100	83





PapaCambridge.com



SapaCambridge.c.



AO1	GATHERING, RECORDING, RESEARCH AND INVESTIGATION (a) Investigate and research a variety of appropriate sources (b) Record and analyse information from direct observation and personal experience	20	16
AO2	EXPLORATION AND DEVELOPMENT OF IDEAS (a) Explore a range of visual ideas by manipulating images (b) Show a development of ideas through appropriate processes	20	16
AO3	ORGANISATION AND RELATIONSHIP OF VISUAL ELEMENTS (a) Organise and recognise the relationship of visual elements to contribute to the quality of the idea (b) Express ideas visually and make informed aesthetic judgements	20	16
AO4	SELECTION AND CONTROL OF MATERIALS, MEDIA AND PROCEESSES (a) Show exploration and experimentation with appropriate materials (b) Select and control appropriate media and processes showing clarity of intention	20	16
AO5	PERSONAL VISION AND PRESENTATION (a) Show personal vision and commitment through an interpretative and creative response (b) Present an informed response through personal evaluation, reflection and critical thinking	20	16
	TOTAL MARKS	100	80







Cupporting Work

www.PapaCambridge.com

Supporting Work

AO1	GATHERING, RECORDING, RESEARCH AND INVESTIGATION (a) Investigate and research a variety of appropriate sources (b) Record and analyse information from direct observation and personal experience	20	13
AO2	EXPLORATION AND DEVELOPMENT OF IDEAS (a) Explore a range of visual ideas by manipulating images (b) Show a development of ideas through appropriate processes	20	14
AO3	ORGANISATION AND RELATIONSHIP OF VISUAL ELEMENTS (a) Organise and recognise the relationship of visual elements to contribute to the quality of the idea (b) Express ideas visually and make informed aesthetic judgements	20	16
AO4	SELECTION AND CONTROL OF MATERIALS, MEDIA AND PROCEESSES (a) Show exploration and experimentation with appropriate materials (b) Select and control appropriate media and processes showing clarity of intention	20	15
AO5	PERSONAL VISION AND PRESENTATION (a) Show personal vision and commitment through an interpretative and creative response (b) Present an informed response through personal evaluation, reflection and critical thinking	20	16
	TOTAL MARKS	100	74






Supporting Work


Standard 71

AO1	GATHERING, RECORDING, RESEARCH AND INVESTIGATION (a) Investigate and research a variety of appropriate sources (b) Record and analyse information from direct observation and personal experience	20	13
AO2	EXPLORATION AND DEVELOPMENT OF IDEAS (a) Explore a range of visual ideas by manipulating images (b) Show a development of ideas through appropriate processes	20	14
AO3	ORGANISATION AND RELATIONSHIP OF VISUAL ELEMENTS (a) Organise and recognise the relationship of visual elements to contribute to the quality of the idea (b) Express ideas visually and make informed aesthetic judgements	20	14
AO4	SELECTION AND CONTROL OF MATERIALS, MEDIA AND PROCEESSES (a) Show exploration and experimentation with appropriate materials (b) Select and control appropriate media and processes showing clarity of intention	20	15
AO5	PERSONAL VISION AND PRESENTATION (a) Show personal vision and commitment through an interpretative and creative response (b) Present an informed response through personal evaluation, reflection and critical thinking	20	15
	TOTAL MARKS	100	71





Supporting Work



Supporting Work


Standard 69

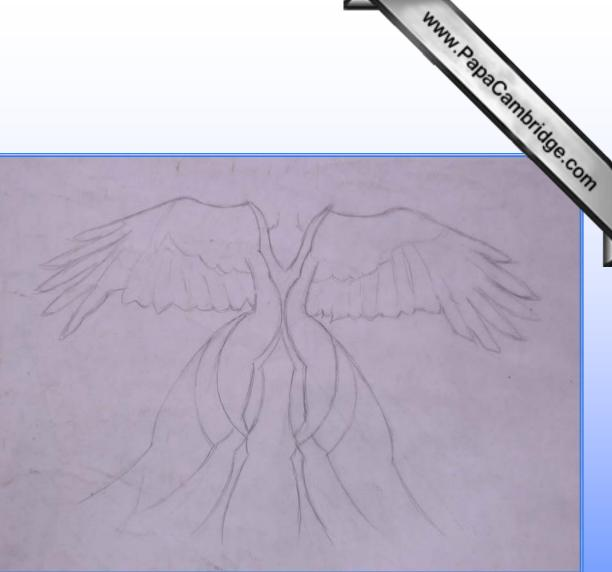
		_	_
AO1	GATHERING, RECORDING, RESEARCH AND INVESTIGATION (a) Investigate and research a variety of appropriate sources (b) Record and analyse information from direct observation and personal experience	20	14
AO2	EXPLORATION AND DEVELOPMENT OF IDEAS (a) Explore a range of visual ideas by manipulating images (b) Show a development of ideas through appropriate processes	20	13
AO3	ORGANISATION AND RELATIONSHIP OF VISUAL ELEMENTS (a) Organise and recognise the relationship of visual elements to contribute to the quality of the idea (b) Express ideas visually and make informed aesthetic judgements	20	14
AO4	SELECTION AND CONTROL OF MATERIALS, MEDIA AND PROCEESSES (a) Show exploration and experimentation with appropriate materials (b) Select and control appropriate media and processes showing clarity of intention	20	14
AO5	PERSONAL VISION AND PRESENTATION (a) Show personal vision and commitment through an interpretative and creative response (b) Present an informed response through personal evaluation, reflection and critical thinking	20	14
	TOTAL MARKS	100	69





Supporting Work





Supporting Work

AO1	GATHERING, RECORDING, RESEARCH AND INVESTIGATION (a) Investigate and research a variety of appropriate sources (b) Record and analyse information from direct observation and personal experience	20	12
AO2	EXPLORATION AND DEVELOPMENT OF IDEAS (a) Explore a range of visual ideas by manipulating images (b) Show a development of ideas through appropriate processes	20	11
AO3	ORGANISATION AND RELATIONSHIP OF VISUAL ELEMENTS (a) Organise and recognise the relationship of visual elements to contribute to the quality of the idea (b) Express ideas visually and make informed aesthetic judgements	20	13
AO4	SELECTION AND CONTROL OF MATERIALS, MEDIA AND PROCEESSES (a) Show exploration and experimentation with appropriate materials (b) Select and control appropriate media and processes showing clarity of intention	20	13
AO5	PERSONAL VISION AND PRESENTATION (a) Show personal vision and commitment through an interpretative and creative response (b) Present an informed response through personal evaluation, reflection and critical thinking	20	13
	TOTAL MARKS	100	62





This is the logo for UESR, I think this logo is good in design. The real means passion, revolution. the siddle and the hummer means workers.

found on www. google.com.



This lays is different from some normal lago.

It's complicated in shape and colour,
found on vivine google.com



The allust fore, it shows the texture of silver.

found on www.google.com.



The silver rings, this pateurs character texture of the rathed silver, it can other me the prinary image of the necklace.

found on www. google.com.

Experiment:

Acrylia,













The silver areas, it offers me the deat drape of cross needed in my final cultume found on www.google.com.



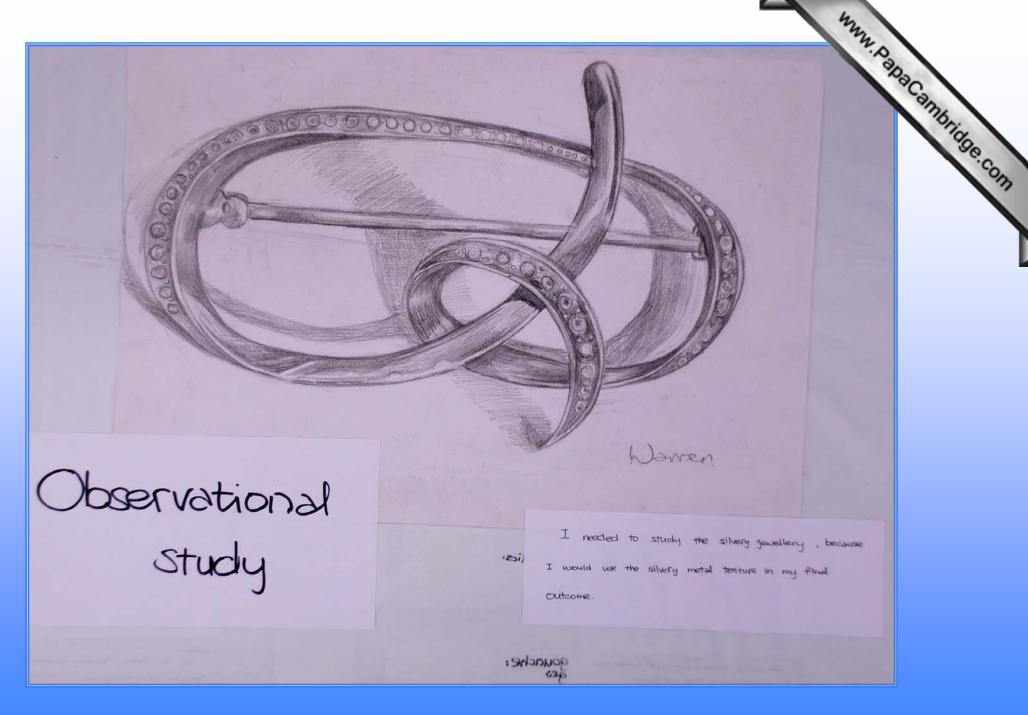
A variety of platinum jowerleny, it apas me tots of kinds of a jowellony with different shape.

found on www. google.com.



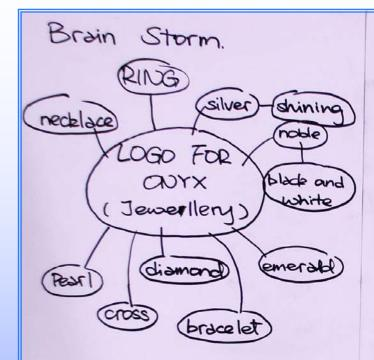
A logo for tamore Jawalery company found on when google com.

DES



Supporting Work

WWW. Papa Cambridge Com



Theme

I want to link the shape of "ONYX" and the shape of jewelry together to form my logo. "O" shape is similar to the shape of necklace, "O" shape is like the shape of the cross. The "NY" between "O" and "X" can be designed as the linkage of the jewelry. The jewelry is shinning silvery color, surrounded by a black background. The silvery color means the noble, high price of the jewelry, the black background emphasize the shining surface of the jewelry, the nobleness of jewelry. Also, the black background gives people the mysterious feeling.

ARTIST

(Jorran

Wassily Wassilyevich Kandinsky was a Russian painter, and art theorist. He is credited with painting the first modern abstract works.

Born in Moscow, Kandinsky spent his childhood in Odessa. He entplied at the University of Moscow and chose to study law and economics. Quitesuccessful in his profession — he was offered a professorship (chair of Roman Law) at the University of Dorpat — he started painting studies (life-drawing, sketching and anatomy) at the age of 30. He died at Neutlly-sur-Seine in 1944.


I studied Kandinsky because he converted the complicated image into basic, simple ones with lines and curves, although these image means nothing in his later works. It's similar to my basic idea to design logo, using simple images to express the complicated events, with lines and curves. Even at last, you can't recognize what the logo means originally, but I am trying to avoid such situation.



Wassily Kandinsky - Composition VIII - 1923 - oil on convas-

Exemplar 59

AO1	GATHERING, RECORDING, RESEARCH AND INVESTIGATION (a) Investigate and research a variety of appropriate sources (b) Record and analyse information from direct observation and personal experience	20	8
AO2	EXPLORATION AND DEVELOPMENT OF IDEAS (a) Explore a range of visual ideas by manipulating images (b) Show a development of ideas through appropriate processes	20	12
AO3	ORGANISATION AND RELATIONSHIP OF VISUAL ELEMENTS (a) Organise and recognise the relationship of visual elements to contribute to the quality of the idea (b) Express ideas visually and make informed aesthetic judgements	20	13
AO4	SELECTION AND CONTROL OF MATERIALS, MEDIA AND PROCEESSES (a) Show exploration and experimentation with appropriate materials (b) Select and control appropriate media and processes showing clarity of intention	20	12
AO5	PERSONAL VISION AND PRESENTATION (a) Show personal vision and commitment through an interpretative and creative response (b) Present an informed response through personal evaluation, reflection and critical thinking	20	14
	TOTAL MARKS	100	59



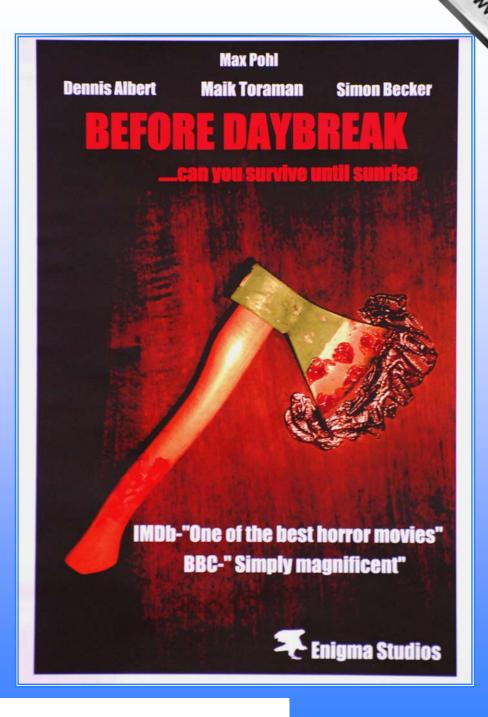




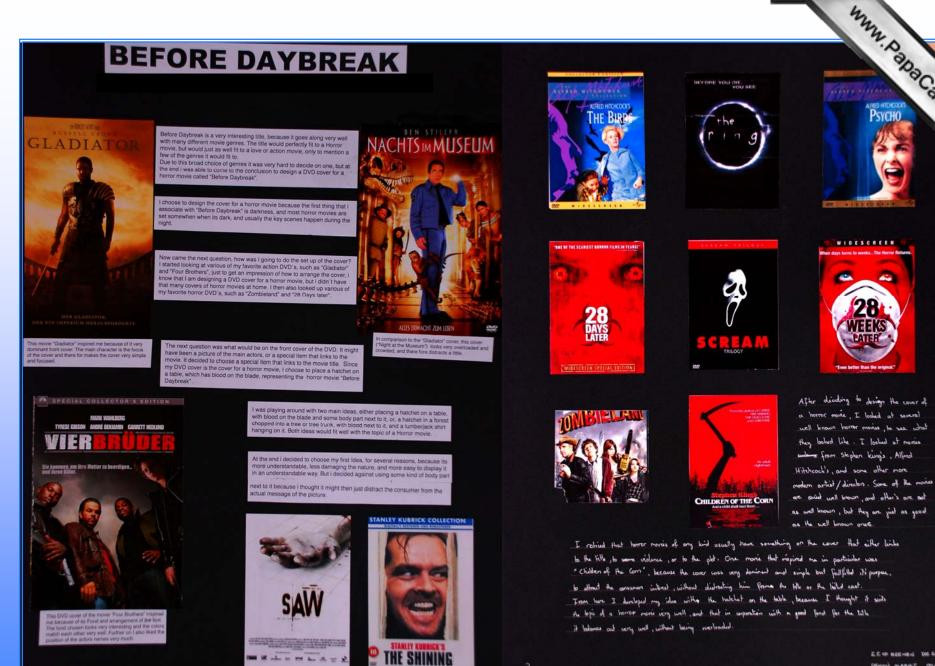


Exemplar 58

AO1	GATHERING, RECORDING, RESEARCH AND INVESTIGATION (a) Investigate and research a variety of appropriate sources (b) Record and analyse information from direct observation and personal experience	20	11
AO2	EXPLORATION AND DEVELOPMENT OF IDEAS (a) Explore a range of visual ideas by manipulating images (b) Show a development of ideas through appropriate processes	20	12
AO3	ORGANISATION AND RELATIONSHIP OF VISUAL ELEMENTS (a) Organise and recognise the relationship of visual elements to contribute to the quality of the idea (b) Express ideas visually and make informed aesthetic judgements	20	12
AO4	SELECTION AND CONTROL OF MATERIALS, MEDIA AND PROCEESSES (a) Show exploration and experimentation with appropriate materials (b) Select and control appropriate media and processes showing clarity of intention	20	12
AO5	PERSONAL VISION AND PRESENTATION (a) Show personal vision and commitment through an interpretative and creative response (b) Present an informed response through personal evaluation, reflection and critical thinking	20	11
	TOTAL MARKS	100	58



www.PapaCambridge.com



E.S. OF BEENEN DE 320 DEMNIE ALBERT CO.S.T.






First I took pictures of only the hatchet lying on my kitchen table, to see from which angle it would fit best, which light adjustments I still need to do and how was going to fit the title best on the dvd cover.














My "final piece" is a result of a long and calcusive development of various different ideas. I choose to make the cover for a horror movie because I thought that It would fit the little (3 after Daybreah) very well , and I wanted to move away from the owner's and love stories that most people would associate the title with. After toling several picture of the totalet on the table from all differed angles , soon's, and constantly during the lightney, I chose one picture, the one that I Whe the most and whiled it. I used a wabsite earlied wow. picail. com to extit the lightning and contrast of the jiture and later added the title and the graducer, and the east to the

I dose to use a hablet in my picture because I shought that it is some a very threating and scary weapon, that many people associate with something but scary, borrible, or a borner more. Obviously I added the blood to the picture to show and make it more donois that the topic & forth of the DVD is horror.


I doe this food because I thought that it fits very well to the dominant cover of the habitet lying on the table. The title and fond of the more " four Brothers" inspired one to many because I thought that it sculled the pitture on the easer very well. I show a similar food that balanced out with the balance on the second cover, and I choose the colour red and while because they booked very good together.


I then decided to add more comments of the International Movie Dota base and BBC on the over to make it look more authoritie. Tro loved " Evigna" into " Evigna Studies" to nature it sound more like a movie producy

Ter time, configured 22 220 DENN'S PLACET COLS

AO1	GATHERING, RECORDING, RESEARCH AND INVESTIGATION (a) Investigate and research a variety of appropriate sources (b) Record and analyse information from direct observation and personal experience	20	11
AO2	EXPLORATION AND DEVELOPMENT OF IDEAS (a) Explore a range of visual ideas by manipulating images (b) Show a development of ideas through appropriate processes	20	11
AO3	ORGANISATION AND RELATIONSHIP OF VISUAL ELEMENTS (a) Organise and recognise the relationship of visual elements to contribute to the quality of the idea (b) Express ideas visually and make informed aesthetic judgements	20	9
AO4	SELECTION AND CONTROL OF MATERIALS, MEDIA AND PROCEESSES (a) Show exploration and experimentation with appropriate materials (b) Select and control appropriate media and processes showing clarity of intention	20	11
AO5	PERSONAL VISION AND PRESENTATION (a) Show personal vision and commitment through an interpretative and creative response (b) Present an informed response through personal evaluation, reflection and critical thinking	20	10
	TOTAL MARKS	100	52








AO1	GATHERING, RECORDING, RESEARCH AND INVESTIGATION (a) Investigate and research a variety of appropriate sources (b) Record and analyse information from direct observation and personal experience	20	9
AO2	EXPLORATION AND DEVELOPMENT OF IDEAS (a) Explore a range of visual ideas by manipulating images (b) Show a development of ideas through appropriate processes	20	9
AO3	ORGANISATION AND RELATIONSHIP OF VISUAL ELEMENTS (a) Organise and recognise the relationship of visual elements to contribute to the quality of the idea (b) Express ideas visually and make informed aesthetic judgements	20	11
AO4	SELECTION AND CONTROL OF MATERIALS, MEDIA AND PROCEESSES (a) Show exploration and experimentation with appropriate materials (b) Select and control appropriate media and processes showing clarity of intention	20	10
AO5	PERSONAL VISION AND PRESENTATION (a) Show personal vision and commitment through an interpretative and creative response (b) Present an informed response through personal evaluation, reflection and critical thinking	20	10
	TOTAL MARKS	100	51



idge com




Supporting Work



Supporting Work

AO1	GATHERING, RECORDING, RESEARCH AND INVESTIGATION (a) Investigate and research a variety of appropriate sources (b) Record and analyse information from direct observation and personal experience	20	9
AO2	EXPLORATION AND DEVELOPMENT OF IDEAS (a) Explore a range of visual ideas by manipulating images (b) Show a development of ideas through appropriate processes	20	9
AO3	ORGANISATION AND RELATIONSHIP OF VISUAL ELEMENTS (a) Organise and recognise the relationship of visual elements to contribute to the quality of the idea (b) Express ideas visually and make informed aesthetic judgements	20	10
AO4	SELECTION AND CONTROL OF MATERIALS, MEDIA AND PROCEESSES (a) Show exploration and experimentation with appropriate materials (b) Select and control appropriate media and processes showing clarity of intention	20	10
AO5	PERSONAL VISION AND PRESENTATION (a) Show personal vision and commitment through an interpretative and creative response (b) Present an informed response through personal evaluation, reflection and critical thinking	20	11
	TOTAL MARKS	100	49

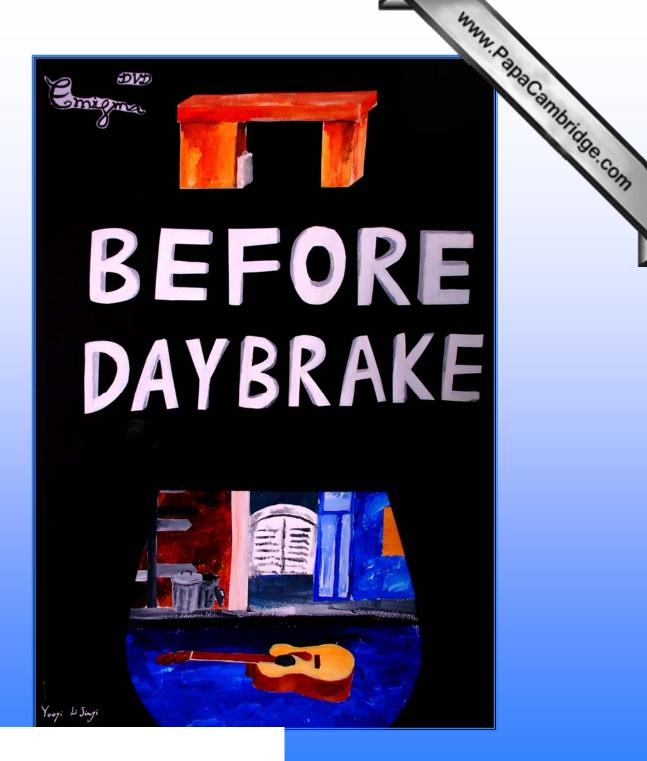


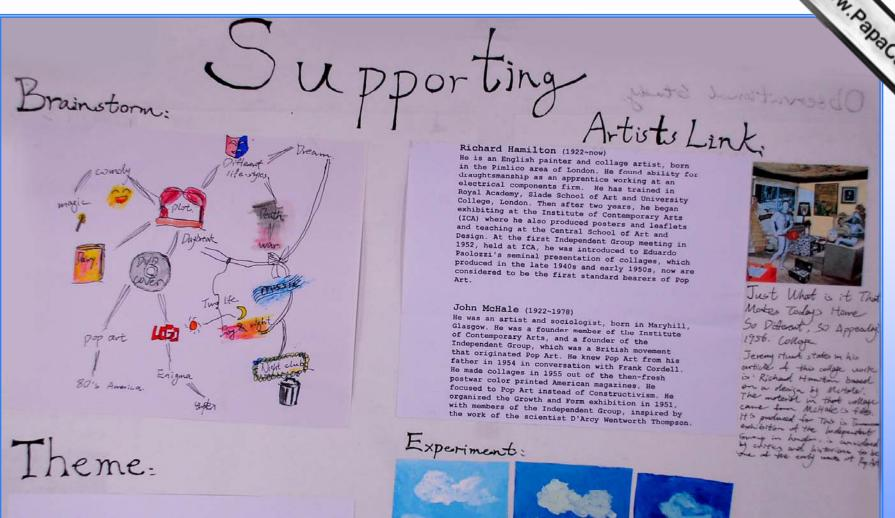


Supporting Work

Exemplar 41

AO1	GATHERING, RECORDING, RESEARCH AND INVESTIGATION (a) Investigate and research a variety of appropriate sources (b) Record and analyse information from direct observation and personal experience	20	8
AO2	EXPLORATION AND DEVELOPMENT OF IDEAS (a) Explore a range of visual ideas by manipulating images (b) Show a development of ideas through appropriate processes	20	8
AO3	ORGANISATION AND RELATIONSHIP OF VISUAL ELEMENTS (a) Organise and recognise the relationship of visual elements to contribute to the quality of the idea (b) Express ideas visually and make informed aesthetic judgements	20	8
AO4	SELECTION AND CONTROL OF MATERIALS, MEDIA AND PROCEESSES (a) Show exploration and experimentation with appropriate materials (b) Select and control appropriate media and processes showing clarity of intention	20	8
AO5	PERSONAL VISION AND PRESENTATION (a) Show personal vision and commitment through an interpretative and creative response (b) Present an informed response through personal evaluation, reflection and critical thinking	20	9
	TOTAL MARKS	100	41






The film-Sefore Daybreak- is a story about a man who works in a office during the day and performs in a night club at night. He doesn't like the day life style, hate pressures; the role of a singer can help him to relieve that feeling. I'd like to show this feeling with Pop Art: it will look like an 80's poster. The company "Enigme", I decided to give it a complex logo, the logo is absolutely in the Pop Art style. The final outcome will have 3 layers, the bottom is the outside socia of the night club, than I'll add a black background and make the core-shape light effect. Finally I'll add the title, ago and the office desk on the top layer, I want to show the difference between the two life-styles, and let people have a strong feeling.

Emigma kp.

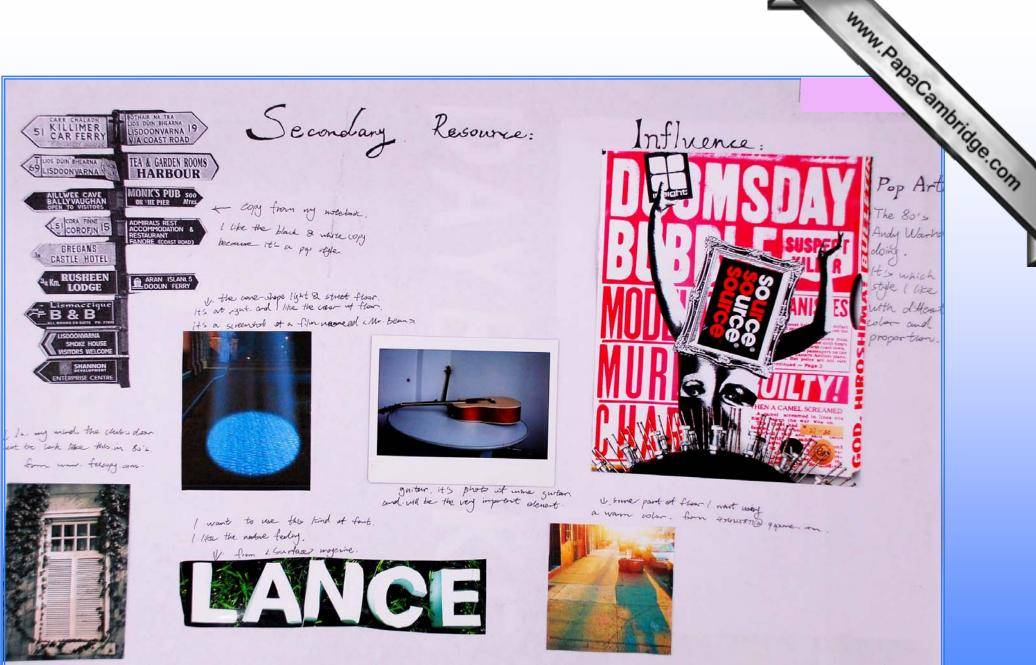
The & Cop to the by At stope, but like I P Too


Andy Warhola Com The @ sty is the top that style toll like to use the color is very boundered and

Supporting Work



Supporting Work






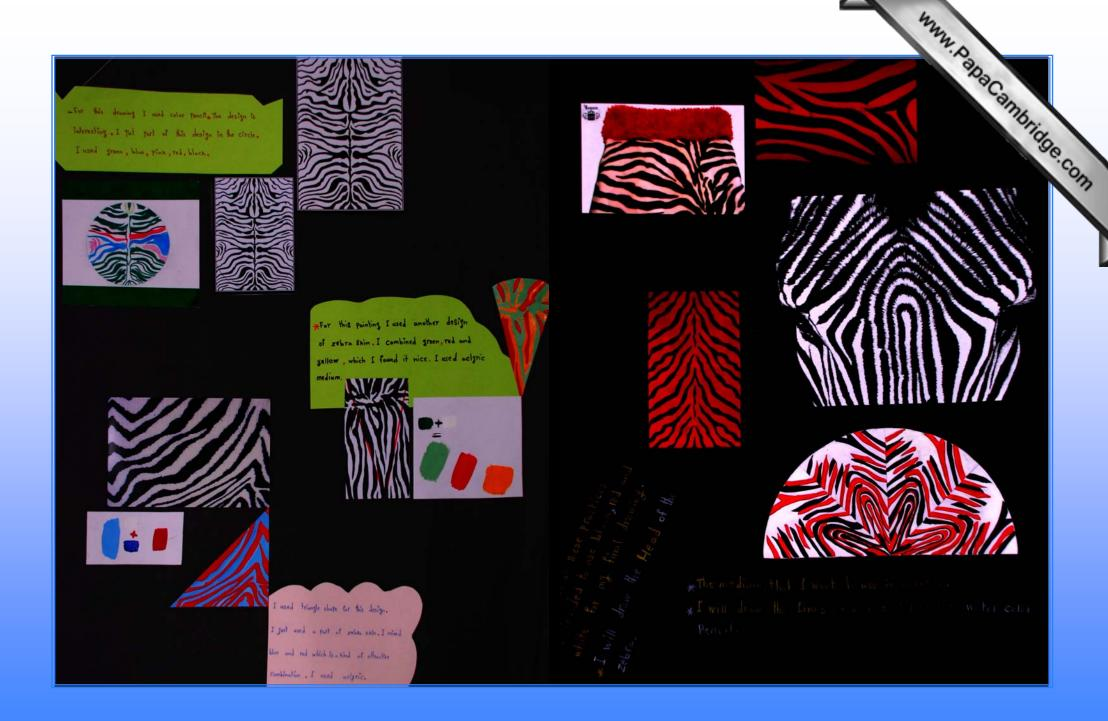
WWW. Papa Cambridge.com

Exemplar 40

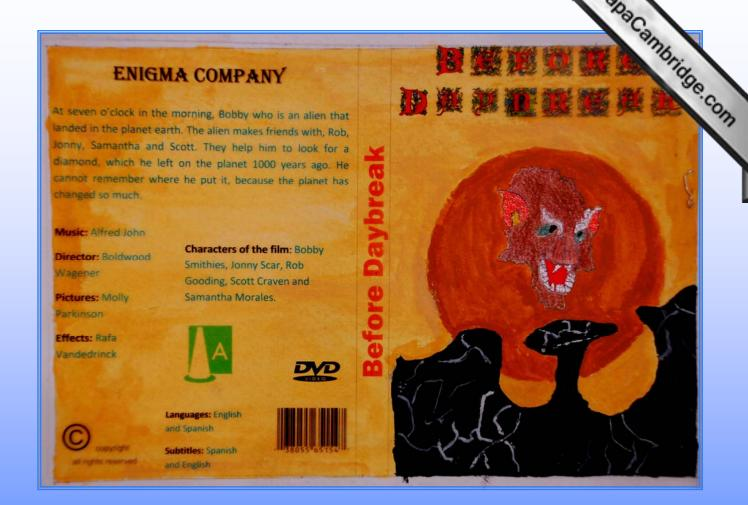
AO1	GATHERING, RECORDING, RESEARCH AND INVESTIGATION (a) Investigate and research a variety of appropriate sources (b) Record and analyse information from direct observation and personal experience	20	8
AO2	EXPLORATION AND DEVELOPMENT OF IDEAS (a) Explore a range of visual ideas by manipulating images (b) Show a development of ideas through appropriate processes	20	9
AO3	ORGANISATION AND RELATIONSHIP OF VISUAL ELEMENTS (a) Organise and recognise the relationship of visual elements to contribute to the quality of the idea (b) Express ideas visually and make informed aesthetic judgements	20	7
AO4	SELECTION AND CONTROL OF MATERIALS, MEDIA AND PROCEESSES (a) Show exploration and experimentation with appropriate materials (b) Select and control appropriate media and processes showing clarity of intention	20	8
AO5	PERSONAL VISION AND PRESENTATION (a) Show personal vision and commitment through an interpretative and creative response (b) Present an informed response through personal evaluation, reflection and critical thinking	20	8
	TOTAL MARKS	100	40








AO1	GATHERING, RECORDING, RESEARCH AND INVESTIGATION (a) Investigate and research a variety of appropriate sources (b) Record and analyse information from direct observation and personal experience	20	4
AO2	EXPLORATION AND DEVELOPMENT OF IDEAS (a) Explore a range of visual ideas by manipulating images (b) Show a development of ideas through appropriate processes	20	4
AO3	ORGANISATION AND RELATIONSHIP OF VISUAL ELEMENTS (a) Organise and recognise the relationship of visual elements to contribute to the quality of the idea (b) Express ideas visually and make informed aesthetic judgements	20	9
AO4	SELECTION AND CONTROL OF MATERIALS, MEDIA AND PROCEESSES (a) Show exploration and experimentation with appropriate materials (b) Select and control appropriate media and processes showing clarity of intention	20	8
AO5	PERSONAL VISION AND PRESENTATION (a) Show personal vision and commitment through an interpretative and creative response (b) Present an informed response through personal evaluation, reflection and critical thinking	20	8
	TOTAL MARKS	100	33




WWW. Papa Cambridge.com



AO1	GATHERING, RECORDING, RESEARCH AND INVESTIGATION (a) Investigate and research a variety of appropriate sources (b) Record and analyse information from direct observation and personal experience	20	4
AO2	EXPLORATION AND DEVELOPMENT OF IDEAS (a) Explore a range of visual ideas by manipulating images (b) Show a development of ideas through appropriate processes	20	7
AO3	ORGANISATION AND RELATIONSHIP OF VISUAL ELEMENTS (a) Organise and recognise the relationship of visual elements to contribute to the quality of the idea (b) Express ideas visually and make informed aesthetic judgements	20	7
AO4	SELECTION AND CONTROL OF MATERIALS, MEDIA AND PROCEESSES (a) Show exploration and experimentation with appropriate materials (b) Select and control appropriate media and processes showing clarity of intention	20	7
AO5	PERSONAL VISION AND PRESENTATION (a) Show personal vision and commitment through an interpretative and creative response (b) Present an informed response through personal evaluation, reflection and critical thinking	20	6
	TOTAL MARKS	100	31

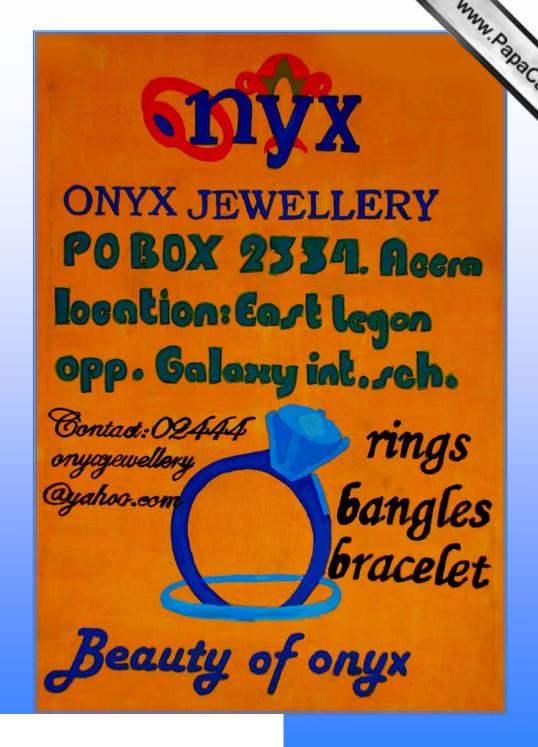


Supporting Work





AO1	GATHERING, RECORDING, RESEARCH AND INVESTIGATION (a) Investigate and research a variety of appropriate sources	20	2
	(b) Record and analyse information from direct observation and personal experience		
AO2	EXPLORATION AND DEVELOPMENT OF IDEAS (a) Explore a range of visual ideas by manipulating images (b) Show a development of ideas through appropriate processes	20	5
AO3	ORGANISATION AND RELATIONSHIP OF VISUAL ELEMENTS (a) Organise and recognise the relationship of visual elements to contribute to the quality of the idea (b) Express ideas visually and make informed aesthetic judgements	20	9
AO4	SELECTION AND CONTROL OF MATERIALS, MEDIA AND PROCEESSES (a) Show exploration and experimentation with appropriate materials (b) Select and control appropriate media and processes showing clarity of intention	20	7
AO5	PERSONAL VISION AND PRESENTATION (a) Show personal vision and commitment through an interpretative and creative response (b) Present an informed response through personal evaluation, reflection and critical thinking	20	7
	TOTAL MARKS	100	30



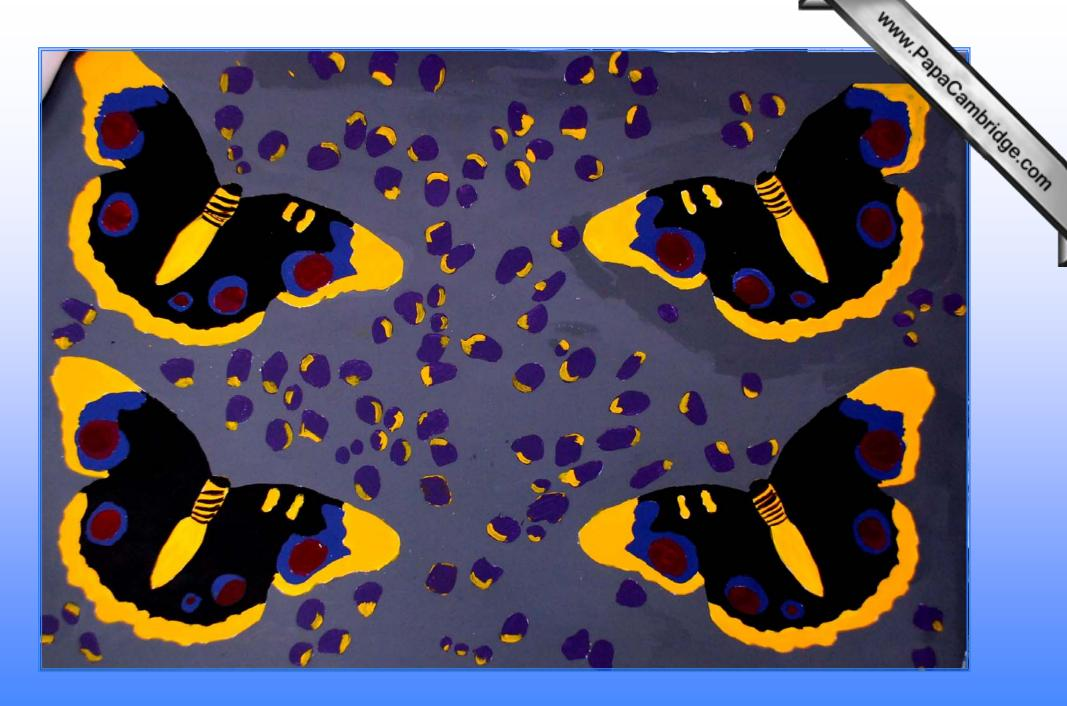




Supporting Work

AO1	GATHERING, RECORDING, RESEARCH AND INVESTIGATION (a) Investigate and research a variety of appropriate sources (b) Record and analyse information from direct observation and personal experience	20	1
AO2	EXPLORATION AND DEVELOPMENT OF IDEAS (a) Explore a range of visual ideas by manipulating images (b) Show a development of ideas through appropriate processes	20	4
AO3	ORGANISATION AND RELATIONSHIP OF VISUAL ELEMENTS (a) Organise and recognise the relationship of visual elements to contribute to the quality of the idea (b) Express ideas visually and make informed aesthetic judgements	20	5
AO4	SELECTION AND CONTROL OF MATERIALS, MEDIA AND PROCEESSES (a) Show exploration and experimentation with appropriate materials (b) Select and control appropriate media and processes showing clarity of intention	20	5
AO5	PERSONAL VISION AND PRESENTATION (a) Show personal vision and commitment through an interpretative and creative response (b) Present an informed response through personal evaluation, reflection and critical thinking	20	5
	TOTAL MARKS	100	20





Supporting Work



