


0400 IGCSE Art and Design

Paper 4: Coursework Assignment

Standards and Exemplar June 2010


AO1	GATHERING, RECORDING, RESEARCH AND INVESTIGATION (a) Investigate and research a variety of appropriate sources (b) Record and analyse information from direct observation and personal experience	20	19
AO2	EXPLORATION AND DEVELOPMENT OF IDEAS (a) Explore a range of visual ideas by manipulating images (b) Show a development of ideas through appropriate processes	20	19
AO3	ORGANISATION AND RELATIONSHIP OF VISUAL ELEMENTS (a) Organise and recognise the relationship of visual elements to contribute to the quality of the idea (b) Express ideas visually and make informed aesthetic judgements	20	20
AO4	SELECTION AND CONTROL OF MATERIALS, MEDIA AND PROCEESSES (a) Show exploration and experimentation with appropriate materials (b) Select and control appropriate media and processes showing clarity of intention	20	20
AO5	PERSONAL VISION AND PRESENTATION (a) Show personal vision and commitment through an interpretative and creative response (b) Present an informed response through personal evaluation, reflection and critical thinking	20	19
TOTAL MARKS		100	97



HE INSPRATION OF "SCREAM" FIRST CAME FROM THE PAINTING "THE SCREAM" BY EDYARD MUNCH; IN HIS PAINTING MUNCH DESCRIBES A SUBBEN FEELING OF ANXIETY AND A SCREAM RINGLING IN HIS HEAD WHAT MADE HIM FEEL THIS WAY? WHAT NELL SIME ONE FEEL THIS DAY ? DO I FEEL THIS WAY! WHAT MALES WE ELEL THIS WAY? THE HRPLESS WESS, THE FRUSTAMTION , THE CONFUSION AM I SCREAMING?

HE MISTREATING OF OTHER PEOPLE IS VERY EVIDENT IN THE UFE OF A TEENAGER, PEOPLE ARE OFTEN PHYSICALLY INJURED OR LEAVING DEEPER SCARS, ENOTIONALLY, EMOTIONAL EXPLOITATION BY MEANS OF RADGING OR TEASING OF PHYSICAL BY INJURING SOMEONE IS ONE TRING THAT PERPLEXES ME, WHY DO PEOPLE DO THIS? WHAT DO PEOPLE CHING DO THEY CHE SETTER ABOUT THEMSELVES! DOES IT MAKE THEM FEEL STRONGER? OR ARE THEY HIBING THEIR TRUE INNER SEKE? I THINK THAT PEOPLE WHO ENGRACE IN EXPLOITATION ARE THOSE WHO CONSIDER THEMSELVES ABOVE OTHERS AND MAY BE JELF-CENTERED. THEY MAY BE GOOD AT SPORTS, THEY MAY HAVE GOOD LOOKS BUT WHY DO THEY CARE HOW SOMEONE FLITE IS DRESSED? WHY DO THEY CARE IF SOMEONE LIKES TO BE SOMETHING THEY DON'T? MAN BO THEY CARE AND THINK THAT SOMEONE IS MOMER THAN THEN SEATH BRAUSE THEY ME DIPPERENT?


UNNAMED - EVAN SHEDARD
Shapard is a voice which position with
the training strang made in be '01. It disable
that training strang made in be '01. It disable
that the beauth training to letter shown come
that with the beauth the made. The manufacture of the act of the made that the manufacture that
the straining of which the beauth of the
training of a which is the space of the
training of the beauth that the straining of the st



THE SCHEAM'- EDWARD HUNCH [HADAL Jim Tollong . LOW]

Edward Hunch was an expressional planter allow during the 19th 20th continue in Humanian the settings of major and exhaustion which lead on the sense of an infant. Send on the sense of an infant. Send on the sense of an infant. resonant on these petrops we not know, the short ord my spifes the pushed movement with the short order to past to present a south a site to past to present a south as the short order to the south and the short of the south and the south as the south as

OBSERVATION STUDY



Bon are very fercious animals with most human faving them. Though created which may start with or tool to a scream can be studied in the percention of a human echan they see an animal such as the from recovering it admit he astrocks. I made this live while broads shortming may impact and finding different countries to so recurre, but finally this is not related to my finally this is not related to my finally



Fear, helpless ress, confusion may all also lead to a scream as they am emotions which show the discompost of a humans




ally knowpled with one.

Anger, frustration and anxiety shas the external or internal conflict going on in a human. It is difficult to fight such emotions it so these may lead to a scream.



Laugust of a print. The rick a con ring, storeings a sprinced lower signification



because of Heir money and popularity. But there are also these rockstars who may use their music as a way of robelling against society & their su music as a way of robelling against society & their su music as a way of robelling against society & their su meanifications. Micheal Tackson was a great example, he tried to be different but excellentated his seedy and thus eventually killed himself. Such singers in trigue me, what is the

entually killed himself. Such singers whigh me, what is the true purpose tehind their music? What emotions are

they trying to express? Anger, fear, anxiety, frustration...

Thus I decided to show a singing reckstor with mencing which signify his rebellion against his body & the norms of society. Does his masic, reflect his true inner self? And is he on a path of self destruction?





Esperancestrations of a second contract of a second

Apper - ring I maked - the spokes which were first the spokes which were first the state of the spokes are stated to the spokes are spokes and spokes are spokes and spokes are spokes are spokes and spokes are spokes are

Sherch of a fit using three colours of chancoal.

SILK-SCREEN PRINT




Stipling wing pett tip pens

microha marken

Alternate fore in the colours but as consus danc in the Stipling frame, the transmit



These faces represent my emotions about remains social pretiums. Here wing using two colours, face I should be a latest desired a solve desired to be also decided not lock like it subaning so the has coal made which showed my true emotions.



I peds are very technology which in today would is remy important. I understand right muc. I have it have to represent musics will is an important post of life the importance by technology but sometimed great to may be beauth Though 9 enjoy music, showing manitus recentered and other hims can be fedical on me I that I consider it as a social

www.PapaCambridge.com

do the group of people with whom I'm dealing him with, differentiate between their briefs & others ? The style of dreamy inhursts, way of talking "what? why is their way of thinking considered so important & to escape their criticism, why do 9 do as they do? social prestures are created by this which can be washings. It is essential to fit in, to behave in a ponticular way to belong to society to lead a "nounced life." But then again, is my life nounced? I no larger am. what I truly am. The every one weating a must? the I wearing a mast? and the I chance silk scener por printing to express my feeling as it allows me to use various colour 2 repetitive symbols which belos me sogning to my true inven self I supress the confiden I'm facing.


have represents


impourance of this and to make the make the mine are are


lock at myself from



ANOV Whates Darval subjects . Northpress.com] hady hawhol, an American pop actist alive in the 20th Century was harmous for his prints. He used the silk sureen technique prints. He used the silk surven technique belows vely and north such as this ame very formally as the different colours in the ane especially as the different colour schemes lack like blooked is studying the different layers of their very tennolis character. And thus I their delite to use the silk screen medium trying to study my own character and the elements that affect it.



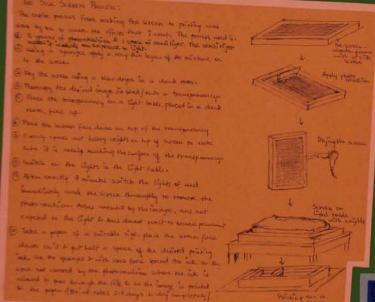






Here the repetition of the screaming faces was word again or an attempt to understand myself. The confusion and internal conflict is portrayed by the use of the whom points no kerningue with enamel paint.

to represent the screaming



Jackson Robbock [pastrodibilities grape spin a at conjung, Pollock was an American action painter. His method of pointing is unique, and a good way of using cotours to create various thoods and feelings as 9 want to be my sills screen prints. Thus 9 experimented on one of may prints










SCREAM-FINAL





1





The GARDEN OF the PARTHLY DELIGHTS'. HERONYMUS Bosch

Bosch, a pointen during the 15-16th century, of the made
paintings needed to human sing & his catheric beliefs. This painting
is a tryptich which shows the eneation of man, the sine he
cannit, to the price he had to pay pour there after death.

This painting imprired me to think how are human misuse the
eight of life & cohether, once we die, god will runish as
for it.

Lydent-files wordpress.com


Life goes on for everyone. Maybe once he ternager, grow olden maturity will tone down our attitude, but our character will never change Eventually sind crimes, existences will have to be paid for what will happen when a mask can no larger hide our true self? It ill our true character awally as revealed? After death when the water of heaven our thrown open for the good, whe will be left behind to been

WILL I BE ONE OF THEMS

Thus I chose to show again good people left while one good man, the one approved by obsers, 7 is choosen to meet God.




La-Sheimhea of first hand packures their was used to comment the faces



I g created these faces combing various princes, send or myself, while others we recombing contrast their represent the true faces of people hiding behind a mask and will be used for my final painting.

www.PanaCambridge.com







(a) One man is safe from the reging fire of hell because of purity, while others burn for over.

which signified

3 one man ascended to heaven while the ones left behind burn to reflect an their find.



Per study of clouds. This is a subchesting much a cohur of cour mean ditout, but I want to use colours to effect the mood of the powering.

Tak shady of clouds on photograph to required for the final pathting background.
9 lithe the vierand colours of tute, but details one year hand to obtain.



AO1	GATHERING, RECORDING, RESEARCH AND INVESTIGATION (a) Investigate and research a variety of appropriate sources (b) Record and analyse information from direct observation and personal experience	20	18
AO2	EXPLORATION AND DEVELOPMENT OF IDEAS (a) Explore a range of visual ideas by manipulating images (b) Show a development of ideas through appropriate processes	20	19
AO3	ORGANISATION AND RELATIONSHIP OF VISUAL ELEMENTS (a) Organise and recognise the relationship of visual elements to contribute to the quality of the idea (b) Express ideas visually and make informed aesthetic judgements	20	18
AO4	SELECTION AND CONTROL OF MATERIALS, MEDIA AND PROCEESSES (a) Show exploration and experimentation with appropriate materials (b) Select and control appropriate media and processes showing clarity of intention	20	19
AO5	PERSONAL VISION AND PRESENTATION (a) Show personal vision and commitment through an interpretative and creative response (b) Present an informed response through personal evaluation, reflection and critical thinking	20	18
	TOTAL MARKS	100	92














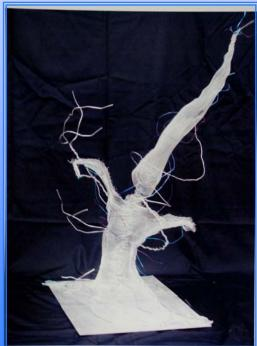




















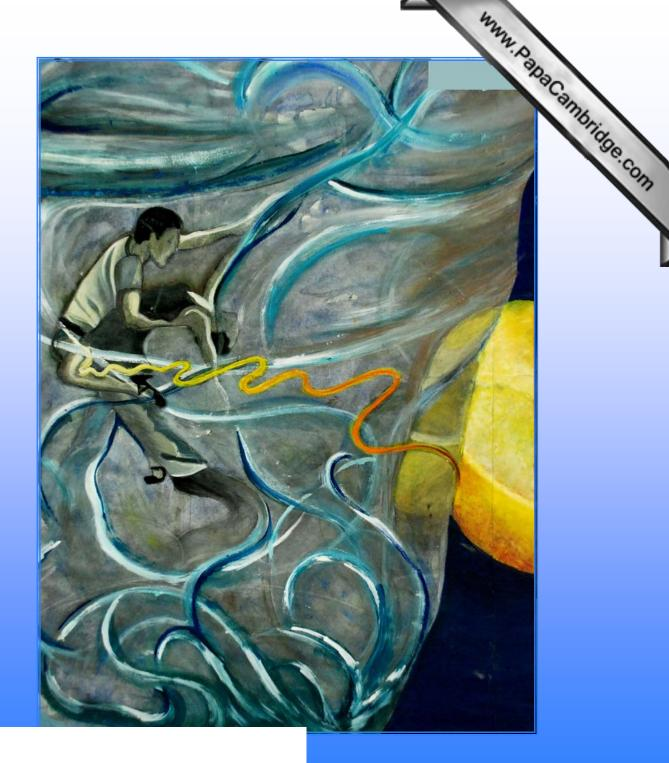


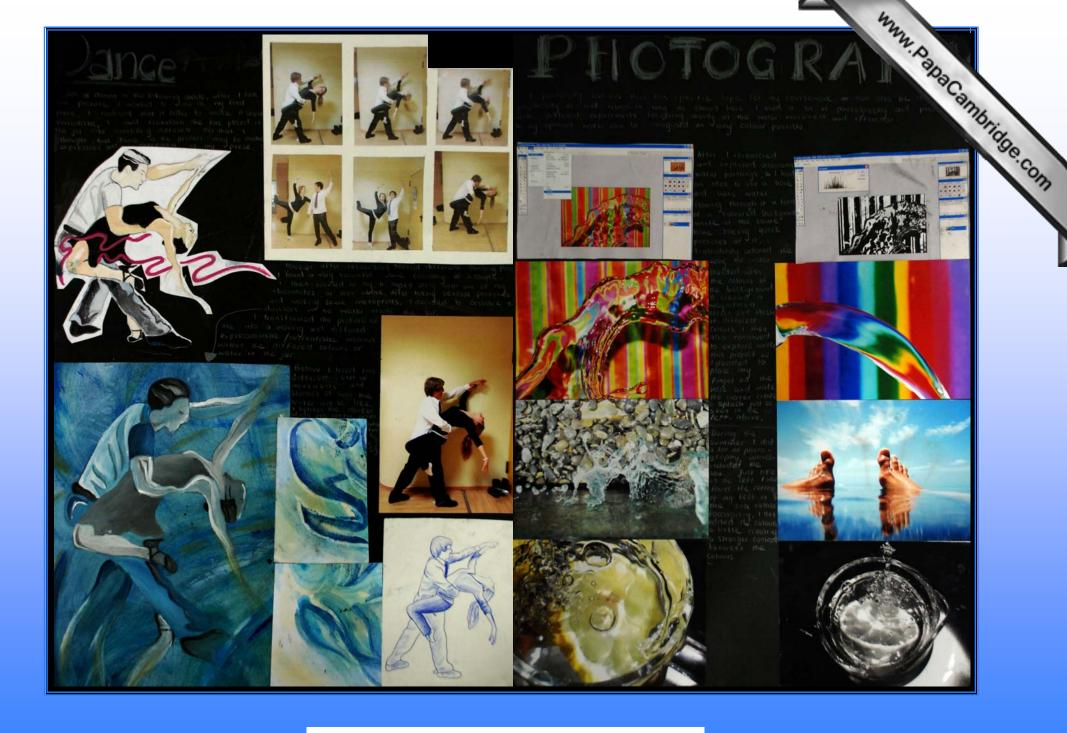






AO1	GATHERING, RECORDING, RESEARCH AND INVESTIGATION (a) Investigate and research a variety of appropriate sources (b) Record and analyse information from direct observation and personal experience	20	18
AO2	EXPLORATION AND DEVELOPMENT OF IDEAS (a) Explore a range of visual ideas by manipulating images (b) Show a development of ideas through appropriate processes	20	19
AO3	ORGANISATION AND RELATIONSHIP OF VISUAL ELEMENTS (a) Organise and recognise the relationship of visual elements to contribute to the quality of the idea (b) Express ideas visually and make informed aesthetic judgements	20	18
AO4	SELECTION AND CONTROL OF MATERIALS, MEDIA AND PROCEESSES (a) Show exploration and experimentation with appropriate materials (b) Select and control appropriate media and processes showing clarity of intention	20	18
AO5	PERSONAL VISION AND PRESENTATION (a) Show personal vision and commitment through an interpretative and creative response (b) Present an informed response through personal evaluation, reflection and critical thinking	20	18
	TOTAL MARKS	100	91





Di Chirico












To Home Moore was an arrist and sculpturer who would be best tills were or beach adment a admy I found it very interesting to envertigate further has sculptures and create a study in prophete. It obsers I chreatly link to my coursework main releasing the worder is believe them proved the proved in the prophete in a create my course inspired into a beauty and transferming it into a coursebate present



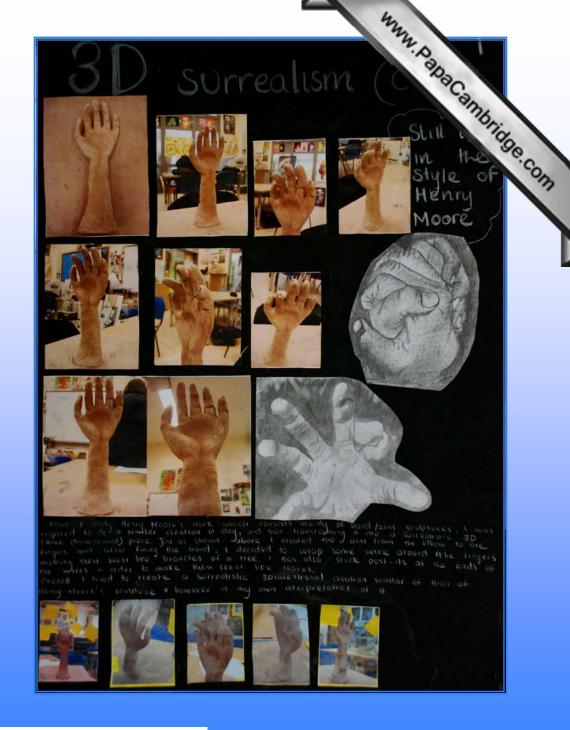
Chirico



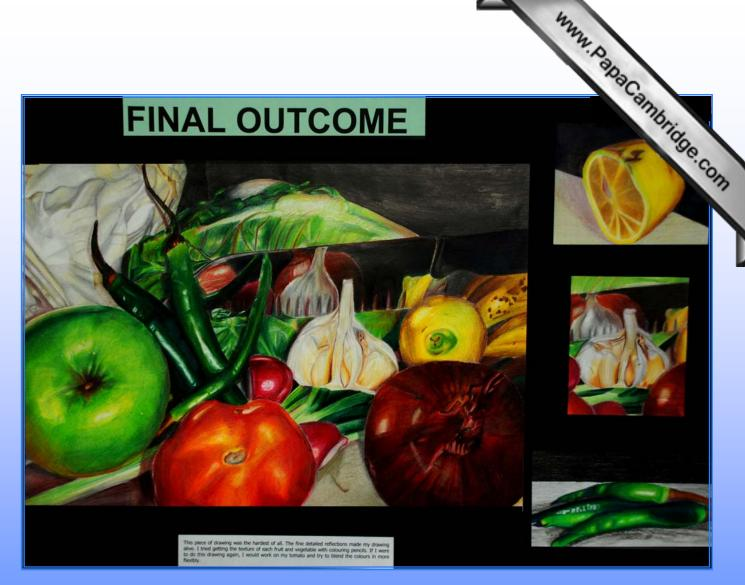


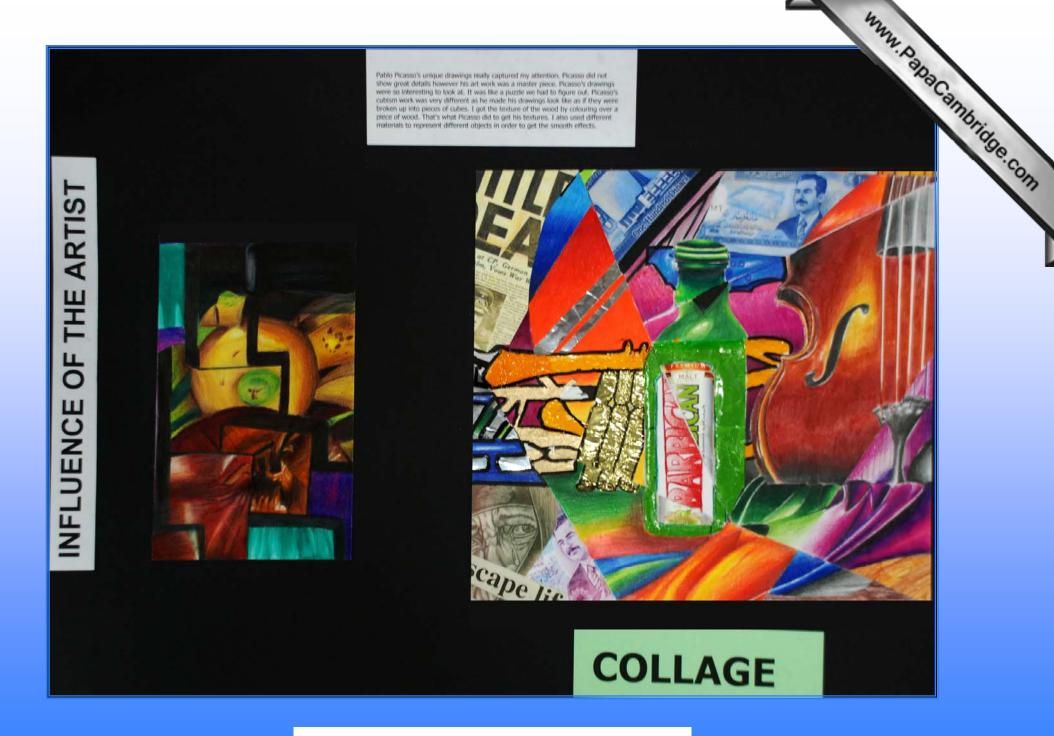







		_	
AO1	GATHERING, RECORDING, RESEARCH AND INVESTIGATION (a) Investigate and research a variety of appropriate sources (b) Record and analyse information from direct observation and personal experience	20	17
AO2	EXPLORATION AND DEVELOPMENT OF IDEAS (a) Explore a range of visual ideas by manipulating images (b) Show a development of ideas through appropriate processes	20	17
AO3	ORGANISATION AND RELATIONSHIP OF VISUAL ELEMENTS (a) Organise and recognise the relationship of visual elements to contribute to the quality of the idea (b) Express ideas visually and make informed aesthetic judgements	20	18
AO4	SELECTION AND CONTROL OF MATERIALS, MEDIA AND PROCEESSES (a) Show exploration and experimentation with appropriate materials (b) Select and control appropriate media and processes showing clarity of intention	20	19
AO5	PERSONAL VISION AND PRESENTATION (a) Show personal vision and commitment through an interpretative and creative response (b) Present an informed response through personal evaluation, reflection and critical thinking	20	17
TOTAL MARKS		100	88







This was an interesting piece of art work that I enjoyed doing. I leved the fact that I changed the coloures of hath the background and the pair shelf into a completely officered drawing. I used the colour wheel to choose the appealer colours in order to make the drawings eye-catch.





Getting the desicate senture of the flower was challenging yet, byful. I had to blend the colours or very carefully with tittle pressure, in order to get that smooth very large of petitis or the smooth very large of petitis or the demonstration of the deep of petitis or the demonstration. In the poppers, the studyous and reflections played a huge role as it makes the demonstration of the petitis of the period of the petitis of the petitis of the makes the demonstration of the petitis of petitis petiti

INVESTIGATION





Influence of Dali



Dail has a wide imagination, we fine details made his objects box maintal and his wide imagination hade his diversity with interesting. I used the imagination and got creative while doing my surface sook. I need to show that the a nex allease the way it seems, by my drawing the minor wor like a solid wall repairing everything, and overything behind the minor known deaths. I there to make my flowers and condess box has the shadow bushess. I have the

Influence of Van Gogh

Van Gogh has been a huge inspiration to me, mainly because he showed that details are not always important in a painting, but the median you use and how you use it is externely important. Van Gogh did not show great details in his work but his technique of using thick paint was magnificent, this is what made his art work famous. The thick paint created a three dimensional effect and was very attractive. I used acrylic paint and tried to use the same bechinique that van Gogh did.

EXPERIMENTATION

The smooth texture of the oil pastels made it easier for me to get the right texture of the trumpet. Because white blends easily with the other colours, it made it easy for me to complete the drawing with fine quality.





INVESTIGATION





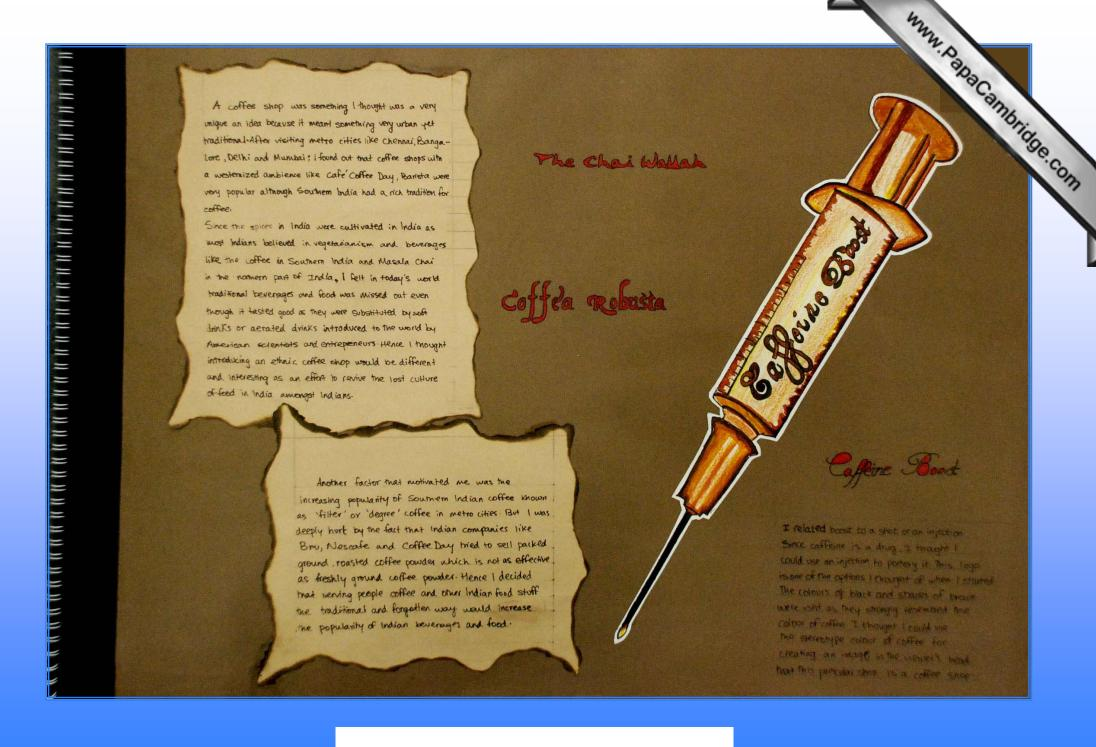




I enjoyed drawing my pencil sketches the most as it was a new challenge. I learned that getting sharp reflections plays a huge role in a graphite pencil drawings. What makes a drawing more attractive and interesting are the fine details. I used three main pencils: 38, HB, and F pencils, Blending the colours properly is very important however when it came to drawing the trumpet, a mixture of extremely dark and light pencils were mixed together to get the reflections.

AO1	GATHERING, RECORDING, RESEARCH AND INVESTIGATION (a) Investigate and research a variety of appropriate sources (b) Record and analyse information from direct observation and personal experience	20	16
AO2	EXPLORATION AND DEVELOPMENT OF IDEAS (a) Explore a range of visual ideas by manipulating images (b) Show a development of ideas through appropriate processes	20	19
AO3	ORGANISATION AND RELATIONSHIP OF VISUAL ELEMENTS (a) Organise and recognise the relationship of visual elements to contribute to the quality of the idea (b) Express ideas visually and make informed aesthetic judgements	20	16
AO4	SELECTION AND CONTROL OF MATERIALS, MEDIA AND PROCEESSES (a) Show exploration and experimentation with appropriate materials (b) Select and control appropriate media and processes showing clarity of intention	20	17
AO5	PERSONAL VISION AND PRESENTATION (a) Show personal vision and commitment through an interpretative and creative response (b) Present an informed response through personal evaluation, reflection and critical thinking	20	17
TOTAL MARKS		100	85









www.papaCambridge.com The Chailedolla



Since I was brought up in Munitari, a throught strick me; why chose a highly wiban name when the entire aim of the coffee shop is to preserve he traditional custome of Indian beverages? Moreover, I throught adding the local flavour of the too vendors [who are very favour a would wake my coffee shop unique and attract me right wind of attention. I felt naming the coffee shop "Chainvallah" or tea vendor would be a hit with sumbaikars as it would impose brand image [because numbalkors could relate to me name chancellan]



Although The Challoallah was a good concept, here wasn't much I could associate with it as confire shops sell foodstuff

while the wonders sell only tea in huir shops. Therefore

The Chainsallah was not switched enough a HHE for my

coffee suop

and rations for

organization a

Chainatlah.

burner the banker

I walked up to the 2 "Chaiwalahs" and took their Permission to click Pictures of meir utensils, cups & Kettle.

©2007 Aditya Bheike Photography

O ZIA E got an interesting mage of he 'chairmilah' hot tea in ho a glass cup-



www.papaCambridge.com



Designing the Logo





The Koopi shop is an Indian concept. So I thought Indian font. One would think, if the of the project is southern Indian, why the font retemble any southern Indian scripts? Simple treson was that none of southern to be recognized as an Indian fort the devanagini fant [most community use in narrow indian] had a prominent horizontal time across The main cript and also the fent was scient













www.papaCambridge.com














I must be a compainer used to stip beverages. The traditional Indian wentil is a small number made of stainless steel looks like a shot glass slightly elongalatic affine is served host, especially filler affects ince stainless shell is a good conductor of heat it consuld not be a great than to say coffee very but container in hand obscelain being a poor and actor toochs the container appl and more convenient to one man a similars smell number & of heat
















STANDARD 78

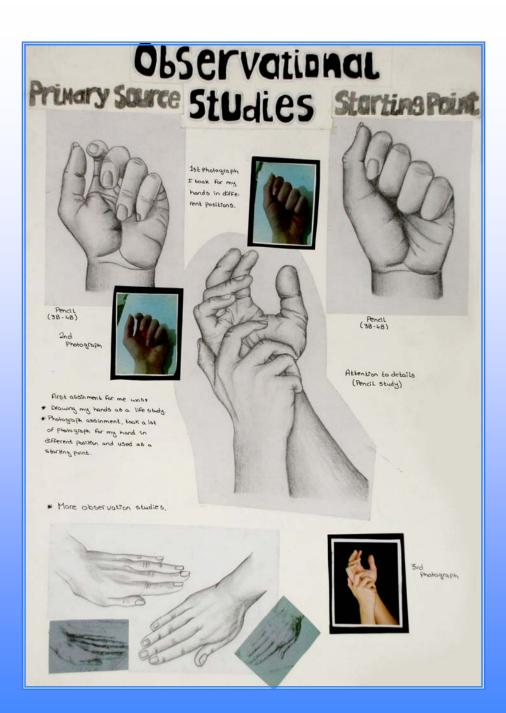
AO1	GATHERING, RECORDING, RESEARCH AND INVESTIGATION (a) Investigate and research a variety of appropriate sources (b) Record and analyse information from direct observation and personal experience	20	16
AO2	EXPLORATION AND DEVELOPMENT OF IDEAS (a) Explore a range of visual ideas by manipulating images (b) Show a development of ideas through appropriate processes	20	16
AO3	ORGANISATION AND RELATIONSHIP OF VISUAL ELEMENTS (a) Organise and recognise the relationship of visual elements to contribute to the quality of the idea (b) Express ideas visually and make informed aesthetic judgements	20	15
AO4	SELECTION AND CONTROL OF MATERIALS, MEDIA AND PROCEESSES (a) Show exploration and experimentation with appropriate materials (b) Select and control appropriate media and processes showing clarity of intention	20	16
AO5	PERSONAL VISION AND PRESENTATION (a) Show personal vision and commitment through an interpretative and creative response (b) Present an informed response through personal evaluation, reflection and critical thinking	20	15
TOTAL MARKS		100	78
















drawing



www.PapaCambridge.com

W. PapaCam

Mirtist Research







Born: 6-March-1475

Birth place: Caprase, Tuscany, Italy

Died: 18-February-1564

Location death: Rome, Italy

Cause of death: Fever

Religion Roman Catholic


Nationality: Italy

The creation of Adam

Antipater wonder of the moment proceeding Adam's connection to God's colestial force, in the expressively outstrotched band of The creation of Adam'. Adams hand languidly extends toward the creator's, which bristles with the energy of the life-giving spark that is about to creation between them. The highly impassioned issues gusture from the culting of the Sistine chapel depicts the scane from Genesis when Adams given his. Masterfully versed in human anatomy. Michelangele was also a scalpter, proc. architect and engineer who had an unrivaled influence on the development of western art.


Michelangelo

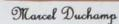




www.papaCambridge.com Michelangelo, Italian sculptor, painter, architect, as well as post. Ha served a short tutalage with Domenico Shirlandaio in Florence prior to commencement a initial of multiform sculptures for forence da Madici. After forenzo's genocida in 1492, ha left for Bologna as well as afterwards for Roma. There his Bacchus (1496-97) determined his calabrity as well as lad to a elect for a Fiath (now in St. Fator's Basilica). a magnum opus of his early years, in that he demonstrated his singular capability to remove dual graphic total from a single marble block. His David (1501-04), consecrated for a cathedral of florence, is still deliberate a budding e.g. of a Renaissance professed of undiluted humanity. On a side, he constructed multiform Hadonnas for in isolation congregation as well as his usually rediacally supposed easel painting. The Holy Family (known as a Doni Jando). Attracted to desirous sculptural projects, that he did not regularly complete, he reluctantly concluded to paint a roof of a Sistina Chapel (1508-12). The initial scanes, depicting a story of Noah, have been comparatively fast as well as upon a tiny scale. though his certainty graw as he proceeded, as well as a after scenes attest arrogance as well as complexity. His total for a tombs in Florence's Medici Chapel (1519-33), that he designed, have been between his many achieved creations. He clinging his final thirty years mostly to a fast Judgment franco in a Bistine Chapel, to array communication (he left some-more than 300 sonnets as well as madrigals), as well as to architecture. He was consecrated to finish St. Fator's Basilina, started in 1506 as well as small modernized given 1514. Though it was not utterly accomplished during Michelangelo's death, a extraneous owns some more to him than to any alternative architect. He is regarded currently as between a many prominent of artists.

Movement






Marcel Duchamp (Born 28 July 1887, Died & October 1968) was a French painter. He painted the famous "Rude iding Stair" in 1912 it caused a scandal at 1913 Amory New York City. a major proponent of Dada, Duchamp of the most influential figures of avant-garde 20th century art (Philadelphia Nuseum of Ort). The painting combines elements












Tubed transparent Paper to give me the movements of the image.






www.PapaCambridge.com

STANDARD 75

AO1	GATHERING, RECORDING, RESEARCH AND INVESTIGATION (a) Investigate and research a variety of appropriate sources (b) Record and analyse information from direct observation and personal experience	20	13
AO2	EXPLORATION AND DEVELOPMENT OF IDEAS (a) Explore a range of visual ideas by manipulating images (b) Show a development of ideas through appropriate processes	20	15
AO3	ORGANISATION AND RELATIONSHIP OF VISUAL ELEMENTS (a) Organise and recognise the relationship of visual elements to contribute to the quality of the idea (b) Express ideas visually and make informed aesthetic judgements	20	16
AO4	SELECTION AND CONTROL OF MATERIALS, MEDIA AND PROCEESSES (a) Show exploration and experimentation with appropriate materials (b) Select and control appropriate media and processes showing clarity of intention	20	15
AO5	PERSONAL VISION AND PRESENTATION (a) Show personal vision and commitment through an interpretative and creative response (b) Present an informed response through personal evaluation, reflection and critical thinking	20	16
TOTAL MARKS		100	75




Aim: to create an illustration for the cover of a novel


Theme: title "The Many Secrets of Mary Anne" and the theme is secrets, teenage adventure.

Final Evaluation:

In the beginning, I researched for Jan Vermeer's "Girl WithThe Pearl Earring" because to me the painting conveys secrecy. I loved especially the expression on the girl's face as if she knows so much more than then we do. I also looked at other book covers such as "One Hundred Years of Solitude". The cover was simple, but nonetheless effective. It had only a few main colors such as dark brown, beige, and a little bit of black. Simplicity, richness and mystery fills both "Girl in the Pearl earring" and the cover of "One Hundred Years of Solitude" and I also wanted to convey that in my experiments..

I think the successful part of my final piece is the front cover, as it is simple, and had the "secrecy" that I was looking for. I like the effect of the watercolor - soft and almost pastel. I am not sure about the newspaper text as the background because it makes the whole piece seemed too crowded. But I really like the effect of somehow using text to give the idea of many written secrets and mystery that it gives. If I had more time, I would probably do more experimentations on the other images that had more potential as a book cover, and also try to use stencil, lino prints and/grottage.











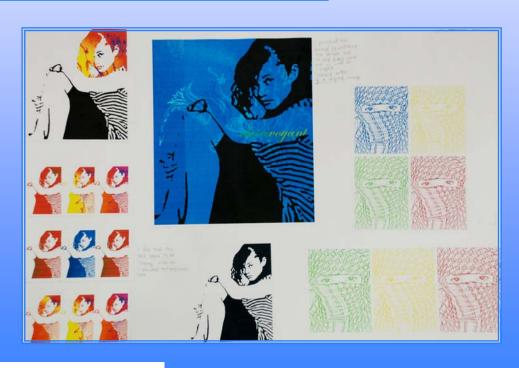













Standard 72

AO1	GATHERING, RECORDING, RESEARCH AND INVESTIGATION (a) Investigate and research a variety of appropriate sources (b) Record and analyse information from direct observation and personal experience	20	14
AO2	EXPLORATION AND DEVELOPMENT OF IDEAS (a) Explore a range of visual ideas by manipulating images (b) Show a development of ideas through appropriate processes	20	14
AO3	ORGANISATION AND RELATIONSHIP OF VISUAL ELEMENTS (a) Organise and recognise the relationship of visual elements to contribute to the quality of the idea (b) Express ideas visually and make informed aesthetic judgements	20	15
AO4	SELECTION AND CONTROL OF MATERIALS, MEDIA AND PROCEESSES (a) Show exploration and experimentation with appropriate materials (b) Select and control appropriate media and processes showing clarity of intention	20	15
AO5	PERSONAL VISION AND PRESENTATION (a) Show personal vision and commitment through an interpretative and creative response (b) Present an informed response through personal evaluation, reflection and critical thinking	20	14
TOTAL MARKS		100	72









My Shell

 ${\mathfrak F}$ did this using the pinch pot technique. ${\mathfrak F}$ pinched it into the shape of the shell.













I glazed this piece to the appropriate colours yet they weren't exactly the same. I liked how it came out in the end, as it was my very first piece.














Joana Vasconcelos

Joana Vasconcelos is a Paris born artist who now lives and works in Lisbon, Portugal. She has exhibited her works around the world in a number of group shows and many solo shows. She primarily creates sculpture and installation pieces. Many of her key works apply white crochet patterns to a variety of objects like computers, sculptures, pianos and even bridges. The works are completely covered in the crochet, with only the form and negative space to identify the object.

I chose her as another one of my artists because I like the way she's used crochet as a part of texture and pattern. It also has a link to my coursework with the crab claws.





Jan Jacque

She received a BFA from Rochester Institute of Technology, School for American Craftsmen in 1977. Her 31 year career as a full-time potter has been devoted to making beautiful objects for individuals and galleries who appreciate fine craft. She has received many awards for her creations. Four of her pieces are in the permanent collection at the Mint Museum of Craft and Design (Allen Chasanoff Ceramic Collection).

All of Jacque's pieces are handbuilt from fine-textured white clay. Using both slab and coil building methods of construction, she slowly adapts the clay. In the final stages of both methods, she paddles, scrapes, and sands the pieces until very smooth; they are then airbrushed with colorants and pit fired. A long, complex process, but the results are well worth the effort.

I like her work because its abstract and original, and has lots of different ways of looking at each piece. I like how she uses airbrush to make unusual effects on her pieces, (for example: Queen Trigger Fish)



Queen Trigger Fish



onstone

I made the shape out of newspaper first and taped it together. I then colled out two slabs, I placed one slab on either side of the shape that I made and joined them together to make this shape.

Evaluation

I liked the shape and movement this piece gave me. It was a shape taken from the bottom of my large crab class in S.D. I then glazed it with a granite stone glaze to give it a natural colour with some texture.











I rolled out a slab and out around my template twice and joined them together. As 9 joined them, 9 added same pages in the body cavity to give it more of a sounded crab clari look. When it got leather hard, I out a slit in the back to remove the paper before firing.



Esaluation

I was pleased with my excel but I felt it didn't give the full 8-D counded effect I was lacking for in the ceah class. I used a granite stone glage to give it a natural and textural look to my piece.



21 cm long by 4 cm tall.





















I wolled out a slab and cut around my template three times. I joined two of them together and filled the body cavity with paper as I did with my other piece. I then added my other slab and repeated the same process. Then I created two coils to make the pincers that will then be joined to my piece. To finish off, I incised lines to suggest the form of the crab claw.

Evaluation

I think this piece captured more of a 8-D rounded effect and it was also much bigger, with more detail in the piece compared to the previous piece. I used a granite stone glaze to add the natural colour and textural feel.














 $27\ \mathrm{cm}$ long by $13.5\ \mathrm{cm}$ wide at the base, $10.5\ \mathrm{cm}$ wide in the middle







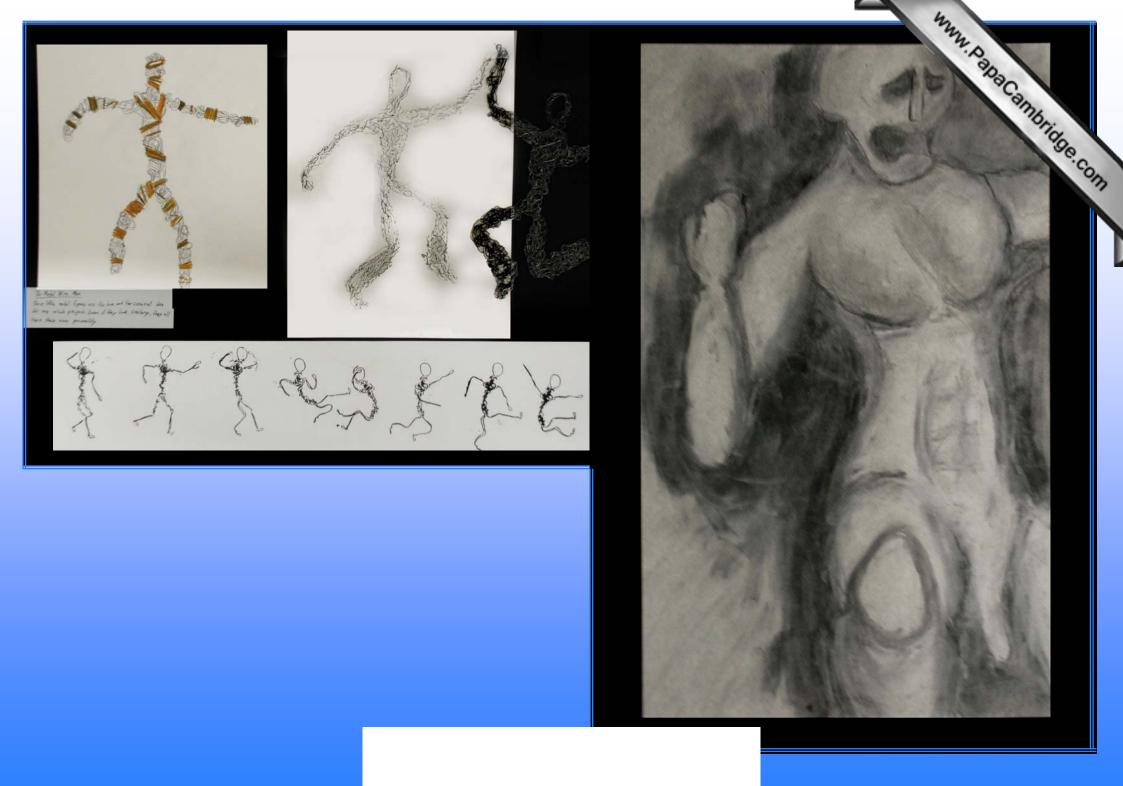


This collection of pieces was inspired by the crab claw. I chose to use the same natural glaze in all four pieces to show a resemblance between them.

Exemplar 70

AO1	GATHERING, RECORDING, RESEARCH AND INVESTIGATION (a) Investigate and research a variety of appropriate sources (b) Record and analyse information from direct observation and personal experience	20	14
AO2	EXPLORATION AND DEVELOPMENT OF IDEAS (a) Explore a range of visual ideas by manipulating images (b) Show a development of ideas through appropriate processes	20	14
AO3	ORGANISATION AND RELATIONSHIP OF VISUAL ELEMENTS (a) Organise and recognise the relationship of visual elements to contribute to the quality of the idea (b) Express ideas visually and make informed aesthetic judgements	20	14
AO4	SELECTION AND CONTROL OF MATERIALS, MEDIA AND PROCEESSES (a) Show exploration and experimentation with appropriate materials (b) Select and control appropriate media and processes showing clarity of intention	20	14
AO5	PERSONAL VISION AND PRESENTATION (a) Show personal vision and commitment through an interpretative and creative response (b) Present an informed response through personal evaluation, reflection and critical thinking	20	14
TOTAL MARKS		100	70






www.PapaCambridge.com




these photo callages, I have made after love finished my sculpture completely. To make it more interactive and related to my topic of medal wice man, love added some of them on the sculpture. I wanted my sculpture to have abstract. One of the works shows the sculpture in 3 different positions, while it slays in only one. Another one, was two photos of the sculpture in two different poses, cut in stripes mixed and then stack degether. As result live actioned a very abstract piece or work.












To make my metal wire man, lived the crowned technique. It is like knitting but with metal. It is avery intrasting and creative method, to express my thoughts and item in solid and strong metal. I incorporated crocket with other techniques like colour printing and peacel drawings. Using crocket, I we made three-dimensional and two dimensial art works, particulary little figures. When I was sculpting, I did not use crocket at all because it would not work out with clay, but wan I have finished my sculpture. I have added my metal figures on the top



Exemplar 68


AO1	GATHERING, RECORDING, RESEARCH AND INVESTIGATION	20	14
	(a) Investigate and research a variety of appropriate sources		
	(b) Record and analyse information from direct observation and personal experience		
AO2	EXPLORATION AND DEVELOPMENT OF IDEAS (a) Explore a range of visual ideas by manipulating images (b) Show a development of ideas through appropriate processes	20	13
AO3	ORGANISATION AND RELATIONSHIP OF VISUAL ELEMENTS (a) Organise and recognise the relationship of visual elements to contribute to the quality of the idea	20	13
	(b) Express ideas visually and make informed aesthetic judgements		
AO4	SELECTION AND CONTROL OF MATERIALS, MEDIA AND PROCEESSES	20	14
	(a) Show exploration and experimentation with appropriate materials		
	(b) Select and control appropriate media and processes showing clarity of intention		
AO5	PERSONAL VISION AND PRESENTATION (a) Show personal vision and commitment through an	20	14
	interpretative and creative response (b) Present an informed response through personal evaluation, reflection and critical thinking		
TOTAL MARKS		100	68











www.papaCambridge.com re relaction piece apt inspired by Robert 14 Paul Cezanne

Exemplar 67

AO1	GATHERING, RECORDING, RESEARCH AND INVESTIGATION (a) Investigate and research a variety of appropriate sources (b) Record and analyse information from direct observation and personal experience	20	14
AO2	EXPLORATION AND DEVELOPMENT OF IDEAS (a) Explore a range of visual ideas by manipulating images (b) Show a development of ideas through appropriate processes	20	13
AO3	ORGANISATION AND RELATIONSHIP OF VISUAL ELEMENTS (a) Organise and recognise the relationship of visual elements to contribute to the quality of the idea (b) Express ideas visually and make informed aesthetic judgements	20	13
AO4	SELECTION AND CONTROL OF MATERIALS, MEDIA AND PROCEESSES (a) Show exploration and experimentation with appropriate materials (b) Select and control appropriate media and processes showing clarity of intention	20	13
AO5	PERSONAL VISION AND PRESENTATION (a) Show personal vision and commitment through an interpretative and creative response (b) Present an informed response through personal evaluation, reflection and critical thinking	20	14
TOTAL MARKS		100	67













WAYNE THIEBAUD

Wayne Thiebaud. (John Naember 15, 1920) is an American pointer whose most fanous works an of coins, posities, lasts, tolets, toles and lipsticis. He is associated with the Pop and macment lineaus of his interest in objects of most author, although his works, excuted idealing the fiftles and circles, algorith protoled the works of the closest pop artists. Thiebaud, worso though pjament and exprended colours to depict his outpets, and the well defined shadows characteristic of advertisements are almost always included in this core.

Durage the time he agent in New York City, he ligan a cones of a very anult psychiaes based on images of froi descript in various and he found on their basic draps.

Thisbaud is Jost Union for his psychiaes of production line objects found in divers and conterns, such so pic and pactrics.

He was accounted with the top and pairins because of his interest in objects of moso culture, traver, his works, occupied during the liftes and souther, objectilly produce the works of the classic poperation, appearing that Thebaud, may have had an influence on the maximum. Thebaud, was trang prement and engineered advance to depict his adoption and the well-defined wheeless characteristic of advancements are almost always included, in his work.

In his painting he focuses on the commonplace in a way that appeals wary and objective distance from his subjects.









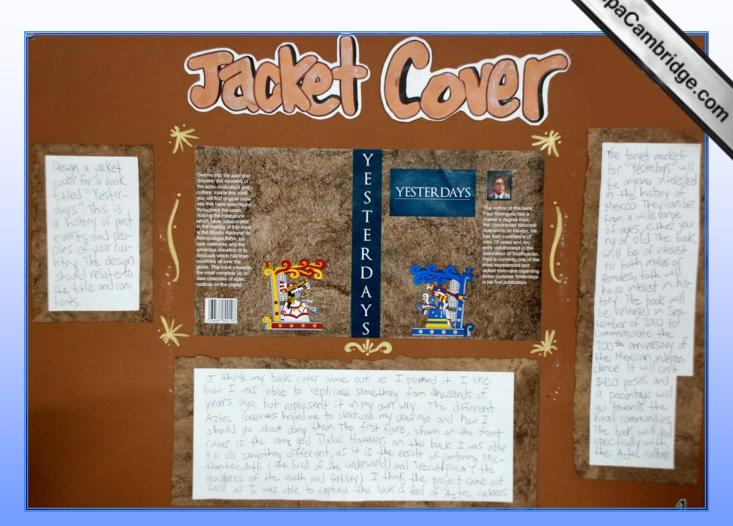






Exemplar 63

AO1	CATUEDING DECEDENCE DESCRIPTION AND INVESTMENT	00	40
AO1	GATHERING, RECORDING, RESEARCH AND INVESTIGATION (a) Investigate and research a variety of appropriate sources (b) Record and analyse information from direct observation and personal experience	20	12
AO2	EXPLORATION AND DEVELOPMENT OF IDEAS (a) Explore a range of visual ideas by manipulating images (b) Show a development of ideas through appropriate processes	20	13
AO3	ORGANISATION AND RELATIONSHIP OF VISUAL ELEMENTS (a) Organise and recognise the relationship of visual elements to contribute to the quality of the idea (b) Express ideas visually and make informed aesthetic judgements	20	13
AO4	SELECTION AND CONTROL OF MATERIALS, MEDIA AND PROCEESSES (a) Show exploration and experimentation with appropriate materials (b) Select and control appropriate media and processes showing clarity of intention	20	13
AO5	PERSONAL VISION AND PRESENTATION (a) Show personal vision and commitment through an interpretative and creative response (b) Present an informed response through personal evaluation, reflection and critical thinking	20	12
TOTAL MARKS		100	63



Visual Research




I have shown several iranic imagery which represents Mexico's people and culture. To begin with I have a parting which depicts a grap of farmers howestry corn. I also have a trad.t. and object head which represents one of Mexids great civilizations. I have included Aztec ima yery as well as a re-creation of how the pyranus appeared before a religious revenory which in this rose is a human sourifice.



Shown on the apposite page is the agare plant.
This is the principal ingredient in the country's national beverage, tequila.
Alongside this is another another plant commonly

found in Mexico, the cactus (napal). Finally, I've included on after prepared especially for the Dia de of the Dead)











Exemplar 58

AO1	GATHERING, RECORDING, RESEARCH AND INVESTIGATION (a) Investigate and research a variety of appropriate sources (b) Record and analyse information from direct observation and personal experience	20	12
AO2	EXPLORATION AND DEVELOPMENT OF IDEAS (a) Explore a range of visual ideas by manipulating images (b) Show a development of ideas through appropriate processes	20	11
AO3	ORGANISATION AND RELATIONSHIP OF VISUAL ELEMENTS (a) Organise and recognise the relationship of visual elements to contribute to the quality of the idea (b) Express ideas visually and make informed aesthetic judgements	20	11
AO4	SELECTION AND CONTROL OF MATERIALS, MEDIA AND PROCEESSES (a) Show exploration and experimentation with appropriate materials (b) Select and control appropriate media and processes showing clarity of intention	20	12
AO5	PERSONAL VISION AND PRESENTATION (a) Show personal vision and commitment through an interpretative and creative response (b) Present an informed response through personal evaluation, reflection and critical thinking	20	12
TOTAL MARKS		100	58









Hands




The main concept of the hands in my final piece was to show how a memaed alich is a mith, con coldi with those diamning hands ALL the drenone Kal a feron who believes in

mutter 11 1 become two, only become in the withosper to the ave in order to make their decrees





















Rene Magrete

www.PapaCambridge.com





CHALK .-

while searching for my artist size.
I found this phose which was untitled but because I lived the musteriousness that was behind that bemake feature. I decread to explose my skills on chalk and nother that the episcolaut would be useful for M shadhulls in the final ficus, so that lead me on considering it as a free fiece of my consever.







www.papaCambridge.com











Standard 54

AO1	GATHERING, RECORDING, RESEARCH AND INVESTIGATION (a) Investigate and research a variety of appropriate sources (b) Record and analyse information from direct observation and personal experience	20	10
AO2	EXPLORATION AND DEVELOPMENT OF IDEAS (a) Explore a range of visual ideas by manipulating images (b) Show a development of ideas through appropriate processes	20	11
AO3	ORGANISATION AND RELATIONSHIP OF VISUAL ELEMENTS (a) Organise and recognise the relationship of visual elements to contribute to the quality of the idea (b) Express ideas visually and make informed aesthetic judgements	20	10
AO4	SELECTION AND CONTROL OF MATERIALS, MEDIA AND PROCEESSES (a) Show exploration and experimentation with appropriate materials (b) Select and control appropriate media and processes showing clarity of intention	20	12
AO5	PERSONAL VISION AND PRESENTATION (a) Show personal vision and commitment through an interpretative and creative response (b) Present an informed response through personal evaluation, reflection and critical thinking	20	11
	TOTAL MARKS	100	54









Jack watching TV (Quoting out of context)

Shooting situation more near light Technical challenges. The property Technical shallenges. The prosens in has with Saling this obtaine was parting the right angle and the light element or his face. This pottail is a filling the harme pottaine of is streen by just ten being in the pottine and job are organic to his face contains size. The body simpulsed has makens size. The body simpulsed has the pottine are to the properties of the contains size.

Camera settings: ISC 400 11 8 1100

Processing choices Temperature ISL



Lara Swimming (Fast shutter speed)

Shooting situation: Out door, Sun light Technical challenges: My technical challenge was to get her at the right moment jumping in the air and when the water was all around her.

Foreign was all around her.

Camera settings: ISO 200, 99.0, 1/500 sec.

Processing choices: Temporature: -6.

Exposure +0.30, Recovery 13, Fill light 5.

Backs & Brightness: +15, Contrast: +9.











Shooting situation: Indoor Planecent light Technical challenges: My bishocal challenge was to get the light allening (in



By Georgina Spicer

habelia's Eye (Not helanced) Shooting allustion: Out that sky light. Eachnical challenges: My technical challenge was In per clase enough to ber and to get all the fertal and make the police Nor fee. Camera settings: ISO 450, ISS, 1, 1450 sec.


Propagating Chances: Temperature A. Copusers with Humbers IV. Parlight 7 States A. Englishers with Contract with Tool & Gardy 17 Planning 170.
































Pattern
My patterns that I draw are all improved by Hengladesh cutture. The two small pusitions are patterns from Hangladesh cuttural discover continue. The two tround diagoc observes that I have cuspind are from the photograph, which is of the view of a discharging the long pattern down the abot to a pattern from a real-share. The big pattern is of bodie which you would firm this pattern on a real-share.
























Standard 39

AO1	GATHERING, RECORDING, RESEARCH AND INVESTIGATION (a) Investigate and research a variety of appropriate sources (b) Record and analyse information from direct observation and personal experience	20	7
AO2	EXPLORATION AND DEVELOPMENT OF IDEAS (a) Explore a range of visual ideas by manipulating images (b) Show a development of ideas through appropriate processes	20	9
AO3	ORGANISATION AND RELATIONSHIP OF VISUAL ELEMENTS (a) Organise and recognise the relationship of visual elements to contribute to the quality of the idea (b) Express ideas visually and make informed aesthetic judgements	20	8
AO4	SELECTION AND CONTROL OF MATERIALS, MEDIA AND PROCEESSES (a) Show exploration and experimentation with appropriate materials (b) Select and control appropriate media and processes showing clarity of intention	20	8
AO5	PERSONAL VISION AND PRESENTATION (a) Show personal vision and commitment through an interpretative and creative response (b) Present an informed response through personal evaluation, reflection and critical thinking	20	7
TOTAL MARKS		100	39



METALEN

I how well do you share you dentified you long ?

I deletally shink. I other to good job an this because to them was not a very here taked and managed the consistence or two as followed and consistence or t

Design Brief

* How well do you while you resembled?

I show I did a very good visited because I get my bears shalphet such could influence my wood with the measure evaluate

Dosign a loga for a business studies college. The name of the college ASPIRE must be heliated in four abstyr. In addition show how the logo might lack on a significand ochside the college or on the cover of the college Prospectus.

who? The larged marks is college shadows, in Business shados, this age will be have a 4-26. Hey will be both sweep by and girl, and their likes one obsiles one bookenly shadowy and class y shaft and cristians are highly a cristians.

WHAT? - The Diedeck has to how something relationed to "Aspire" the callege diene and still the beinger maket. It all the callege dienes are small but not not soo small so it can we share.

WHERE? - The gooded will be displayed in a nearer board or an a college prospection. Information are be target on the afficial coalige enclosure or in a prospection.

WAY? - It's needed to give the college on leage and represent it, and it must be take the period she to that

How? - The logo will be made on photoshop and scenning it before.

* so you shork you income your sinds it

I delicity temporar a not at the state than to make the property and the name amounts and the name amounts and temporary

Do you think you organished the there is not away? I show I wonted for any they I wented the transit or man glossy orders in only lago one stall to been it come for a broken to begin the the transit of the transit of




ye hereof I was need specified, but you have you they have before any or deep few ye progress you better they are they are they become the property of the pro

Brainstorm

The list thing that
I stronger of lean I lead
respect was a logo run synwhere was a logo run synwhere the expect of gaugop are according to sky.

I it this first designs I was the "A" as any work
gideline acce that to transpore it to fit my leage of
As she, the third one I did was a first two single but
I like the large of an A holding a stor as it is was
world brigh.



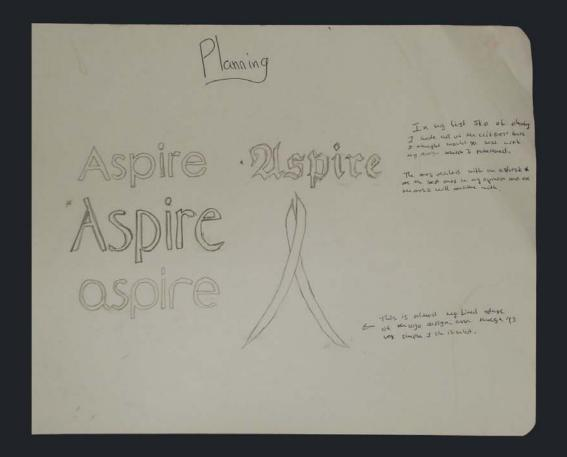



www.PapaCambridge.com The lirst thing that I thought of Wen I Lead 'Asple' was a logo that syn-balized the aspect of going op and receiving the sky. In this first designs I used the A' as my main guideline and Hed to hongton it to hit my image of 'As pirc'. The third one I did was a bit too drughe but I liked the image of an A holding a stor asit it was really high. I Hen did a design using the weble word but I still used the id so pullware in the whole logge

Research



Planning



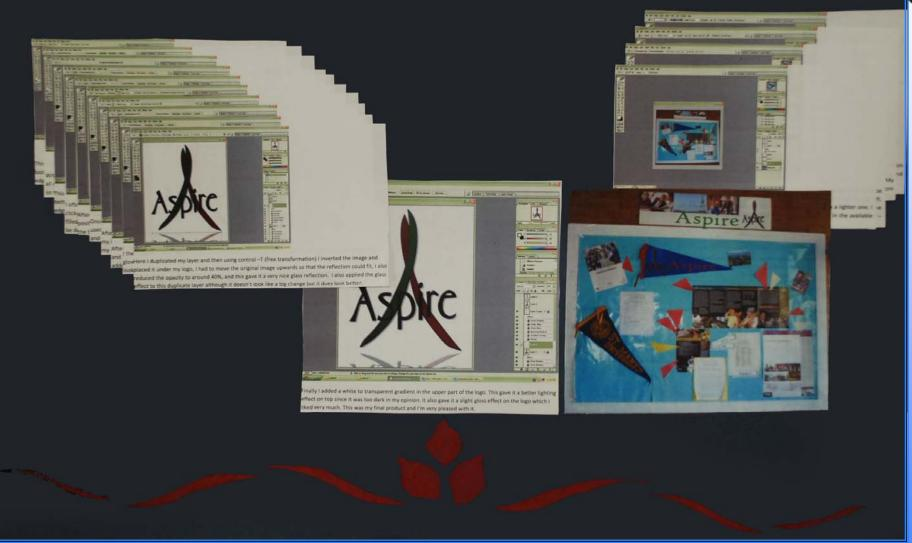


This is my than sheeten and choose, I choose these charge because I thought than this home was to best one sold hally well the classer, I will probably color it red out getter to show my colored

I cledited to make the beneficiared distinct borger than the other ones and to thank it looks much burks;

www.PapaCambridge.com

Making the Work



Experimentation





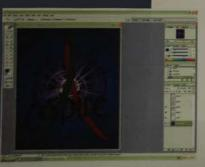
Experimentation

I photocopied my first shoots are a commented with different rolors My first seem was very a later out sange, I also beloved the server in blush, but only half beauty I wented on the which are belief State. I confice done were not had y desided to me my first words I then and



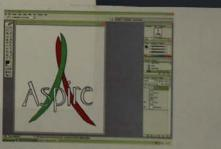
For this poper I will be using

My second combinations of colors was very simple, I filled the stripes with black and applied the glower edges effect, I used green and red glow, I also changed the letters to a green color out I didn't like it that much since it also looked very dull.



his was the third try for my logo, I think this one came out really well but it didn't suit the theme very est, is business studies college, and it looked more of an art college. For this I applied a blue background on determine effects. One was radial bias of random lines and I also applied a lens flare and applied the herome affect, then changed it to live and came but like this in this logic (also changed the color of the lows to a clarker green and darker red.






While coloring and further designing my logo i experimented with different colors to see which one looked better, the first combination I did was of a green and red stripes; I chose this colors because of my country and wanted to apply my culture, Mexico, I then applied an effect called note paper and this made the colors look very bright, making the logo look childlish so I didn't use it.

my

Standard 35


AO1	GATHERING, RECORDING, RESEARCH AND INVESTIGATION (a) Investigate and research a variety of appropriate sources (b) Record and analyse information from direct observation and personal experience	20	7
AO2	EXPLORATION AND DEVELOPMENT OF IDEAS (a) Explore a range of visual ideas by manipulating images (b) Show a development of ideas through appropriate processes	20	7
AO3	ORGANISATION AND RELATIONSHIP OF VISUAL ELEMENTS (a) Organise and recognise the relationship of visual elements to contribute to the quality of the idea (b) Express ideas visually and make informed aesthetic judgements	20	7
AO4	SELECTION AND CONTROL OF MATERIALS, MEDIA AND PROCEESSES (a) Show exploration and experimentation with appropriate materials (b) Select and control appropriate media and processes showing clarity of intention	20	7
AO5	PERSONAL VISION AND PRESENTATION (a) Show personal vision and commitment through an interpretative and creative response (b) Present an informed response through personal evaluation, reflection and critical thinking	20	7
TOTAL MARKS		100	35





Art evaluation

Throughout the course we looked at different artists to gather ideas for our final, we then took our own photos or looked on the internet and in books. I choose the topic "Bridges" and at first I looked mainly at the painter André Derain because I liked the way his painting were unrealistic and that he used bright primary colours in his paintings but then I moved on to more realistic bridge painters, because when I tried out the other style I decided it didn't really suit me well. We tried out different styles and types of media; firstly we sketched small ideas and then went on to painting and using pastels, I decided to use pastels in my final. At first I was looking at bridges in the day but then decided I wanted to do my final at night, the picture seemed more enticing. So instead of brighter colours like red and yellow I have chosen colours that give a more relaxed feel like blue and purple. In the beginning I wanted to do my final on the new style bridges but decided that the old brick style had more character and would look better, instead of choosing a plain sky I have gone for an array of swirls in different colours which will be reflected into the water slightly. At first the area by the water was going to be a plain expanse but I have decided I will put a few small items there but I will make them so they do not catch you eye and that they don't take your focus away from the bridge, water and sky. In my picture I want to show how striking anything can be at night and that nature is always beautiful too look at.


WWW. PapaCambric
















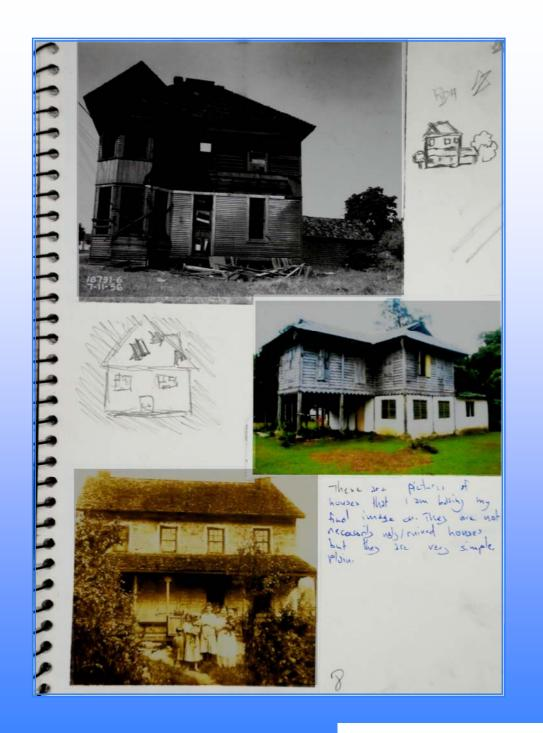
www.PapaCambridge.com

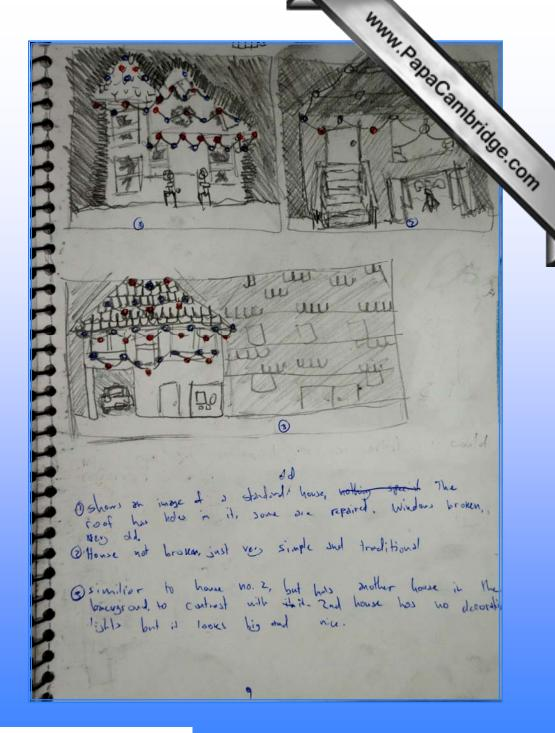


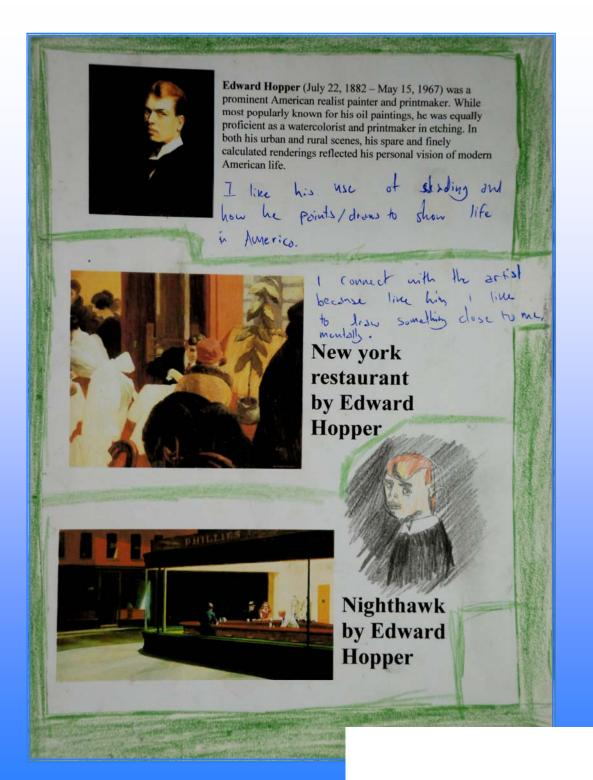
Standard 27

AO1	(a) Investigate and research a variety of appropriate sources (b) Record and analyse information from direct observation and personal experience	20	6
AO2	EXPLORATION AND DEVELOPMENT OF IDEAS (a) Explore a range of visual ideas by manipulating images (b) Show a development of ideas through appropriate processes	20	6
AO3	ORGANISATION AND RELATIONSHIP OF VISUAL ELEMENTS (a) Organise and recognise the relationship of visual elements to contribute to the quality of the idea (b) Express ideas visually and make informed aesthetic judgements	20	5
AO4	SELECTION AND CONTROL OF MATERIALS, MEDIA AND PROCEESSES (a) Show exploration and experimentation with appropriate materials (b) Select and control appropriate media and processes showing clarity of intention	20	5
AO5	PERSONAL VISION AND PRESENTATION (a) Show personal vision and commitment through an interpretative and creative response (b) Present an informed response through personal evaluation, reflection and critical thinking	20	5
	TOTAL MARKS	100	27









WWW. Papa Cambridge Com







