# www.PapaCambridge.com UNIVERSITY OF CAMBRIDGE INTERNATIONAL EXAMINATIONS International General Certificate of Secondary Education

**BIOLOGY** 0610/01

Paper 1 Multiple Choice (Core)

October/November 2005

45 minutes

Additional Materials: Multiple Choice Answer Sheet

Soft clean eraser

Soft pencil (type B or HB is recommended)

#### **READ THESE INSTRUCTIONS FIRST**

Write in soft pencil.

Do not use staples, paper clips, highlighters, glue or correction fluid.

Write your name, Centre number and candidate number on the answer sheet in the spaces provided unless this has been done for you.

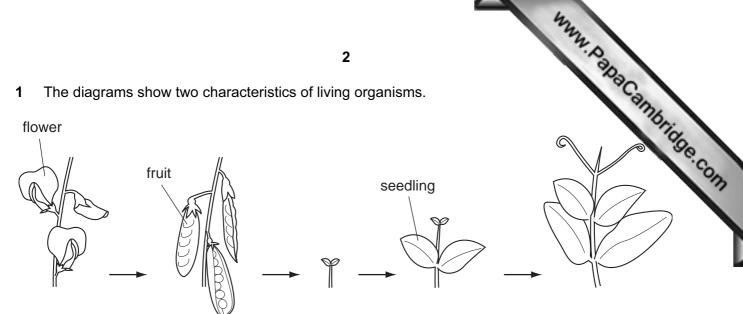
There are **forty** questions on this paper. Answer **all** questions.

For each question there are four possible answers A, B, C and D. Choose the one you consider correct and record your choice in soft pencil on the separate answer sheet.

Read the instructions on the answer sheet very carefully.

Each correct answer will score one mark. A mark will not be deducted for a wrong answer. Any rough working should be done in this booklet.

1 The diagrams show two characteristics of living organisms.



Which characteristics are shown?

- excretion and growth
- В growth and reproduction
- C reproduction and respiration
- **D** respiration and excretion
- 2 The diagram shows some external features of a rat.




Which features, seen in the diagram, show that a rat is a mammal?

- Α two external ears and two eyes
- В fur and whiskers
- C tail and four legs
- D milk and sweat production

www.PapaCambridge.com

3 The diagram shows an animal whose scientific name is *Loxodonta africana*.



To which species does it belong?

- A africana
- **B** Loxodonta
- **C** mammal
- **D** vertebrate
- 4 The diagram shows part of a flowering plant.

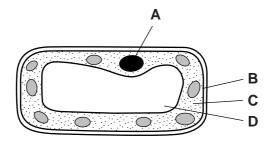


Using the key, identify this plant.

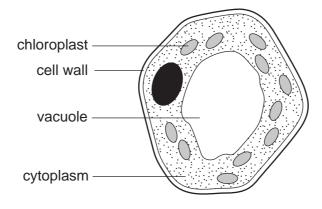
1	three petals	go to 2
	more than three petals	go to 3
2	leaves longer than they are wideleaves wider than they are long	
3	leaves parallel-veined	C

5 The diagram shows a palisade cell.

Which part contains chromosomes?



6 The diagram shows a cell from the stem of a plant.



Which of the parts would **not** be found in a cell from the root?

- A chloroplast
- B cell wall
- C cytoplasm
- **D** vacuole
- 7 The table shows features that may be found in living cells.

Which features are found in a liver cell?

	large central vacuole	chloroplasts	cellulose cell wall
Α	✓	✓	<b>✓</b>
В	✓	✓	x
С	x	x	✓
D	x	X	X

key

√ = found

x = not found

www.PapaCambridge.com

www.PapaCambridge.com

Which describes the level of organisation of these cells and their specific function?

	level of organisation	specific function
Α	organ	contraction
В	organ	support
С	tissue	support
D	tissue	contraction

The diagram shows some heart muscle cells.

8

9 Which features are present in red blood cells and are also present in nerve cells?

	cell membrane	nucleus
Α	✓	✓
В	✓	x
С	x	✓
D	x	X

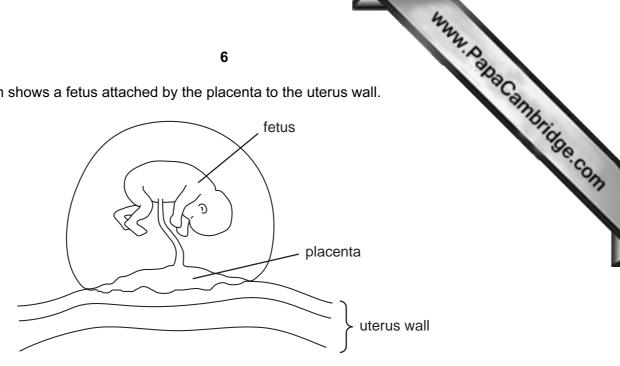
key

√ = present

x = not present

- **10** Why does a red blood cell burst when placed in water?
  - Dissolved substances diffuse into the cell.
  - В Dissolved substances diffuse out of the cell.
  - Water diffuses into the cell. C
  - D Water diffuses out of the cell.

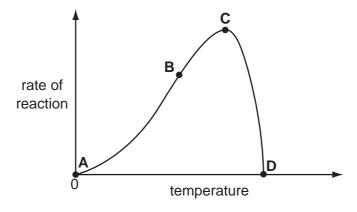
11 The diagram shows a fetus attached by the placenta to the uterus wall.



By which process do all substances pass between the placenta and the uterus wall?

- diffusion
- В nutrition
- C osmosis
- D respiration
- 12 During digestion, large molecules are broken into smaller molecules by which of the following?
  - Α bile
  - enzymes В
  - C peristalsis
  - D teeth
- 13 The graph shows the rate of an enzyme-controlled reaction at different temperatures.

Which point on the graph shows that the enzyme has been denatured (destroyed)?



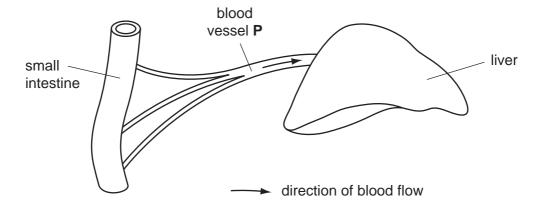
14 What is needed in the diet of a man working hard in a hot climate?

	high energy intake	protein	extra water
Α	✓	✓	X
В	✓	X	✓
С	✓	✓	✓
D	X	✓	✓

key  $\checkmark$  = needed x = not needed

www.PapaCambridge.com

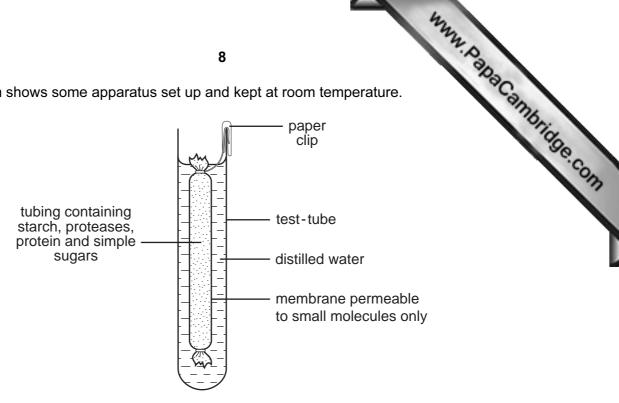
15 The diagram shows the small intestine, the liver and blood vessel **P** that joins them.



Which carbohydrate is found in blood vessel P and which carbohydrate is found in the liver?

	blood vessel P	liver
Α	glucose	glycogen
В	glucose	starch
С	maltose	glycogen
D	maltose	starch

**16** The diagram shows some apparatus set up and kept at room temperature.



What is present in the water surrounding the membrane after 45 minutes?

- amino acids and simple sugars Α
- В protein and amino acids
- C protein and simple sugar
- D starch and simple sugars
- 17 Which cells pass from blood, through capillary walls, to tissues?

	white blood cells	red blood cells
Α	✓	✓
В	✓	X
С	X	✓
D	X	X

key

√ = pass

x = do not pass

18 The table shows the rates of water uptake and transpiration of a plant during a morning.

time	09.00	10.00	11.00	12.00
rate of water uptake/cm³ per hour	15	16	16	17
transpiration/cm³ per hour	7	12	16	19

At what time does the plant show signs of wilting?

**A** 09.00

В 10.00 11.00

**D** 12.00

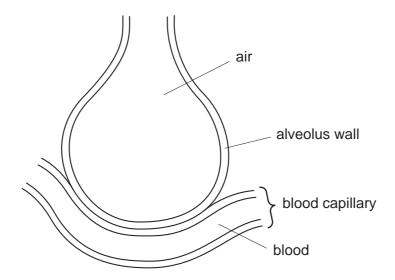
# 19 What describes anaerobic respiration?

What	describes anaerobic r	<b>9</b> espiration?		www.papaCambridge.co
	energy released	oxygen required	waste products	Still
Α	a little	no	lactic acid	aé.G
В	a little	yes	carbon dioxide and water	
С	a lot	no	lactic acid	`
D	a lot	yes	carbon dioxide and water	

# 20 What happens to the depth and rate of breathing during increased physical activity?

	depth	rate
Α	A decrease decrease	
<b>B</b> decrease		increase
С	increase decrease	
D	increase	increase

## 21 The diagram shows a gaseous exchange surface (alveolus) and part of a nearby capillary.



What would increase the rate of absorption of oxygen into the capillary?

- Α increasing the thickness of alveolus wall
- increasing the surface area of alveolus wall
- lowering the concentration of oxygen in the alveolus C
- slowing down the rate of breathing

22 One body process is defined as the removal of toxic materials, the removal of waste metabolism and removal of substances in excess.

Of which process is this a definition?

- A excretion
- **B** nutrition
- **C** reproduction
- **D** respiration
- 23 What happens when the body temperature rises above normal?

	blood vessels in the surface of skin	sweat production
Α	dilate	decreases
В	constrict	increases
С	constrict	decreases
D	dilate	increases

24 The table shows the composition of the urine of four people.

Which person is most likely to have been eating a lot of protein on a hot, dry, day?

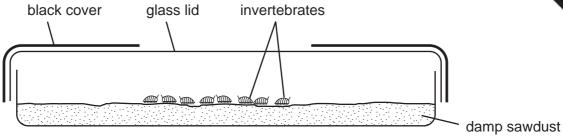
person	urea content of urine	water content of urine
Α	high	high
В	high	low
С	low	high
D	low	low

25 What shows the order in which these structures are involved in a reflex action?

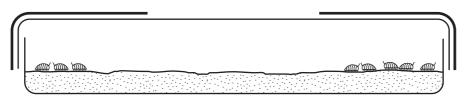
start — finish

- **A** effector  $\rightarrow$  motor neurone  $\rightarrow$  relay neurone  $\rightarrow$  sensory neurone  $\rightarrow$  receptor
- **B** effector  $\rightarrow$  sensory neurone  $\rightarrow$  motor neurone  $\rightarrow$  relay neurone $\rightarrow$  receptor
- **C** receptor  $\rightarrow$  sensory neurone  $\rightarrow$  relay neurone  $\rightarrow$  motor neurone  $\rightarrow$  effector
- $\textbf{D} \quad \text{receptor} \rightarrow \text{motor neurone} \rightarrow \text{sensory neurone} \rightarrow \text{relay neurone} \rightarrow \text{effector}$

**26** The diagrams show invertebrates in a glass container in the light.



at the beginning of the experiment



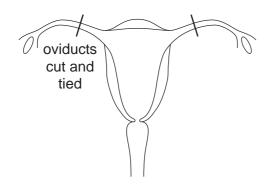
after thirty minutes

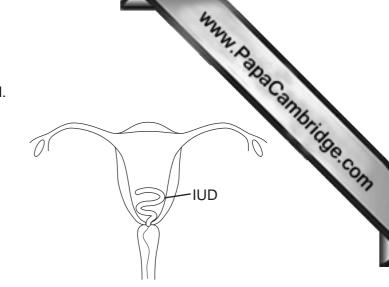
Which response is shown by the animals?

- A negative phototaxis
- B negative phototropism
- **C** positive phototaxis
- **D** positive phototropism
- 27 Which statement about sexual reproduction is correct?
  - A Gametes are produced by mitosis only.
  - **B** Gametes fuse together to form a zygote.
  - **C** Genetically identical nuclei are produced.
  - **D** It occurs in animals, but not in plants.

www.papaCambridge.com

28 The diagrams show two methods of birth control.

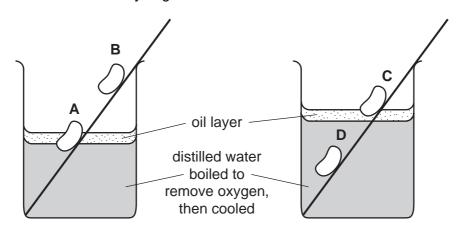




Which methods are illustrated?


- A mechanical and chemical
- B mechanical and surgical
- C natural and mechanical
- **D** natural and surgical
- 29 What is the dry mass of a plant?
  - A Its mass, after all the organic matter has been removed from it by heating.
  - **B** Its mass, after all the water has been removed from it by heating.
  - **C** Its mass, after it has not been watered for several days.
  - **D** Its mass, after its leaves and roots have been gently dried.
- **30** The experiment shown in the diagram was set up to investigate the conditions required for the germination of bean seeds.

Which seed would be most likely to germinate?



- 31 In living organisms, how may males and females be distinguished?
  - A amount of muscle
  - B body colour
  - **C** gametes
  - **D** size
- 32 In rabbits, the allele for dark fur, R, is dominant to the allele for white fur, r.

The diagram shows a cross between a rabbit with dark fur and a rabbit with white fur.



What are the genotypes of the offspring?

- A all Rr
- **B** RR and rr
- C RR and Rr
- **D** Rr and rr
- 33 The diagram shows a food chain.

grass  $\rightarrow$  wildebeest  $\rightarrow$  lion

What do the arrows represent?

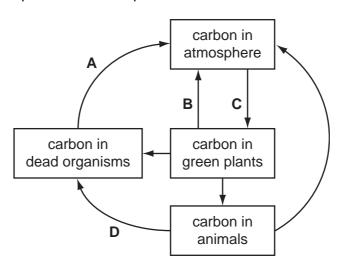
- A digestion
- B energy flow
- C heat loss
- **D** respiration

- 34 Which is a food chain made up of a producer, herbivore and carnivore?
  - **A** bee  $\rightarrow$  bee-eater  $\rightarrow$  hawk
  - **B** hen  $\rightarrow$  rat  $\rightarrow$  owl
  - $\mathbf{C}$  maize  $\rightarrow$  mouse  $\rightarrow$  eagle
  - $\mathbf{D}$  sun  $\rightarrow$  grass  $\rightarrow$  sheep
- **35** Which organisms remove carbon dioxide from the atmosphere?
  - A carnivores
  - **B** decomposers
  - **C** herbivores
  - **D** producers
- **36** What are the effects of sewage pollution on the oxygen concentration and the number of bacteria in a river?

	oxygen concentration	number of bacteria			
Α	decreases	decreases			
В	decreases	increases			
С	increases	decreases			
D	increases	increases			

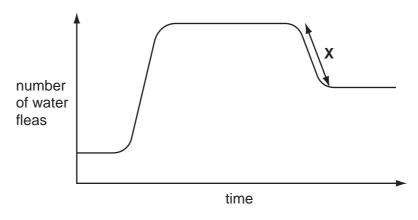
**37** The diagram shows part of the carbon cycle.

Which arrow shows respiration in decomposers?



www.PapaCambridge.com

**38** The graph shows the numbers of water fleas in a newly-created pond.



What might have been responsible for the section **X** on the graph?

- A addition of extra oxygenating plants to the pond
- **B** increase in the birth rate of the water fleas
- **C** increase in the food supply for the water fleas
- D addition of predators which feed on water fleas
- **39** Which is a reason for conserving plant species?
  - A to absorb oxygen from the air
  - B to decrease rainfall
  - C to obtain drugs for medicinal use
  - **D** to release carbon dioxide into the air
- **40** The table shows the numbers of fish in a river downstream of a factory that started to release waste hot water into the river in 1990.

number	species									
of fish in	L	M	N	0	Р	Q	R	S	T	
1990	20	100	5000	1100	2	3	85	0	0	
1992	150	2	100	65	0	0	560	30	26	

What effect did the hot water have on the fish?

- A a decrease in the number of species
- **B** a decrease in the total number of fish
- **C** an increase in the number of species
- **D** an increase in the total number of fish

16

## **BLANK PAGE**

www.PapaCambridge.com

Permission to reproduce items where third-party owned material protected by copyright is included has been sought and cleared where possible. Every reasonable effort has been made by the publisher (UCLES) to trace copyright holders, but if any items requiring clearance have unwittingly been included, the publisher will be pleased to make amends at the earliest possible opportunity.