

Candidates answer on the Question Paper.

No Additional Materials are required.

READ THESE INSTRUCTIONS FIRST

Write your Centre number, candidate number and name on all the work you hand in.

Write in dark blue or black pen.

You may use a pencil for any diagrams or graphs.

Do not use staples, paper clips, highlighters, glue or correction fluid.

DO NOT WRITE IN ANY BARCODES.

Answer all questions.

At the end of the examination, fasten all your work securely together.

The number of marks is given in brackets [] at the end of each question or part question.

For Examiner's Use	
1	
2	
3	
4	
5	
6	
7	
8	
9	
Total	

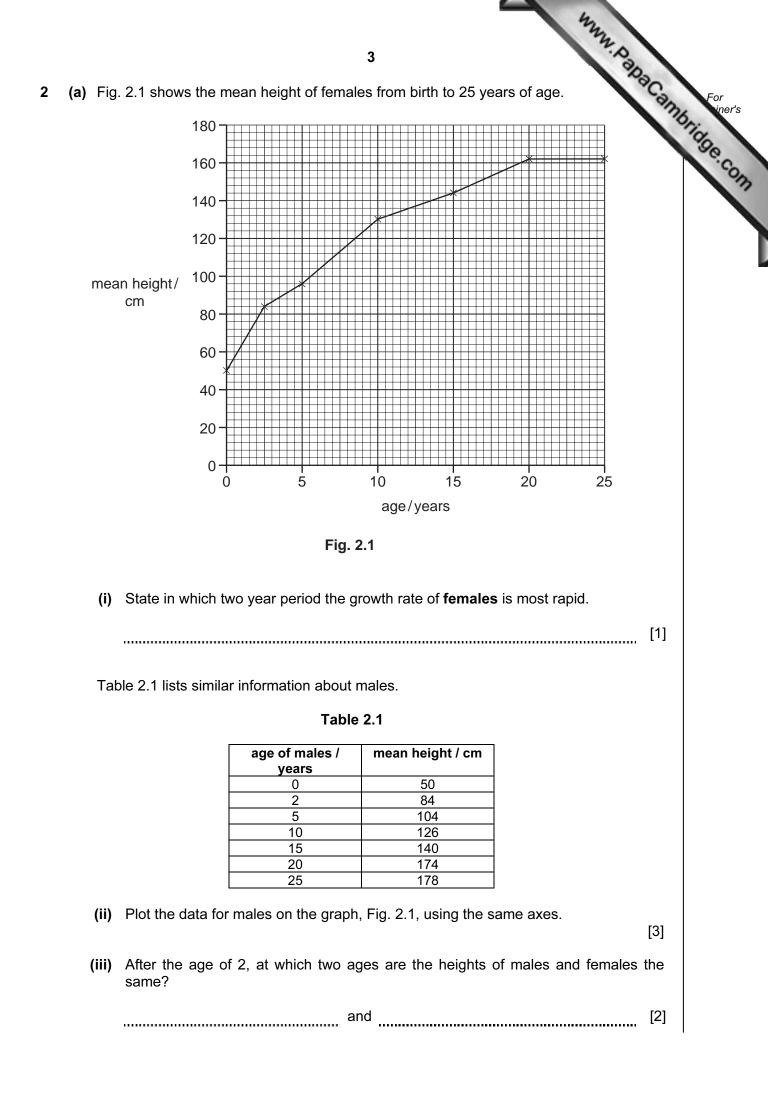
This document consists of 17 printed pages and 3 blank pages.



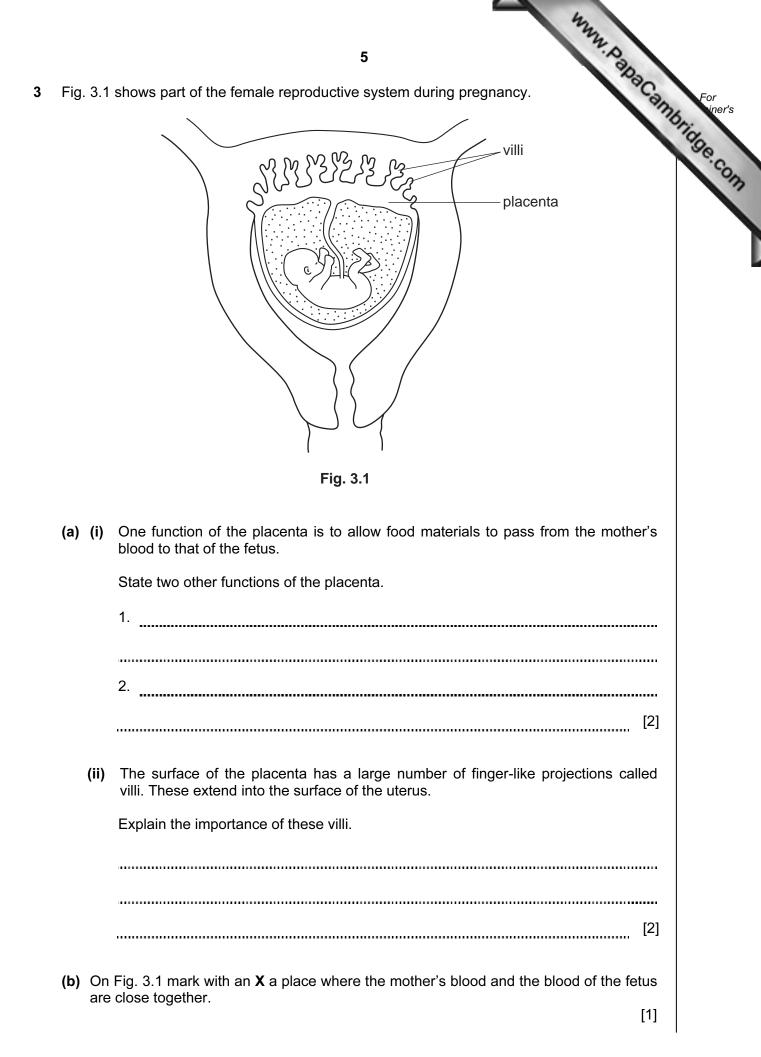
			man	
		2	. Salar	2
Non-living th organisms.	ings, such as a tru	uck, have features that see	em to be similar to those	aCanne
	ds from the list on the list of the list o	of characteristics of living	em to be similar to those of things and match them to movement	the
excreti	on	growth	movement	
ทเ	utrition	respiration	sensitivity	
A truck need	s to have a supply	of diesel put into its fuel ta	nk, similar to the need for	
	in anim	als. When this fuel is burnt	exhaust fumes are removed,	
like the proce	ess of	in animals.	Energy is released when this	
fuel is burnt.	This matches the p	process of	in both anir	nals
and plants.	This energy is us	ed to turn the wheels of the	e truck, like the process of	
	in a	nimals.		

[4]

[Total: 4]

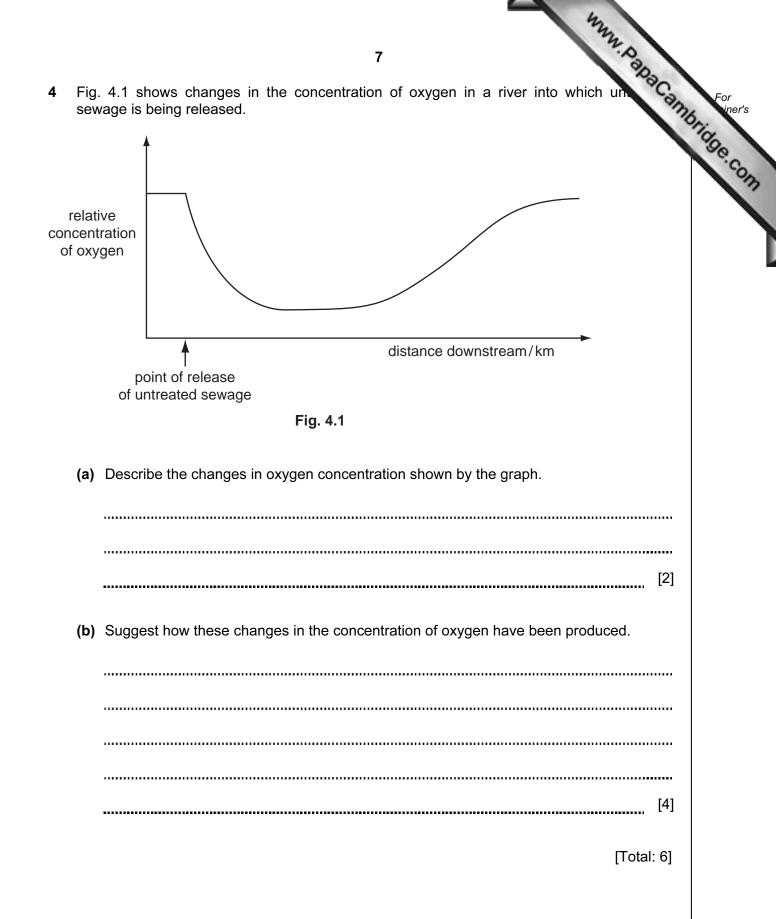


		4	
(b)		4 ring the teenage years of both sexes changes happen to their bodies an aviour. State in which sex these changes normally occur first.	For
		State in which sex these changes normally occur first.	
		[1]	
	(ii)	Describe three of these changes that happen in males.	
		1.	
		2.	
		2	
		3.	
		[3]	
	(iii)	Name the hormone that triggers these changes in males.	
		[1]	
	(iv)	State the name given to this stage of development that happens during the teenage (adolescent) years.	
		[1]	
		[Total: 12]	



6 The blood supply of the mother and the fetus are separate. Suggest three reasons we this is important for the fetus.	For
The blood supply of the mother and the fetus are separate. Suggest three reasons we this is important for the fetus.	oridge
1	
2.	
3.	
	-

[Total: 8]



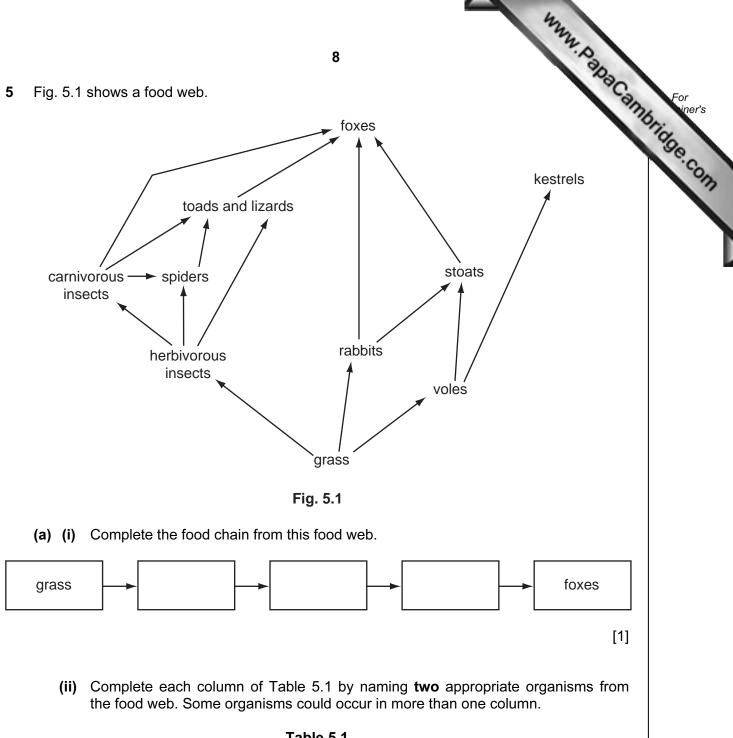


Table 5.1	

consumer	carnivore	herbivore

[3]

(b) The overuse of some pesticides can make the eggs of birds of prey, such kestrel, infertile. This may cause a large decrease in the population of kestrels.

www.papaCambridge.com Predict and explain the possible effects this could have on populations of stoats and rabbits in the food web, Fig. 5.1.

stoats rabbits [4]

- (c) About 20 years ago a failure at a nuclear plant resulted in the release of radioactive material into the atmosphere. The radioactive material was deposited on grasslands over parts of Europe. Some of the radioactive chemicals got into organisms in the food web, Fig. 5.1. Not all of these radioactive chemicals taken in by organisms are excreted.
 - (i) Suggest which organism would have accumulated the highest concentration of radioactive chemicals and explain why this would happen.

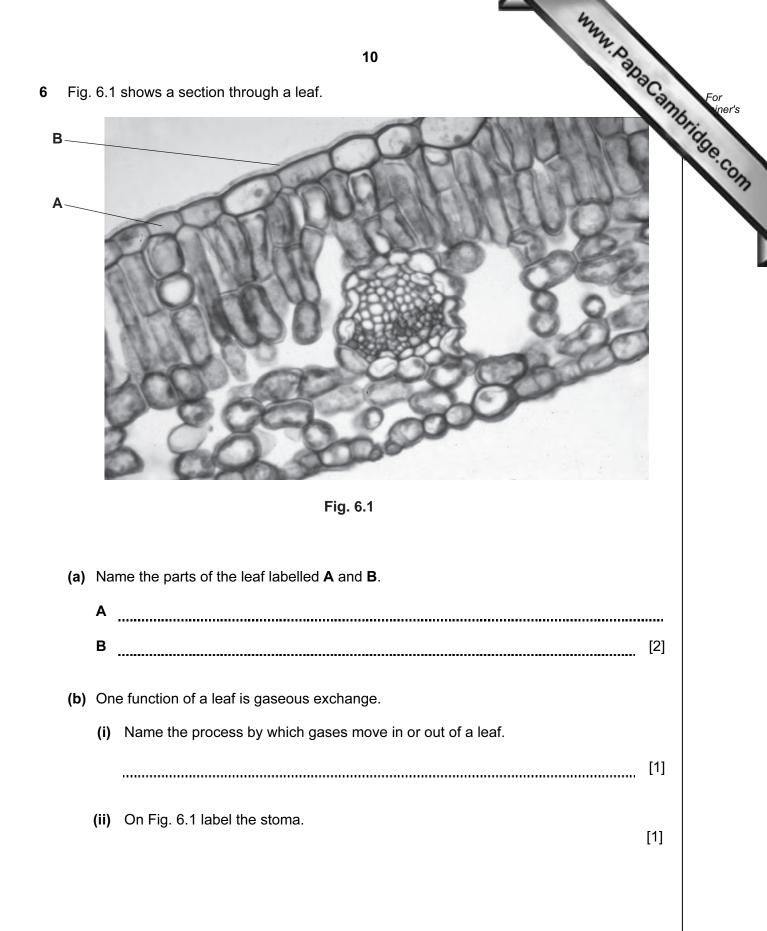
organism	
explanation	
	[3]

(ii) One of the radioactive chemicals present was strontium, which behaves very much like calcium in an animal's body. Suggest where this strontium would be found in high levels in an animal's body.

[1]

[Total: 12]

9



www.papaCambridge.com (iii) Complete Table 6.1 by placing a tick (\checkmark) in the appropriate column to she movement of gases or vapour through open stomata on a sunny, dry day. G reason for each of your answers.

Table 6	5.1
---------	-----

	moven	nent of gas or va	pour	reason for movement of gas
	into leaf	out of leaf	none	or vapour
carbon dioxide				
oxygen				
water vapour				

[3]

(iv) Suggest how the movement of water vapour might be different if it was raining.


[1]

(c) The vascular bundle delivers water to replace water lost by the leaf. On Fig. 6.1 name and label the tissue in the vascular bundle that does this.

[2]

[Total: 10]

		12 Describe how alcohol is produced by respiration of microorganisms during brewing	
7	(a)	Describe how alcohol is produced by respiration of microorganisms during brewing	For iner's
			Tidge.c.
			om
		[3]	
	(b)	Describe the possible effects that alcohol has on the human body.	
		[3]	
		[Total: 6]	



(b) Fig. 8.2 shows the volume of oxygenated blood pumped out of the left ventre minute when the body is at rest and during exercise.

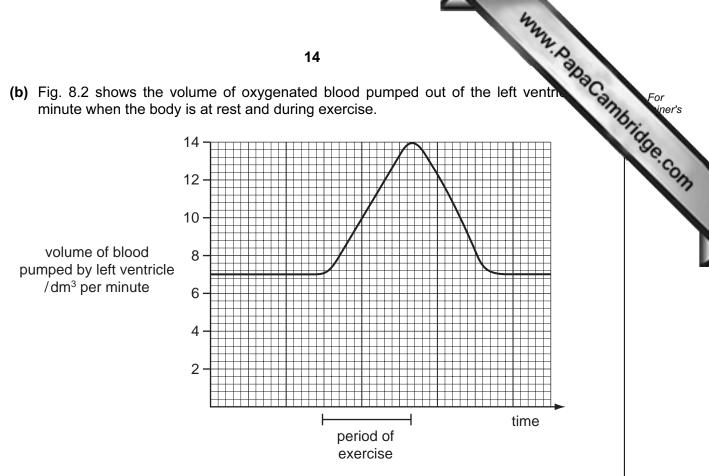
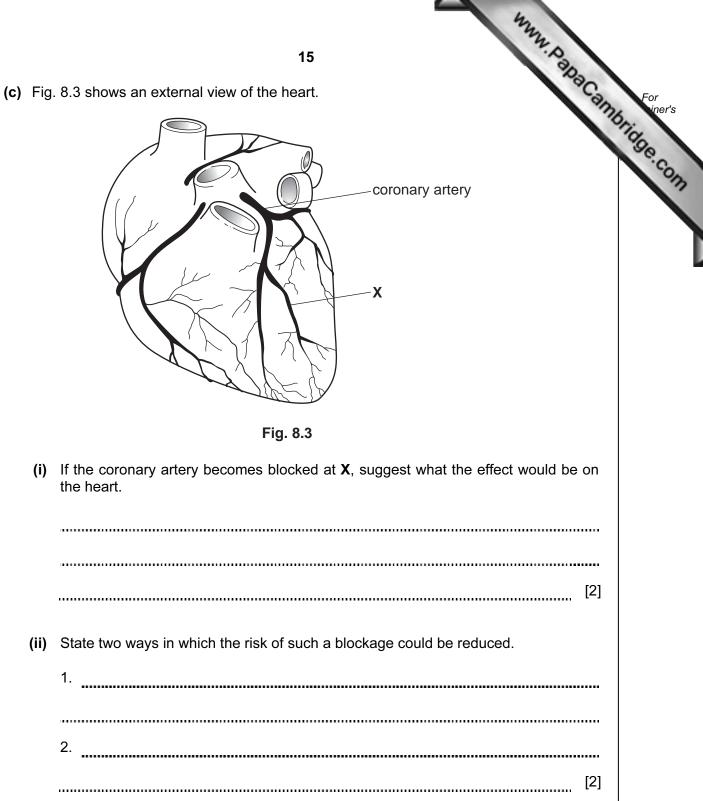


Fig. 8.2

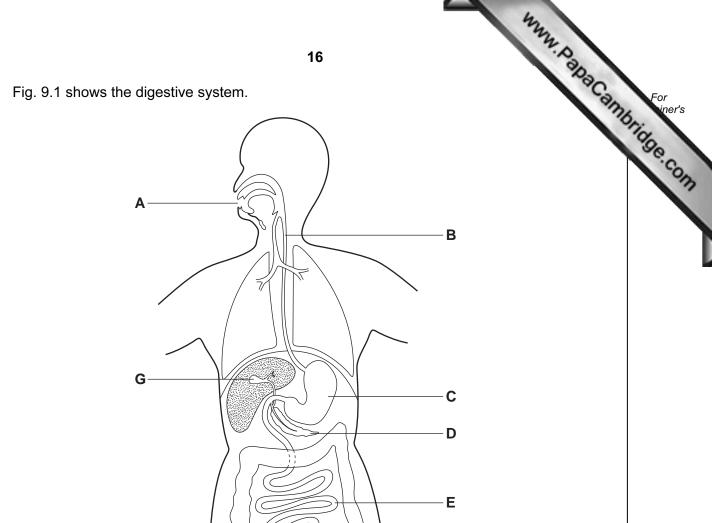
(i) What is the maximum increase in the volume of blood pumped out of the left ventricle during exercise?

[1] (ii) Explain the advantages of this increased flow of blood during exercise. _____

[4]



[Total: 13]



F

Fig. 9.1

9

	17 17	
(a)	Complete the following statements by selecting the appropriate letter from Fig. 9.	Can
	17 Complete the following statements by selecting the appropriate letter from Fig. 9. (i) Egestion happens at	[1]
	(ii) Pancreatic juice is formed at	[1]
	(iii) Villi are present at	[1]
	(iv) Bile is stored at	[1]
(b)	The stomach produces hydrochloric acid as well as enzymes. State two functions this acid in the stomach.	of
	1	
	2	
		[2]
(c)	Describe the roles of the liver in digestion and assimilation.	
		[3]
	[Total:	9]



BLANK PAGE



BLANK PAGE



BLANK PAGE

Copyright Acknowledgements:

Question 6

Fig. 6.1 © Dr Lawrence Jensen, University of Auckland.

Permission to reproduce items where third-party owned material protected by copyright is included has been sought and cleared where possible. Every reasonable effort has been made by the publisher (UCLES) to trace copyright holders, but if any items requiring clearance have unwittingly been included, the publisher will be pleased to make amends at the earliest possible opportunity.

University of Cambridge International Examinations is part of the Cambridge Assessment Group. Cambridge Assessment is the brand name of University of