

**CENTRE** 

**NUMBER** 

## UNIVERSITY OF CAMBRIDGE INTERNATIONAL EXAMINATIONS International General Certificate of Secondary Education

Moridge

| * |  |
|---|--|
| ~ |  |
| 4 |  |
| W |  |
| 9 |  |
| σ |  |
| 7 |  |
| σ |  |
| _ |  |
| 0 |  |
| _ |  |

| BIOLOGY      | 0610/21           |
|--------------|-------------------|
| Paper 2 Core | May/June 2010     |
|              | 1 hour 15 minutes |

CANDIDATE NUMBER

Candidates answer on the Question Paper.

No Additional Materials are required.

## **READ THESE INSTRUCTIONS FIRST**

Write your Centre number, candidate number and name on all the work you hand in.

Write in dark blue or black pen.

You may use a pencil for any diagrams or graphs.

Do not use staples, paper clips, highlighters, glue or correction fluid.

DO **NOT** WRITE IN ANY BARCODES.

Answer all questions.

At the end of the examination, fasten all your work securely together.

The number of marks is given in brackets  $[\ ]$  at the end of each question or part question.

| For Exam | iner's Use |
|----------|------------|
| 1        |            |
| 2        |            |
| 3        |            |
| 4        |            |
| 5        |            |
| 6        |            |
| 7        |            |
| 8        |            |
| 9        |            |
| Total    |            |

This document consists of 15 printed pages and 1 blank page.



**1** Fig. 1.1 shows two cells.

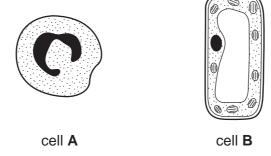


Fig. 1.1

| (a) (i) S        | tate where, in a humar          | n, a cell of type <b>A</b> wou | uld normally be found         | i.           |
|------------------|---------------------------------|--------------------------------|-------------------------------|--------------|
|                  |                                 |                                |                               | [1]          |
| (ii) S           | tate where, in a plant,         | a cell of type <b>B</b> would  | d be found.                   |              |
|                  |                                 |                                |                               | [1]          |
| <b>(b)</b> Use o | only words from the list        |                                |                               |              |
| air              | cellulose                       | chloroplasts                   | membrane                      | mitochondria |
|                  |                                 |                                |                               |              |
| nucleus          | starch                          | vacuole                        | wall                          | cell sap     |
|                  |                                 |                                |                               |              |
| Cell <b>E</b>    | <b>3</b> has a thick outer laye | er called the cell             |                               |              |
| made             | of                              | . The cytop                    | olasm of cell <b>B</b> contai | ns many      |
|                  | tha                             | at are used in the pro         | cess of photosynthes          | sis. The     |
| large            | permanent                       | is f                           | ull of                        | and          |
| this h           | elps to maintain the sh         | nape of the cell.              |                               |              |
|                  |                                 |                                |                               |              |

[5]

y of a ma. For iner's

[Total 11]

(c) Fig. 1.2 shows structures that produce urine and excrete it from the body of a ma

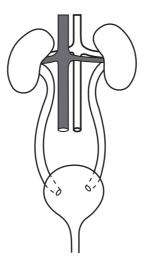


Fig. 1.2

| (i)  | On Fig. 1.2, label and name <b>one</b> organ.   | [1]  |
|------|---|------|
| (ii) | Use examples from Fig. 1.2 to explain the difference between the terms <i>organ</i> a <i>organ system</i> . | nd   |
|      |   | •••• |
|      |   |      |
|      |   | [3]  |
|      |   |      |

www.PapaCambridge.com

Table 2.1 shows some of the external features of the five classes of vertebrates. 2

Complete the table by placing a tick  $(\checkmark)$  to indicate if each class has the feature.

Table 2.1

| class of vertebrate | external<br>ear flap | feathers or fur | scaly skin | two pairs of limbs |
|---------------------|----------------------|-----------------|------------|--------------------|
| amphibians          |                      |                 |            |                    |
| birds               |                      |                 |            |                    |
| fish                |                      |                 |            |                    |
| mammals             |                      |                 |            |                    |
| reptiles            |                      |                 |            |                    |

[5]

[Total: 5]

3 Rain forests are the natural vegetation in areas with high rainfall.

Tropical rain forest is being cut down in many parts of the world to clear land for agriculture. The soil of the rain forest allows water to drain through it very rapidly.

Table 3.1 shows the yield of cotton crops, grown under three different conditions, on land cleared of rain forest.

Table 3.1

|                                    | yield of cotton / kg per hectare |  |   |
|------------------------------------|----------------------------------|--|---|
| years since the forest was cleared | no fertiliser added to the soil  | fertiliser added to soil during year 1 | chopped grass<br>added to the soil<br>during year 1 |
| 1                                  | 200                              | 398                                    | 220   |
| 2                                  | 180                              | 790                                    | 1460  |
| 3                                  | 120                              | 700                                    | 980   |

| (a) | (i) | What happened to the yield of cotton over the three years if no fertiliser was<br>to the soil? |     |
|-----|-----|--|-----|
|     |     |  |     |
|     |     |  | [1] |

|     | (ii)       | Suggest possible reasons for this change in the yield of cotton.   | Cal     |
|-----|------------|--|---------|
|     |            |  |         |
|     |            |  | <br>[2] |
|     | <i>a</i> s |  |         |
| (b) | (i)        | What happened to the yield of cotton when fertiliser was added to the soil in year 1?  |         |
|     |            |  |         |
|     | (ii)       | Suggest why excessive quantities of fertiliser should not be added to the soil.  | [1]     |
|     | ( )        |  |         |
|     |            |  |         |
|     |            |  |         |
|     |            |  | [2]     |
| (c) |            | opped grass added to the soil has little effect on the crop yield in year 1. ggest why it has much greater effect on the yield in years 2 and 3. |         |
|     |            |  |         |
|     |            |  |         |
|     |            |  | <br>[2] |
|     | •••••      |  | [-]     |

For iner's

[Total: 8]

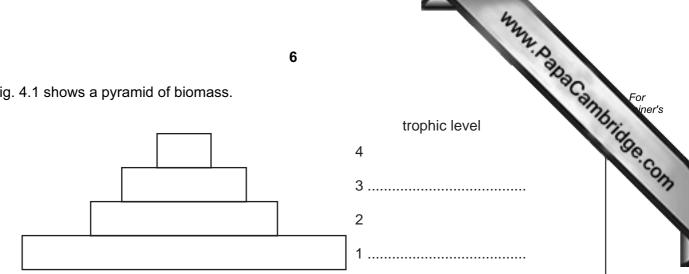


Fig. 4.1

- (a) On Fig. 4.1, name trophic levels 1 and 3.
- (b) Fig. 4.2 shows a food web of a freshwater pond and Fig. 4.3 shows the same pyramid of biomass as was shown in Fig. 4.1.

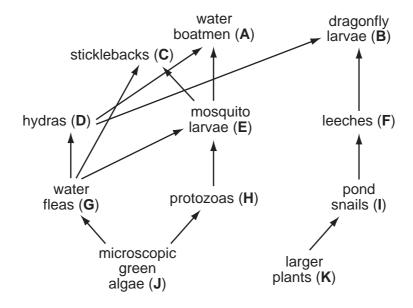


Fig. 4.2

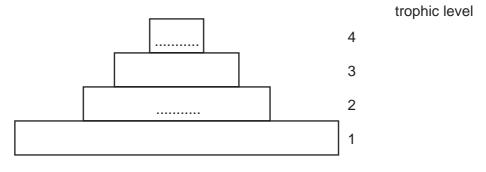


Fig. 4.3

(i) In the boxes for trophic levels 2 and 4 in Fig. 4.3, write the letters (A to K) of all the organisms that are members of these trophic levels. [2]

[2]

| (ii) | An outbreak of a bacterial disease that affects only mosquito larvae occurred pond. Predict and explain <b>two</b> of the effects this might have on the hypopulation. |
|------|--|
|      |  |
|      |  |
|      |  |
|      | [4]  |

[Total: 8]

5 Fig. 5.1 shows an experiment to investigate the conditions needed for germination.

Tubes A, B, C and D are at room temperature and tube E is in a freezer.

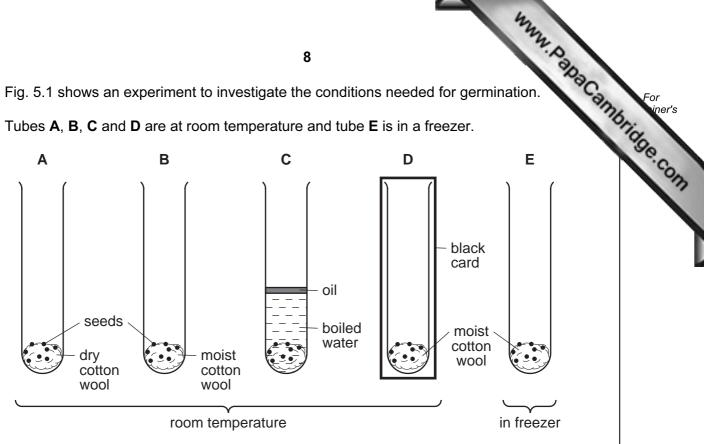


Fig. 5.1

| (a) | Sta  | te three of the environmental conditions this experiment is investigating.  |
|-----|------|---|
|     | 1.   |   |
|     | 2.   |   |
|     | 3.   | [3]   |
| (b) |      | dict in which <b>two</b> tubes the seeds will germinate.  |
|     |      | [2]   |
| (c) | Nuc  | clear and cell division happen during germination.  |
|     | (i)  | Name the type of nuclear division that takes place during the growth of a seedling.   |
|     |      | [1]   |
| (   | (ii) | State how the number of chromosomes in each of the new cells compares with the number of chromosomes in the original cells. |
|     |      | [1]   |

www.PapaCambridge.com

(d) Fig. 5.2 shows the changes in the dry mass of a broad been seed in the first fix after planting.



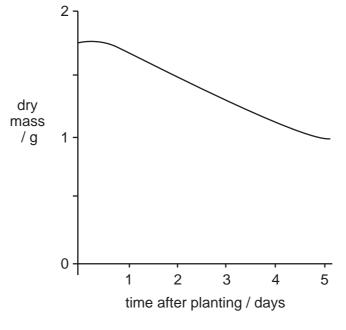


Fig. 5.2

| the seed in the first live days after planting. |     |
|---|-----|
|   |     |
|   |     |
|   | LO. |

Describe and suggest an explanation for the changes that happen to the dry mass of

[Total: 10]

(b) (i) Name the structures M and N.

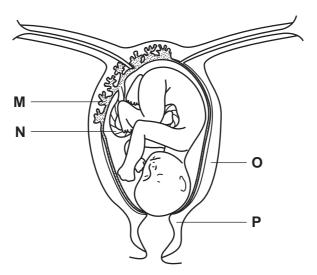


Fig. 6.1

- (a) The fetus developed from a fertilised egg cell. Place an X on the diagram where an egg cell is normally fertilised.[1]
- - (ii) Describe the role of structure M in gaseous exchange.
- (c) Describe how the structures labelled O and P are involved in the birth of the baby.

  structure O

  structure P

[2]

www.PapaCambridge.com

| (1)  | with HIV, by the time it is born.   |
|------|---|
|      | Suggest <b>two</b> ways this may happen.  |
|      |   |
|      |   |
|      | [2]   |
| (ii) | Apart from avoiding infections, describe two other ways that a pregnant mother can help her baby develop healthily. |
|      | 1   |
|      |   |
|      | 2   |
|      | [2]   |
|      |   |

[Total: 12]

**BLANK PAGE** 

www.PapaCambridge.com

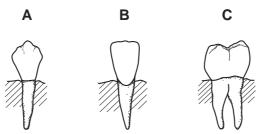


Fig. 7.1

| (a) | (i)  | Nar   | ne the types of teeth labelled <b>A</b> and <b>B</b> .           |     |
|-----|------|-------|--|-----|
|     |      | Α     |  |     |
|     |      | В     |  | [2] |
|     | (ii) | Stat  | te where in the jaw tooth type <b>C</b> is found.                |     |
|     |      |       |  | [1] |
|     |      |       |  |     |
| (b) | Exp  | lain  | how regular brushing helps to prevent tooth decay.               |     |
|     |      |       |  |     |
|     |      |       |  |     |
|     |      |       |  |     |
|     |      |       |  |     |
|     |      |       |  | [3] |
| (c) | Exp  | olain | the roles of chewing and of enzymes in the process of digestion. |     |
|     |      |       |  |     |
|     |      |       |  |     |
|     |      |       |  |     |
|     |      |       |  |     |
|     |      |       |  | [4] |

[Total: 10]

www.PapaCambridge.com

Fig. 8.1 shows the route taken by blood around the body. 8

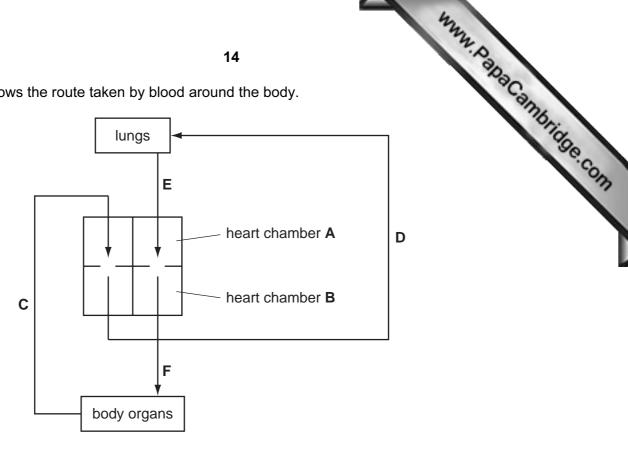


Fig. 8.1

| (a) | (i) | Name the | heart | chambers | A and | d <b>B</b> . |
|-----|-----|----------|-------|----------|-------|--------------|
|-----|-----|----------|-------|----------|-------|--------------|

|      | Α  |
|------|--|
|      | B[2  |
| (ii) | Use information shown in Fig. 8.1 to identify the type of blood vessel <b>C</b> as either arrartery or a vein. |
|      | type of vessel   |
|      | reason   |
|      | [2   |

| (b) (i) | vessels <b>C</b> and <b>E</b> .  1.   | For<br>iner's |
|---------|---|---------------|
|         | 2. [2]  |               |
| (ii)    | Suggest and explain which of the four blood vessels contains blood at the highest pressure. |               |
|         |   |               |
|         | [2] [Total: 8]  |               |

|     |                     |                 | 10                           | Q.                                |
|-----|---------------------|-----------------|------------------------------|-----------------------------------|
| (a) | Nan                 | ne two human se | ense organs and an environm  | nental stimulus that each detects |
|     | sen                 | se organ 1      |                              |                                   |
|     | stimulus it detects |                 |                              |                                   |
|     | sen                 | se organ 2      |                              |                                   |
|     | stimulus it detects |                 |                              | [2]                               |
| (b) | (i)                 | Tropisms occur  | in plants. State the meaning | of the term tropism.              |
|     |                     |                 |                              |                                   |
|     |                     |                 |                              |                                   |
|     |                     |                 |                              | [2]                               |
|     | (ii)                | Complete Table  | 9.1 about tropisms in plants |                                   |
|     |                     |                 | Table 9.1                    |                                   |
|     |                     | stimulus        | name of tropism              | effect on plant shoot             |
|     |                     | gravity         |                              |                                   |
|     |                     | light           |                              |                                   |
|     |                     |                 |                              | [4]                               |
|     |                     |                 |                              | [Total: 8]                        |
|     |                     |                 |                              |                                   |
|     |                     |                 |                              |                                   |
|     |                     |                 |                              |                                   |
|     |                     |                 |                              |                                   |
|     |                     |                 |                              |                                   |
|     |                     |                 |                              |                                   |
|     |                     |                 |                              |                                   |

Copyright Acknowledgements:

Permission to reproduce items where third-party owned material protected by copyright is included has been sought and cleared where possible. Every reasonable effort has been made by the publisher (UCLES) to trace copyright holders, but if any items requiring clearance have unwittingly been included, the publisher will be pleased to make amends at the earliest possible opportunity.