

CANDIDATE NAME

**CENTRE** 

**NUMBER** 

## UNIVERSITY OF CAMBRIDGE INTERNATIONAL EXAMINATIONS International General Certificate of Secondary Education

White con

1 hour 15 minutes

ŀ	
5	
>	
N О	
1	
Л	
0	
•	
О	
л	

BIOLOGY	0610/32
Paper 3 Extended	May/June 2010

CANDIDATE NUMBER

Candidates answer on the Question Paper.

No Additional Materials are required.

## **READ THESE INSTRUCTIONS FIRST**

Write your Centre number, candidate number and name on all the work you hand in.

Write in dark blue or black pen.

You may use a pencil for any diagrams or graphs.

Do not use staples, paper clips, highlighters, glue or correction fluid.

DO NOT WRITE IN ANY BARCODES.

Answer all questions.

At the end of the examination, fasten all your work securely together.

The number of marks is given in brackets [ ] at the end of each question or part question.

For Examiner's Use		
1		
2		
3		
4		
5		
6		
Total		

This document consists of 14 printed pages and 2 blank pages.



(a) Define the terms sensitivity and involuntary action. 1

2 www. Par	
Define the terms sensitivity and involuntary action.	For iner's
sensitivity	Tide Con
involuntary action	
	[3]

Fig. 1.1 shows the reflex arc for the knee jerk reflex.

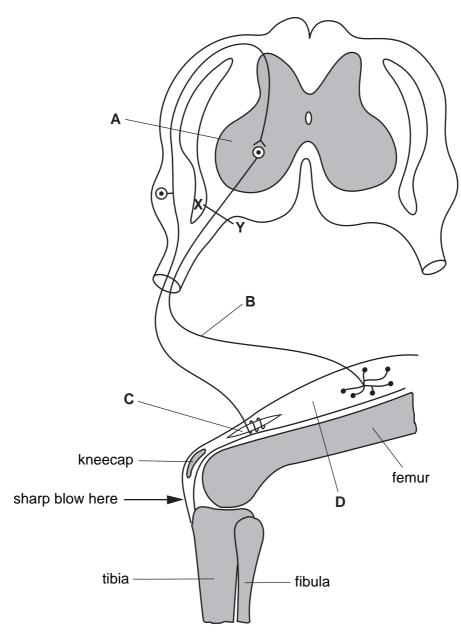


Fig. 1.1

		Name parts A to D.  A  B  C	
)	(i)	Name parts A to D.	2
		Α	TOPE
		В	
		c	
		D [4	4]
	(ii)	Nerve cells use active transport to move ions across their cell membranes.	
		Explain what is meant by the term active transport.	
			•••
			•••
		[2	2]
:)	Exp at <b>X</b>	olain what would happen to the reflex shown in Fig. 1.1 if the nerve was cut acros	S
		[;	31

(d) Fig. 1.2 shows the grasping reflex of a baby.

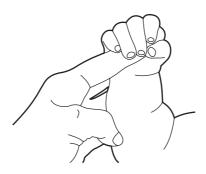


Fig. 1.2

Suggest why it is a good idea to test a baby's reflexes immediately after birth.	
	[1]

[Total: 13]

www.PapaCambridge.com

**2** Fig. 2.1 shows the root systems of two species of desert plant, **A** and **B**.

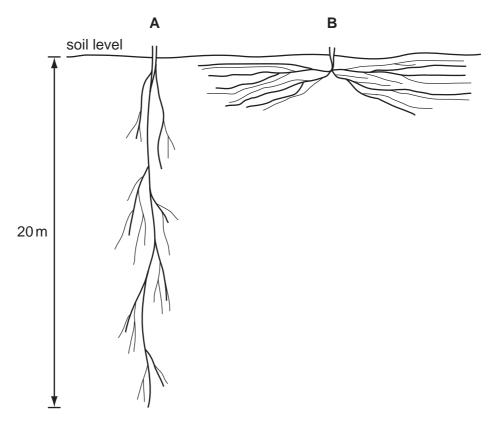


Fig. 2.1

(a)	Describe the two root systems shown in Fig. 2.1 <b>and</b> explain how each is an ada for survival in a desert ecosystem.
	[4]
(b)	Describe <b>and</b> explain two ways in which the <b>leaves</b> of desert plants reduce water loss in transpiration.
	1
	2.
	[4]
(c)	Xylem and phloem are transport tissues in plants. They transport substances from organs that are known as sources to organs known as sinks.
	Complete the table to show:
	<ul> <li>two substances being transported in each tissue</li> <li>an organ that is a source for substances being transported in each tissue</li> </ul>

- an organ that is a sink for substances being transported in each tissue.

tissue	substances being transported	source of substances in the plant	sink for substances in the plant
xylem	2		
phloem	2		

[6] [Total: 14]

The highest yields of potatoes are obtained in the USA. In Bangladesh they are very 3 lower. Scientists investigated the effects of improving soil fertility on the growth and y of potatoes in Bangladesh.

www.PapaCambridge.com They carried out an investigation by dividing a field into four plots, E to H. The potatoes in each plot received different treatments:

- E no fertiliser or manure
- **F** manure only
- **G** chemical fertiliser only
- **H** manure and chemical fertiliser

The scientists measured different aspects of growth and final yield of the potato plants. Their results are shown in Table 3.1.

Table 3.1

plot	treatment	mean plant height at maturity / cm	mean fresh mass of potato tubers per plant / g	yield of potato tubers / tonnes per hectare
E	no fertiliser or manure	46.2	190.0	12.6
F	manure only	59.3	285.0	19.3
G	chemical fertiliser only	66.1	320.5	21.2
Н	manure and chemical fertiliser	71.5	365.0	24.3

(a) (i) The yield of potato tubers was greater in plot H than in plot E.

Calculate the difference in yield as a percentage of the yield in plot **E**. Show your working.

	Answer =	%	[2]
(ii)	Suggest <b>and</b> explain the importance of increased plant height in the tubers.	production	on of
			1

[2]

	(iii)	Describe the effect of adding manure and chemical fertilisers on the yield of tubers.
		[3]
	(iv)	Manure and chemical fertilisers provide plants with nitrate ions. Explain how extra nitrate ions in the soil may have increased the yield of the potatoes.
		[2]
	(v)	State why plot <b>E</b> was included in this investigation.
		[1]
(b)	Disc	cuss the advantages and disadvantages of adding chemical fertilisers to crops.
		[5]

[Total: 15]

www.papaCambridge.com When bacteria are spread onto agar in a Petri dish they form colonies. Each colony to from one bacterium. Fig. 4.1 shows an investigation into antibiotic resistance in a specie bacterium that causes disease.

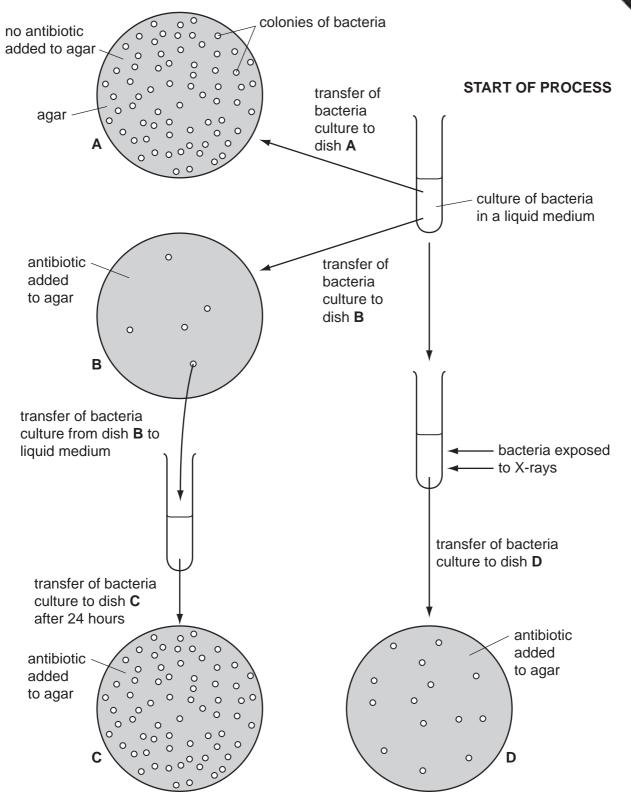


Fig. 4.1

	9 Explain what is meant by the term antibiotic.	
	9	
(a)	Explain what is meant by the term antibiotic.	Can
		[2]
(b)	Explain why	
	(i) only a few bacteria grew in dish <b>B</b> compared with dish <b>A</b> ,	
		[1]
	(ii) more bacteria grew in C than in B.	
		[1]
(c)	Fig. 4.1 shows the effect of an antibiotic on a species of disease-causing bacterium.	
	Suggest why antibiotics should not be used too often.	
		[2]
(d)	Explain the possible effect of the X-rays on the bacteria.	
		••••
		[3]

(e)	State two ways in which the <b>structure</b> of a bacterium differs from the <b>structure</b> virus.	For iner's
	State two ways in which the <b>structure</b> of a bacterium differs from the <b>structure</b> virus.  1.  2. [2]	Tage COM
(f)	Human Immunodeficiency Virus (HIV) infects cells of the immune system.  Describe the effects of HIV on the immune system.	
	[4]	

[Total: 15]

**5** Fig. 5.1 shows a capillary inside a tissue.

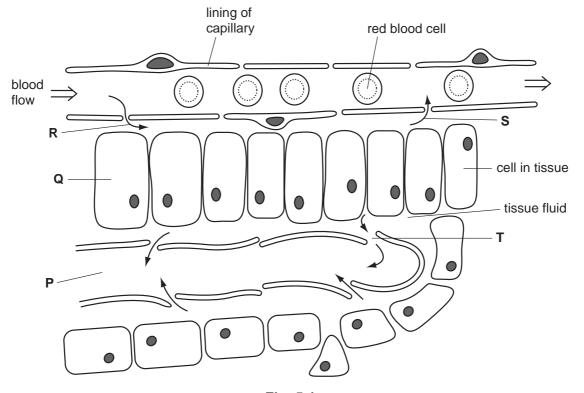


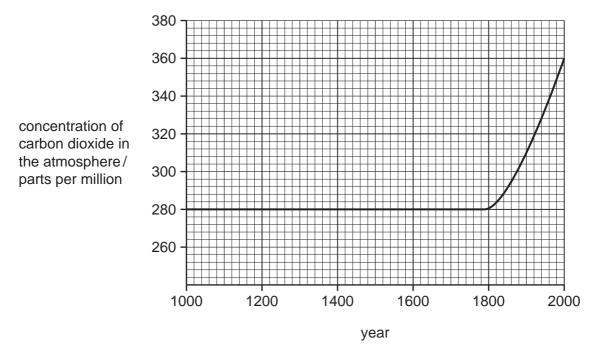
Fig. 5.1

(a)	(i)	State how oxygen passes from the capillary into cell <b>Q and</b> describe the function this gas in a cell.
		[O]
		[2]
	(ii)	Name two substances required by cells, <b>other than oxygen</b> , that pass from the blood to the tissue fluid at <b>R</b> .
		1.
		2. [1]
1	(iii)	Name two substances ${\it produced by cells}$ that pass from the tissue fluid to the blood at ${\it S}$ .
		1
		2. [1]
(b)	1	h reference to Fig. 5.1, describe and explain <b>two</b> ways in which capillaries are apted to their function.
	•••••	[4]
(c)	Tiss	sue fluid drains into vessel <b>P</b> at <b>T</b> and eventually returns to the blood.
	(i)	Name the type of vessel labelled <b>P</b> .
		[1]
	(ii)	Explain how fluid passes along these vessels.
		[1]

[Total: 10]

www.PapaCambridge.com 6 Carbon dioxide and methane are two important greenhouse gases. The effect of activities in increasing the concentration of greenhouse gases, such as carbon dioxide methane, is known as the enhanced greenhouse effect.

Fig. 6.1 shows the concentrations of carbon dioxide and methane in the atmosphere over the past 1000 years.



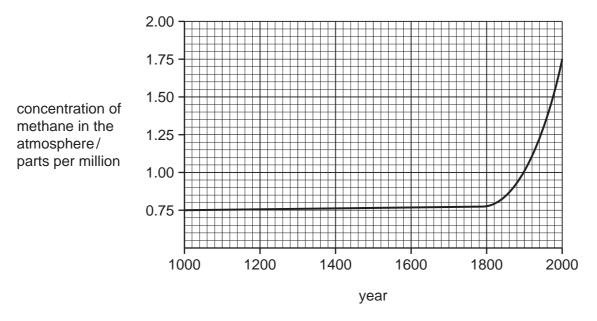


Fig. 6.1

(a)	Using information in Fig. 6.1, describe the trend in the concentrations of carbon and methane over the past 1000 years.	
	[3]	
(b)	Suggest <b>and</b> explain reasons for the trend in the concentrations of carbon dioxide and methane that you described in <b>(a)</b> .	
	[4]	
(c)	Explain how gases, such as those shown in Fig. 6.1, contribute to the greenhouse effect.	
	[3]	

(d)	People are encouraged to recycle materials, such as paper and plastics.
	Discuss the advantages of recycling materials, such as paper and plastics.
	[3]

ners Tide

[Total: 13]

**BLANK PAGE** 

www.PapaCambridge.com

16

## **BLANK PAGE**

www.PapaCambridge.com

Permission to reproduce items where third-party owned material protected by copyright is included has been sought and cleared where possible. Every reasonable effort has been made by the publisher (UCLES) to trace copyright holders, but if any items requiring clearance have unwittingly been included, the publisher will be pleased to make amends at the earliest possible opportunity.