

CANDIDATE NAME

CENTRE

Paper 3 Extended

UNIVERSITY OF CAMBRIDGE INTERNATIONAL EXAMINATIONS International General Certificate of Secondary Education

Tanide Con

BIOLOGY					06	10/31
NUMBER			NUMBER			

October/November 2010
1 hour 15 minutes

CANDIDATE

Candidates answer on the Question Paper.

No Additional Materials are required.

READ THESE INSTRUCTIONS FIRST

Write your Centre number, Candidate number and name on all the work you hand in.

Write in dark blue or black pen.

You may use a pencil for any diagrams or graphs.

Do not use staples, paper clips, highlighters, glue or correction fluid.

DO NOT WRITE IN ANY BARCODES.

Answer all questions.

At the end of the examination, fasten all your work securely together.

The number of marks is given in brackets [] at the end of each question or part question.

For Examiner's Use					
1					
2					
3					
4					
5					
6					
7					
Total					

This document consists of 18 printed pages and 2 blank pages.



Plowing For iner's

1 Fig. 1.1 shows a vertical section through a flower of soybean, *Glycine max*, following self-pollination. Fig. 1.2 shows part of the section at a higher magnification.

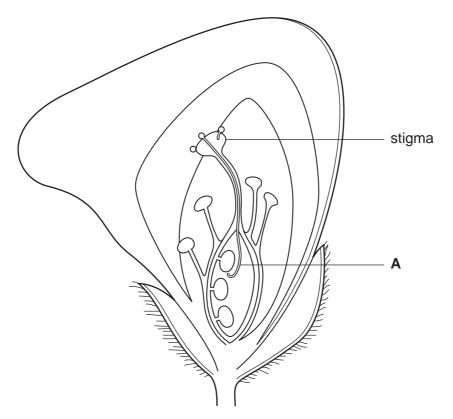


Fig. 1.1

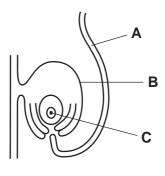


Fig. 1.2

(a) (i) Name the parts labelled A to C shown in Figs. 1.1 and 1.2.

Α	
В	
C	ſΊ

(ii) Describe what happens to the structures shown in Figs. 1.1 and 1.2 to be	oring or and oring orin
(ii) Describe what happens to the structures shown in Figs. 1.1 and 1.2 to be	oring Rac
fertilisation. You may refer to the structures labelled A to C by their lette wish.	
	[3]
(iii) Explain the advantages and disadvantages of self-pollination for flowering such as soybean.	
advantages	
disadvantages	
	[4]
(b) Soybean is a dicotyledonous plant.	
(i) Name the genus to which the soybean belongs.	
	[1]
(ii) State two features which are only found in dicotyledonous plants.	
1	
2.	[2]

[Total: 13]

ram that For iner's

2 The human menstrual cycle is controlled by four hormones. Fig. 2.1 is a diagram that shows the site of production and the target organs of these hormones.

hormone X

hormone Y

hormone Y

days 15 to 28 of the menstrual cycle

pituitary gland

LH secreted at day
12-13

progesterone

Fig. 2.1

(a)	(i)	Name hormones X and Y .	
-----	-----	---------------------------------------	--

(ii)

X		
Υ		[2]
Nar	me organ Z .	

(b)	Describe the roles of progesterone during the menstrual cycle and during pregna	For iner's
	Describe the roles of progesterone during the menstrual cycle and during pregna	Tide
		.com
		1
	[3]	
(c)	Many medical experts agree that breast-feeding of babies is better than bottle-feeding using formula milk.	
	State two advantages and one disadvantage of breast-feeding.	
	advantage 1	
	advantage 2	
	disadvantage	
	[3]	
	[Total: 9]	

(a)	Define the term aerobic respiration.
	[2]
Dur	ing exercise the movement of the ribcage enables air to enter the lungs.
(b)	Describe how the ribcage is moved during inspiration (breathing in) and explain how this causes air to enter the lungs.
	[4]
(c)	Explain how the ribcage returns to its resting position during expiration (breathing out).
	[2]

www.PapaCambridge.com Some students carried out an investigation on a 16-year old athlete. Table 3.1 shoresults of their investigation on the athlete's breathing at rest and immediately after minutes of running.

Ventilation rate is the volume of air taken into the lungs per minute.

Table 3.1

	at rest	immediately after 20 minutes of running
rate of breathing / breaths per minute	12	20
average volume of air taken in with each breath / dm ³	0.5	3.5
ventilation rate / dm³ per minute	6.0	

(d) (i) Calculate the ventilation rate of the athlete immediately after 20 minutes of running.

Write your answer in Table 3.1. [1]

(ii)	Explain finished	the	athlete	has	а	high	ventilati	on	rate	after	the	exercise	e has
		 		•••••									
		 											[5]

[Total: 14]

- The lymphatic system consists of:
 - thin-walled lymph vessels that drain tissue fluid from many organs of the body
 - lymph nodes that contain the cells of the immune system

www.PapaCambridge.com The fluid in the lymph vessels is moved in a way similar to the movement of blood in veins.

Fig. 4.1 shows part of the lymphatic system.

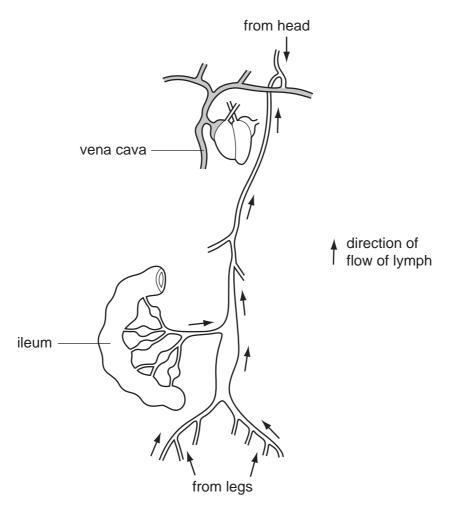


Fig. 4.1

(a)	Suggest how lymph is moved in the lymph vessels.
	[2]

	9	
(b)	After a meal rich in fatty foods, the lymph leaving the ileum is full of fat dropls	For
	Explain why there are fat droplets in the lymph leaving the ileum.	Bhid. ners
		Se. COW
	[2]	_

Lymph flows through lymph nodes. Fig. 4.2 shows the action of white blood cells in a lymph node when bacteria are present.

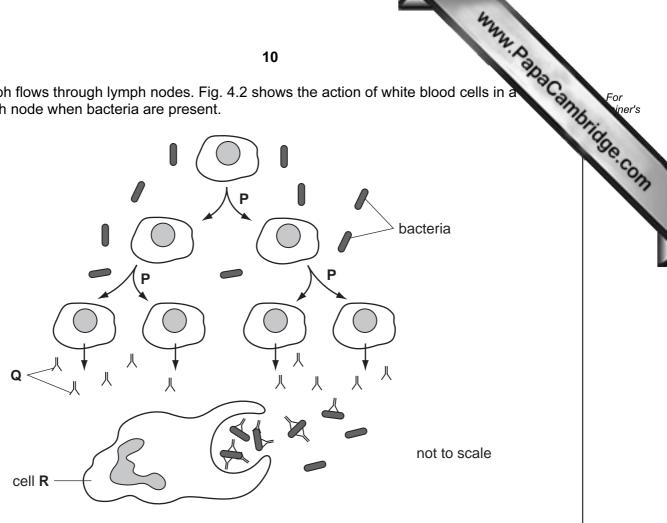


Fig. 4.2

(c)	(i)	Name the type of nuclear division shown at P in Fig. 4.2.	
			[1]
	(ii)	Name the molecules labelled Q in Fig. 4.2.	
			[1]
	(iii)	Describe how bacteria are destroyed by cell R .	
			[3]

BLANK PAGE

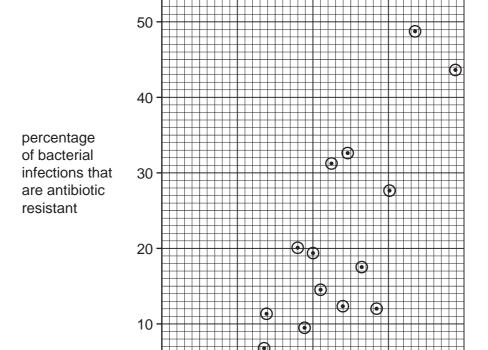
www.PapaCambridge.com

Question 4 continues on Page 12

60

www.PapaCambridge.com Antibiotics are used to treat bacterial infections. An investigation was carried out into effect of prescribing antibiotics on antibiotic resistance in 20 countries. Fig. 4.3 shows the results of this investigation. Each point represents the result for a country.





percentage of population taking antibiotics

2

3

Fig. 4.3

(d) Describe the results shown in Fig. 4.3. Credit will be given for using figures from

Fig. 4.3 to support your answer.	
	[3]

(e)	Many different antibiotics are used.
	Suggest why some antibiotics are used less frequently than others.
	[3]
	[Total: 15]

For iner's

5 Marine conservationists are concerned that fish stocks in the sea are decreasing. Dra measures will have to be taken to stop the extinction of many fish species.

Fig. 5.1 shows a marine food web. Tuna are large carnivorous fish that are an important human food. Dolphins may be caught in fishermen's nets and die.

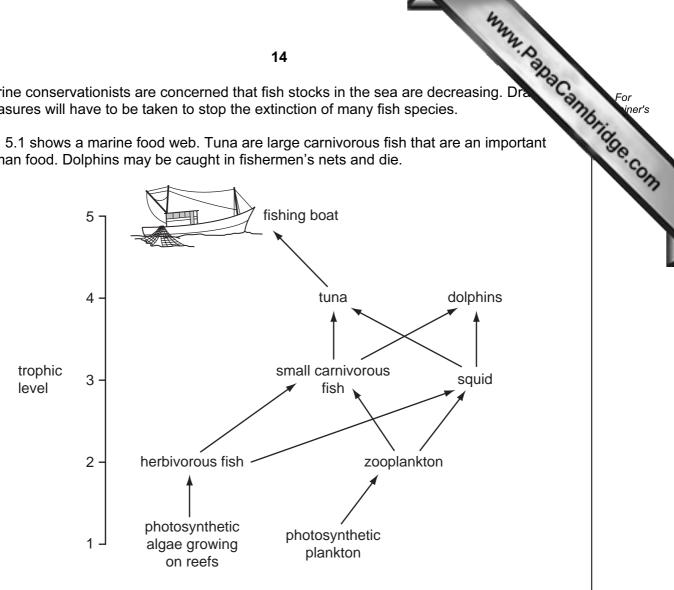


Fig. 5.1

(a) State the names given to trophic levels 1 and 3.

1	
3	[2]

(b)	Explain why it is more energy efficient for humans to eat herbivorous fish rather tuna.
	[3]
	[o]
(c)	Explain why it is necessary to conserve animals, such as tuna and dolphins, which are at trophic level 4.
	[4]
	[4]
(d)	Many seas are polluted by non-biodegradable plastics.
	Suggest the likely effects of this pollutant on the marine environment.
	[2]

[Total: 11]

- www.papaCambridge.com 6 Daphnia is a small arthropod animal found in freshwater. The population of Daphnia lake in Oregon (in the northern temperate region) was sampled at regular intervals between March and November in 2006 and 2007. During 2006 there were very few Daphnia in any of the samples. At the end of that year fish were removed from the lake.
 - The population of *Daphnia* in March, April and May 2007 was 1 animal per m³ of water sampled.
 - The population then increased exponentially to 100 000 per m³ at the beginning of July.
 - By the end of August the population had decreased to 10 000 per m³ and the population remained at this number until the end of November.
 - (a) Sketch a line on Fig. 6.1 to show the population of Daphnia from March to the end of November 2007. [3]

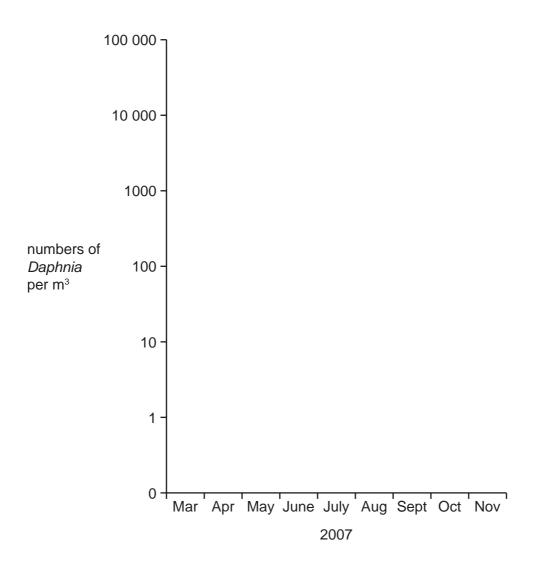


Fig. 6.1

(b)	Suggest why there were very few <i>Daphnia</i> present in the lake in 2006.	For iner's
		For iner's
		OM
	[2]	
(c)	Explain the changes in the population of <i>Daphnia</i> in 2007.	_
	[4]	
	[Total: 9]	

www.PapaCambridge.com Seeds of the mung bean, *Phaseolus aureus*, were germinated and grown in a dish foldays in the dark. The dish was then placed as shown in Fig. 7.1 **A**.

Fig. 7.1 **B** shows the seedlings after a further two days in the dark.

7

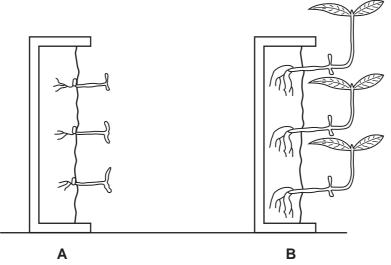


Fig. 7.1

(a)	Name the response shown by the roots in Fig. 7.1.
	[1]
(b)	Suggest why the seedlings were kept in the dark during this investigation.
	[1]
(c)	Explain why it is important for their early growth that the roots and shoots of seedlings respond in the way shown in Fig. 7.1 B .
	[2]

(d)	The response shown by the shoots in Fig. 7.1 B is coordinated by auxins.
	Explain how auxins bring about this growth response in shoots.
	[3]
(e)	Weed seedlings are sprayed with synthetic auxins to kill them.
	Suggest how these weedkillers spread throughout the plant.
	[2]

For iner's 20

BLANK PAGE

www.PapaCambridge.com

Copyright Acknowledgements:

Figure 4.3 © adapted from: World Health Organisation antibiotic graphs;

http://apps.who.int/medicinedocs/en/d/Js7920e/1.html http://apps.who.int/medicinedocs/ed/d/Js7920e/

http://apps.who.int/medicinedocs/collect/medicinedocs/pdf/s7920e/s7920e.pdf
© adapted from: http://cordis.europa.eu/inco/fp5/icons/pauly1.gif; Daniel Pauly; Fishing down marine food webs as an integrative concept; (University of British Columbia, Canada); ACP-EU Fisheries Research Report; Number 5; Page 8. Figure 5.1

Permission to reproduce items where third-party owned material protected by copyright is included has been sought and cleared where possible. Every reasonable effort has been made by the publisher (UCLES) to trace copyright holders, but if any items requiring clearance have unwittingly been included, the publisher will be pleased to make amends at the earliest possible opportunity.