

UNIVERSITY OF CAMBRIDGE INTERNATIONAL EXAMINATIONS International General Certificate of Secondary Education

dide con

*	
ū	
7	
9	
W	
G G	
08044	
∞	
0	
4	
4	

NAME		
CENTRE NUMBER	CANDIDATE NUMBER	

BIOLOGY 0610/62

Paper 6 Alternative to Practical

May/June 2012

1 hour

Candidates answer on the Question Paper

No Additional Materials are required.

READ THESE INSTRUCTIONS FIRST

Write your Centre number, candidate number and name on all the work you hand in.

Write in dark blue or black pen.

You may use a pencil for any diagrams or graphs.

Do not use staples, paper clips, highlighters, glue or correction fluid.

DO **NOT** WRITE IN ANY BARCODES.

Answer all questions.

At the end of the examination, fasten all your work securely together.

The number of marks is given in brackets [] at the end of each question or part question.

For Examiner's Use					
1					
2					
3					
Total					

This document consists of 9 printed pages and 3 blank pages.



enzyme For iner's

1 Apple tissue changes colour in the air. Apple cells are thought to contain an enzyme is a catalyst for the reaction:

Some students investigated this reaction.

The students cut a slice of apple with a knife as shown in Fig. 1.1.

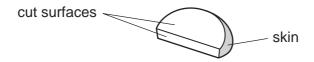


Fig. 1.1

This slice was broken into two pieces as shown in Fig. 1.2.




Fig. 1.2

Each piece was put into a different dish. The dishes were labelled 1 and 2.

A few drops of water were put on the cut surface and the broken surface of the piece of apple in dish 1.

A few drops of lemon juice were put on the cut surface and the broken surface of the piece of apple in dish **2**.

Every five minutes for 20 minutes the students observed the pieces of apple and recorded their observations in Table 1.1.

	3 Table 1.	1	ith lemon juice
dish 1 , apple	e with water	dish 2 , apple w	ith lemon juice
broken surface	cut surface	broken surface	cut surface
no change	very light brown	no change	no change

no change

no change

no change

no change

no change

no change

The lemon juice was tested with litmus paper. It changed colour from blue to red.

light brown

light brown with dark brown

patches

dark brown

time / minutes

5

10

15

20

no change

very light brown

light brown

(a)	Sta	te the meaning of this colour change.	
			[1]
(b)		ok at Table 1.1. Describe the differences between the appearance of the d faces in dish 1 and dish 2 during the experiment.	ut
			[1]
(c)	The	e colour changes are thought to involve enzyme activity.	
	(i)	Explain how the observations in Table 1.1 and your description in (b) support t statement.	his
			••••
			[3]

(ii)	Using your knowledge of enzyme activity, describe another experiment that test the idea that enzymes are involved in this colour change.
	[3]
(d) (i)	Look at Table 1.1. Describe the differences between the appearance of the broken surface and the cut surface in dish 1 during the experiment.
	[2]
(ii)	Cutting the apple with a knife damages cells, releasing the contents.
	Suggest, from the observations in Table 1.1 and your description in (d)(i) , how breaking instead of cutting the apple may affect the cells.
	[1]

[Total: 11]

2 The animals labelled **A** and **B** in Fig. 2.1 are both arthropods.




Fig. 2.1

(a) Make a large labelled drawing of the head of arthropod B

[5] **(b)** A and B belong to the same group of arthropods. (i) Name this group [1] (ii) State two visible features of A and B which show that they belong to this group 1 2 [2]

www.PapaCambridge.com (c) Fig 2.2 shows a trap which can be used to catch other insects such as fruit flies.

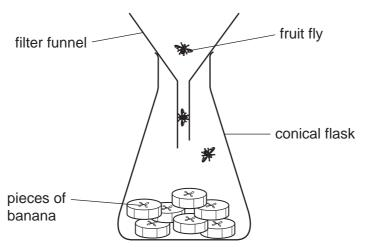


	Fig. 2.2													
(i)	Fruit flies feed on fruits such as bananas. Bananas contain carbohydrates.													
	Describe l carbohydra		you	could	safely	test	а	piece	of	banana	for	two	differen	t
							•••••							•
							•••••							•
							•••••						•••••	•
							•••••							•
													•••••	•
													· · · · · · · · · · · · · · · · · · ·	
													[6	;]
(ii)	Describe th	ne ob	serva	itions e	xpected	if th e	ese	two ca	rbol	nydrates	are p	oreser	nt.	
			•••••											
							•••••							

(d) Fig. 2.3 shows a banana and a similar fruit called a plantain.



Fig. 2.3

																[3]
							•••••									
Suggest plantain	an	investi	gation	i to	find	out	if fru	it flies	are	more	likely	to 1	reed	on	bana	na or

[Total: 19]

For iner's

Fig. 3.1 is a photograph of the flower of Amaryllis, *Hippeastrum aglaiae*. 3

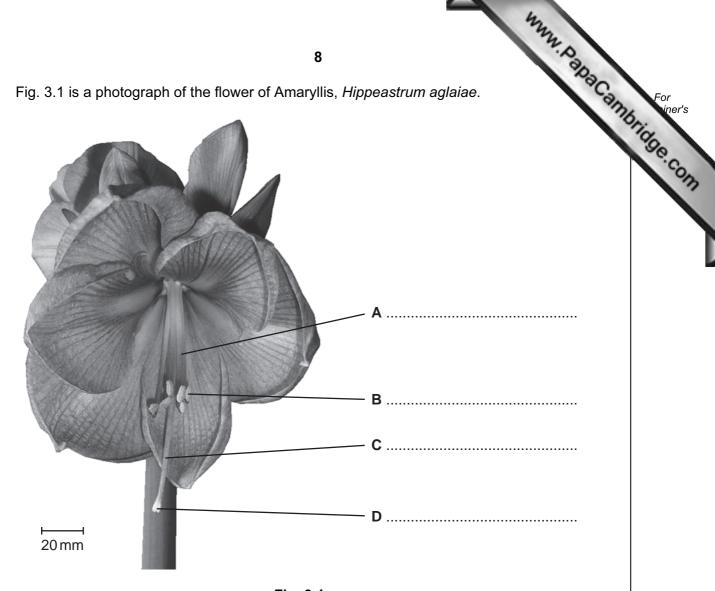


Fig. 3.1

(a) (i)	On Fig.3.1, name the parts of the flower labelled A , B , C and D .	
	Write your answers on the lines in Fig.3.1	[4]
Plant br	reeders use small paint brushes to pollinate flowers of Amaryllis artificially.	
(ii)	State the letter of the part from which the pollen is taken.	
		[1]
(iii)	State the letter of the part on which the pollen is put.	
		[1]
(iv)	State one visible feature in Fig. 3.1 which shows that this flower is usual pollinated by insects.	ally
		[1]

 $\times 200$

Fig. 3.2

(b)	Measure the length of a pollen grain in mm.		
	Length of pollen grainmm		
	Calculate the actual length of the pollen grain that you measured in mm.		
	Show your working.		
	actual length of pollen grain	mm	[3]
		[Total:	10

BLANK PAGE

www.PapaCambridge.com

BLANK PAGE

www.PapaCambridge.com

12

BLANK PAGE

www.PapaCambridge.com

Copyright Acknowledgements:

Question 2 Figure 2.1A Photograph

 $@\ Drosophila\ melanogaster;\ \underline{\text{http://www.thekitchen.com}}.$

Question 2 Figure 2.1B Photograph Question 2d Figure 2.3 Photograph Question 3a Figure 3.1 Photograph

© Iridomyrmex purpureus; http://en.wikipedia.org/wiki/Meat_ant.

© Banana and a plantain; http://www.grabemsnacks.com/what-is-a-plantain.html. © Olive Ford © UCLES.

Permission to reproduce items where third-party owned material protected by copyright is included has been sought and cleared where possible. Every reasonable effort has been made by the publisher (UCLES) to trace copyright holders, but if any items requiring clearance have unwittingly been included, the publisher will be pleased to make amends at the earliest possible opportunity.

University of Cambridge International Examinations is part of the Cambridge Assessment Group. Cambridge Assessment is the brand name of University of