

No Additional Materials are required.

READ THESE INSTRUCTIONS FIRST

Write your Centre number, candidate number and name on all the work you hand in.

Write in dark blue or black pen.

You may use a pencil for any diagrams or graphs.

Do not use staples, paper clips, highlighters, glue or correction fluid.

DO NOT WRITE IN ANY BARCODES.

Answer **all** questions.

Electronic calculators may be used.

You may lose marks if you do not show your working or if you do not use

At the end of the examination, fasten all your work securely together.

The number of marks is given in brackets [] at the end of each question or part question.

For Exam	iner's Use
1	
2	
3	
4	
5	
6	
Total	

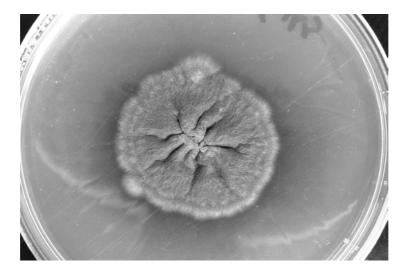
This document consists of **19** printed pages and **1** blank page.



1 The fungus, Trichophyton violaceum, reproduces asexually by releasing spores.

www.papaCambridge.com A single spore was placed in the centre of a Petri dish containing an agar medium w starch and protein.

Fig. 1.1 shows the fungus that grew from the spore.



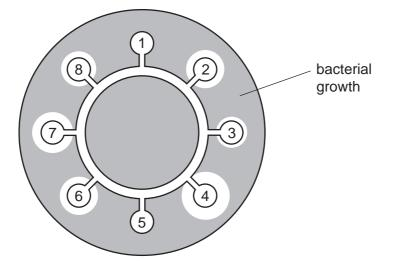


(a) State the name given to (i) the body of the fungus that grows from a single spore [1] (ii) the thin threads that make up the body of the fungus. [1] (b) Describe how a fungus, such as *T. violaceum*, obtains nutrients from the agar medium. [4]

www.papaCambridge.com Streptomyces, a soil bacterium, is a major source of antibiotics that are produce pharmaceutical companies. An antibiotic sensitivity test can be carried out to help do decide which antibiotic should be used to treat a specific disease, such as gonorrhoea.

Gonorrhoea bacteria isolated from a person are grown on an agar medium. A ring with eight different antibiotics (1 to 8) is placed on the agar medium and left for 24 hours at 35°C.

Fig. 1.2 shows the growth of bacteria on the agar medium after 24 hours.






(c) (i) Suggest why there is a clear area around some of the antibiotics.

..... [2] (ii) Explain why antibiotics 1 and 5 would not be chosen to treat the gonorrhoea infection. [2]

	4	
(iii)	4 People who take antibiotics should always be told to complete the treatment than stop taking the antibiotics when they feel better. Suggest why people are given this advice.	For
	Suggest why people are given this advice.	1996.C
	[2]	
	[Total: 12]	



Question 2 begins on page 6.

The glucose concentration of the blood is maintained within the range 80-90 mg per 2 $100 \,\mathrm{cm}^3$ blood.

www.papaCambridge.com Fig. 2.1 is a flow chart showing how the body responds to changes in the glucose concentration of the blood after the absorption of a carbohydrate-rich meal and during strenuous exercise.

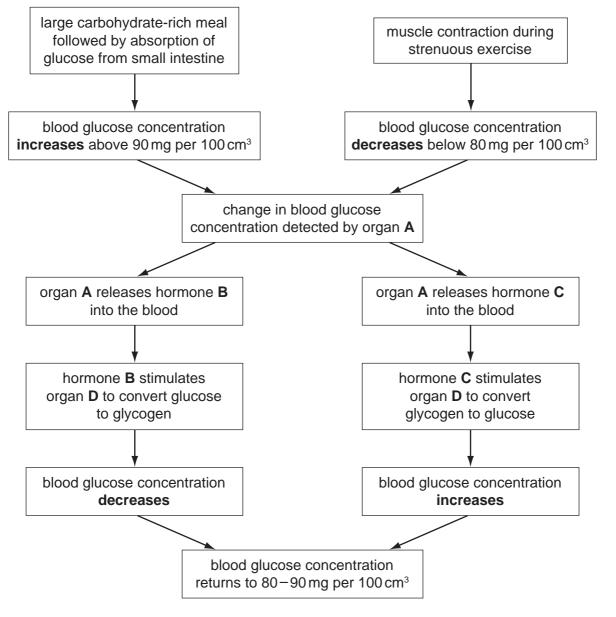


Fig. 2.1

		442
		7 me organ A and hormones B and C.
(a)	Nai	me organ A and hormones B and C.
	Α	
	в	
	С	[3]
(b)	(i)	Name organ D that stores glucose as glycogen.
		[1]
	(ii)	Suggest why glucose is converted to glycogen rather than kept as glucose inside the cells.
		[2]
(c)		me the type of control system used in homeostasis that returns the blood glucose icentration to 80–90 mg per 100 cm ³ .
		[1]
(d)	(BS ger	mal hormones are used in the production of milk and meat. Bovine somatotrophin ST) is used to increase milk production by cows. The hormone is produced by netically modified bacteria that contain the cattle gene for making BST. It is used in United States but is banned for use in the European Union.
	(i)	Outline how genes, such as the one for BST, are transferred from the cells of cattle (cows) to bacteria.
		[3]

			4444
			8
		(ii)	8 Suggest advantages and disadvantages of using hormones, such as BST, production of milk and meat. advantages
			advantages
			disadvantages
			101
			[3]
			[Total: 13]
3	(a)	Exp	lain the meaning of the term transpiration.
		•••••	[2]
	(b)	Roc	ot hair cells provide a large surface area for the absorption of water from the soil.
			lain, using the term water potential , how water is absorbed from the soil into root cells.
		•••••	[3]

www.papaCambridge.com Some plants are adapted for life in dry habitats where it can be very hot during the a very cold at night.

Fig. 3.1 shows some saguaro cacti from the Sonoran desert in Arizona and Mexico.

Fig. 3.2 shows the surface of the stem of a saguaro cactus.







Fig. 3.1



(c) Explain how two features, visible in Fig. 3.1 or Fig. 3.2, are adaptations to the conditions in the Sonoran desert.

feature 1		•••
		•••
		•••
feature 2		•••
		•••
	[[4]

	424	
	10	
(d)	10 The stomata of some desert plants, such as the saguaro cactus, open at nig close during the day. Explain how this allows the cacti to survive in the desert, but limits their growth rate.	For iner's
	Explain how this allows the cacti to survive in the desert, but limits their growth rate.	dge.co
		YM.
	[4]	
	[Total: 13]	



Question 4 begins on page 12.

	12 WWW. D	
4	Enzymes are biological catalysts.	For
	12 Enzymes are biological catalysts. (a) Define the term catalyst.	bridge.
		50
	Urease is an enzyme found in bacteria and in the seeds of some species of bean.	
	The enzyme catalyses the reaction:	
	urea + water carbon dioxide + ammonia	
	The production of ammonia increases the pH of the area around the bacteria. The formation of ammonia can be used to study the progress of the reaction by testing the pH of the surrounding medium with a pH indicator, such as Universal Indicator solution.	

Some students carried out an investigation to find out if there was urease in the seeds of four different species of bean.

- The germinating seeds were ground up in water and filtered to give an extract containing proteins.
- Each extract was added to a urea solution and kept at 30 °C for 30 minutes (tubes 1 to 4).
- Two more tubes (5 and 6) were included in the investigation.
- Samples were taken from the reaction mixture at five-minute intervals and tested with Universal Indicator solution.

The results are shown in Table 4.1.

test-tube	bean	urea	water	pro	esence		aline pl ninutes	H at int s	ervals	of 5
	species	solution	Water	0	5	10	15	20	25	30
1	soya	yes	no	×	×	×	×	~	~	~
2	mung	yes	no	×	×	×	×	×	×	×
3	jack	yes	no	×	×	×	~	~	~	~
4	broad	yes	no	×	×	×	×	×	×	×
5	soya	no	yes	×	×	×	×	×	×	×
6	no beans	yes	yes	×	×	×	×	×	×	×

Table 4.1

 \checkmark = alkaline pH \star = not alkaline pH

		13 Explain why the test-tubes were kept at 30 °C.
(b)	(i)	Explain why the test-tubes were kept at 30 °C.
		[2]
	(ii)	Explain why test-tubes 5 and 6 were included in the investigation.
		[2]
	(iii)	State the conclusions that the students would make from the results of test-tubes 1 to 4 .
		[3]
		ught that some bean seeds produce ammonia as a protection against infection by ganisms in the soil.
(c)	Sug	ggest what would happen to any ammonia that passes into the soil.
		[2]
	•••••	[2]

www.papacambridge.com 14 (d) Helicobacter pylori is a bacterium that infects the stomach and causes ulcers. The bacteria secrete urease that helps them to colonise the stomach lining. (i) Explain why bacteria do not usually grow inside the stomach. [2] (ii) Suggest how urease helps the bacteria to colonise the stomach. [2] (iii) Explain how the immune system protects against infection by bacteria such as H. pylori. [2] [Total: 17]

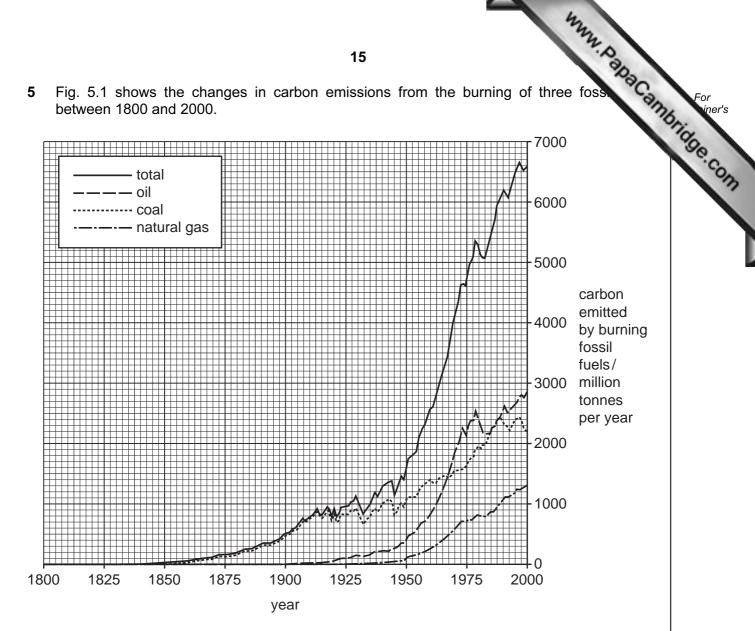



Fig. 5.1


(a) Use the information in Fig. 5.1 to describe the changes in carbon emissions from the burning of fossil fuels between 1800 and 2000.

[5]

	contain compounds of sulfur.
16	2.02
All fossil fuels contain hydrocarbons and some also c	ontain compounds of sulfur.
(b) Explain how the combustion of these compounds	s contributes to pollution.
hydrocarbons	
compounds of sulfur	
	[4]
(c) Explain the need to conserve fossil fuels, such as	s coal, oil and natural gas.
	[2]
	[Total: 11]



Question 6 begins on page 18.



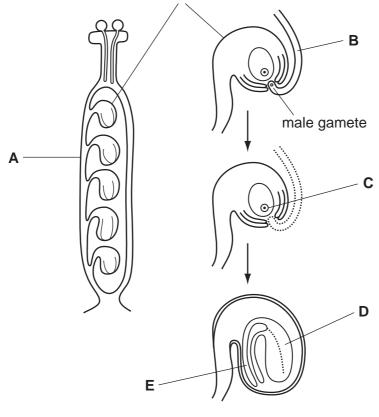


Fig. 6.1

19
19 Name (i) structures A to E. A B
(i) structures A to E.
Α
В
С
D
E
(ii) the type of nuclear division that occurs to produce the new cells as the seed grows.
[1]
Explain why the genotypes of the seeds are not all the same.
[2]
en ripe, the seed pod breaks open and the seeds are scattered. Some of the seeds ninate and grow into adult plants, but many do not.
Explain why many seeds released by <i>B. rapa</i> do not germinate and grow into adult plants.
[3]



BLANK PAGE

Copyright Acknowledgements:

Question 1 Figure 1.1 Photograph Question 1 Figure 1.1 Photograph Question 3 Figure 3.1 Photographs

- © Reference SPL B250/628; Science Photo Library Ltd
 © http://www.microbiologyonline.org.uk/teachers/observing-microbes/observing-fungi-in-a-petri-dish
 © References A1K57J, A533DG; Alamy Ltd

Permission to reproduce items where third-party owned material protected by copyright is included has been sought and cleared where possible. Every reasonable effort has been made by the publisher (UCLES) to trace copyright holders, but if any items requiring clearance have unwittingly been included, the publisher will be pleased to make amends at the earliest possible opportunity.

University of Cambridge International Examinations is part of the Cambridge Assessment Group. Cambridge Assessment is the brand name of University of