

	UNIVERSITY OF CAMBRIDGE INTERNATIONAL EXAMINATIONS International General Certificate of Secondary Education	
CANDIDATE NAME		
CENTER NUMBER	CANDIDATE NUMBER	
BIOLOGY (US	0438/31	
Paper 3 Extend	led October/November 2012	

Candidates answer on the Question Paper.

No Additional Materials are required.

READ THESE INSTRUCTIONS FIRST

Write your Center number, candidate number and name on all the work you hand in.

Write in dark blue or black pen.

You may use a pencil for any diagrams or graphs.

Do not use staples, paper clips, highlighters, glue or correction fluid.

DO NOT WRITE IN ANY BARCODES.

Answer all questions.

Electronic calculators may be used.

You may lose marks if you do not show your work or if you do not use appropriate units.

At the end of the examination, fasten all your work securely together.


The number of marks is given in brackets [] at the end of each question or part question.

For Exam	iner's Use
1	
2	
3	
4	
5	
6	
Total	

1 hour 15 minutes

This document consists of 22 printed pages and 2 blank pages.





Question 1 begins on page 3.

www.papaCambridge.com 1 Arachnids, crustaceans, insects and myriapods are all classified as arthropods. Scorpions, such as *Heterometrus swammerdami* shown in Fig. 1.1, are arachnids.

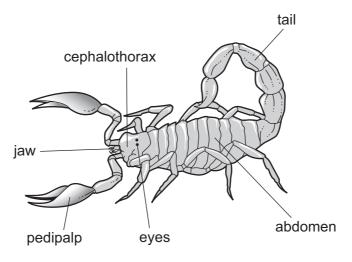



Fig. 1.1

(a) State three features, shown by *H. swammerdami* and visible in Fig. 1.1, that arachnids share with other arthropods.

1	
2	
3	 [3]



lee the	5	each species (A to G) in the Abaliella dicranotarsalis E
	key to identify each species. Write the letter of ide the key. One has been done for you.	each species (A to G) in the
1 (a)	Abdomen with a tail	Abaliella dicranotarsalis E
(b)	Abdomen without a tail	go to 2
2 (a)	Legs much longer than abdomen and cephalothorax	go to 3
(b)	Legs not much longer than abdomen and cephalothorax	go to 4
3 (a)	Hairs on the legs	Tegenaria domestica
(b)	No hairs on the legs	Odielus spinosus
4 (a)	Cephalothorax or abdomen segmented	Chelifer tuberculatus
(b)	Cephalothorax and abdomen not segmented	go to 5
5 (a)	Abdomen and cephalothorax about the same size	Poecilotheria regalis
(b)	Abdomen larger than cephalothorax	go to 6
6 (a)	Body covered in long hairs	Tyroglyphus longior
(b)	Body not covered in hairs	Ixodes hexagonus

[4]

[Total: 7]

2 Blood flows through the hepatic portal vein from some organs to the liver.

Fig. 2.1 shows the hepatic portal vein and these organs.

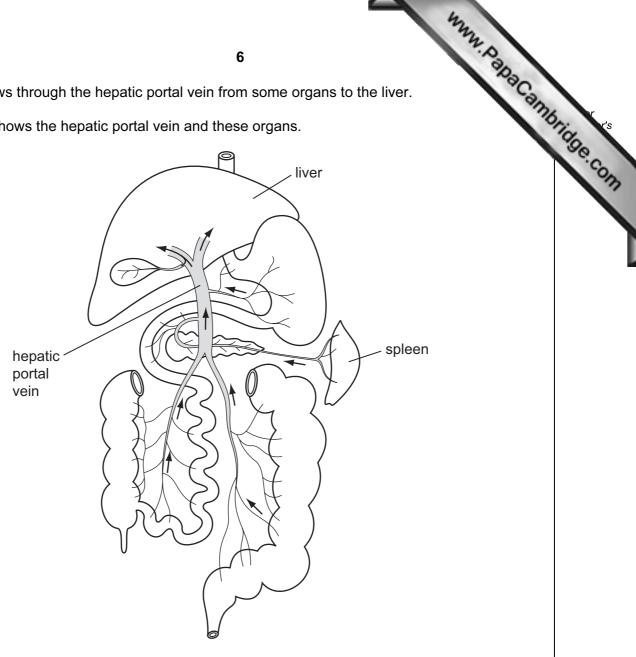


Fig. 2.1

(a) Blood in the hepatic portal vein is deoxygenated.

Explain why the blood in the hepatic portal vein is deoxygenated rather than oxygenated.

..... ... [2]

	Mary D	
	7	
(b)	7 Name four organs, other than the spleen, that are shown in Fig. 2.1 and from blood flows into the hepatic portal vein. 1 2	2
	1	1000
	2	
	3	
	4 [4]	
(c)	Describe the role of the hepatic portal vein in the transport of absorbed nutrients.	
	[3]	
(d)	Explain how the liver is involved in regulating the composition of the blood and in protecting the body against toxic substances.	
	[5]	
	[0]	

422
8
The spleen contains lymphatic tissue which is full of phagocytes and lymphocyte
8 The spleen contains lymphatic tissue which is full of phagocytes and lymphocyte Describe how phagocytes and lymphocytes protect the body against the spread disease-causing organisms. phagocytes
phagocytes
lymphocytes
[4]
[Total: 18]



Question 3 begins on page 10.

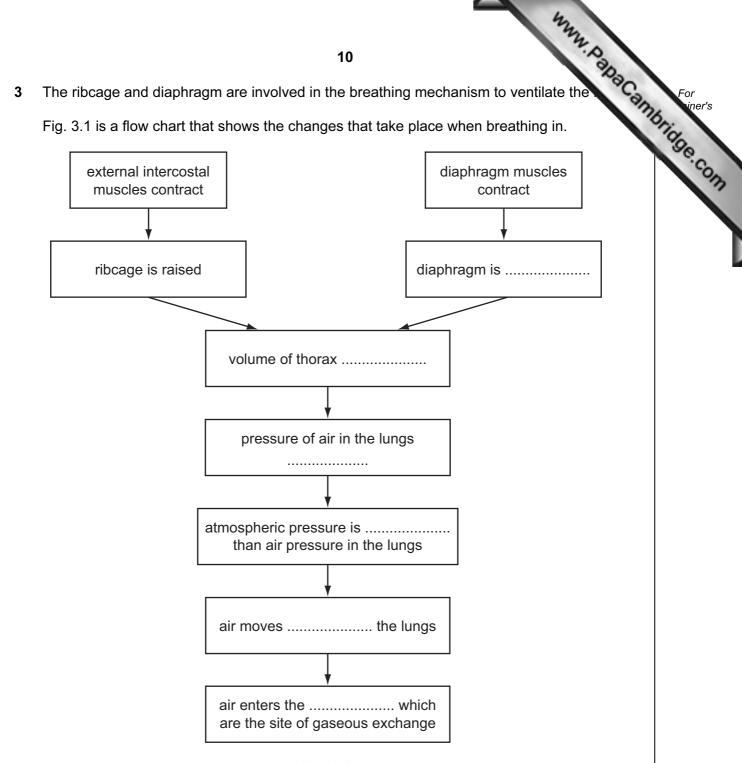
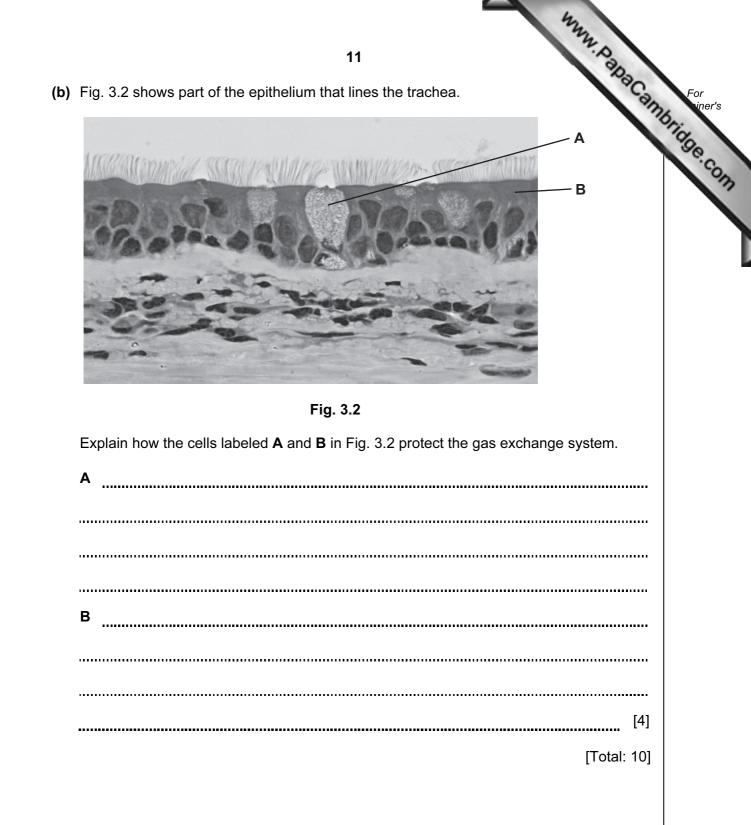



Fig. 3.1

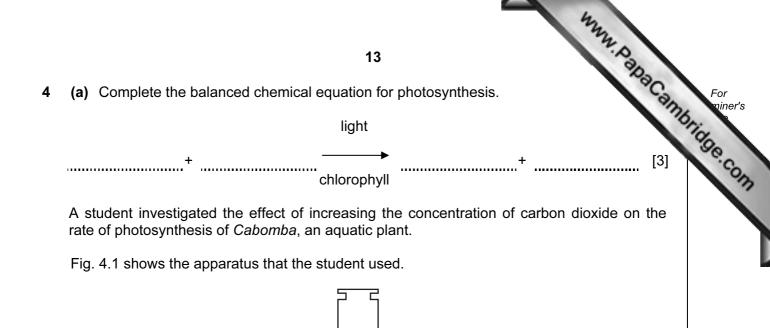
(a) Complete Fig. 3.1 by writing appropriate words in the spaces provided.

[6]



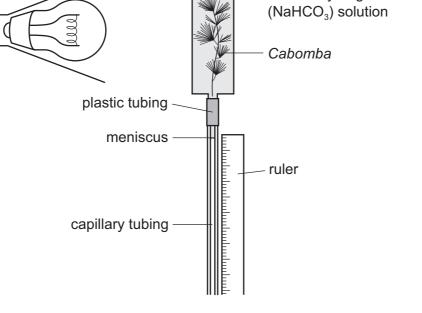


Question 4 begins on page 13.



gas bubble

sodium hydrogencarbonate



syringe

lamp



The concentration of carbon dioxide in the water surrounding the plant was changed by adding different concentrations of sodium hydrogencarbonate solution to the water.

The student recorded the time taken for the meniscus to travel 50 mm down the tubing.

The rate of photosynthesis was calculated as:

rate of photosynthesis =
$$\frac{1000}{t}$$

where t = time taken in seconds for the meniscus to travel 50 mm.

		4727	
	14	N.D.	
The student's results are she	own in Table 4.1.		For any
	Table 4.1		abrido
concentration of sodium hydrogencarbonate solution / mol per dm ³	t , time taken for meniscus to travel 50 mm / s	rate of photosynthesis (1000/ t)	Bacampringe
0.00	4998	0.20	
0.01	2500	0.40	
0.02	1175	0.85	
0.05	350	2.86	
0.07	201		
0.10	199	5.03	

for (b) Calculate the rate of photosynthesis concentration sodium the of hydrogencarbonate solution of 0.07 mol per dm³.

Write your answer in Table 4.1. [1]

(c) (i) Explain why the lamp must be kept at a fixed distance from the syringe.

..... (ii) Explain what caused the meniscus to move down the capillary tubing.

[2]

(d) Fig. 4.2 is a partially completed graph of the student's results.

Complete the graph by labeling the axes, adding the missing point and drawing suitable line.

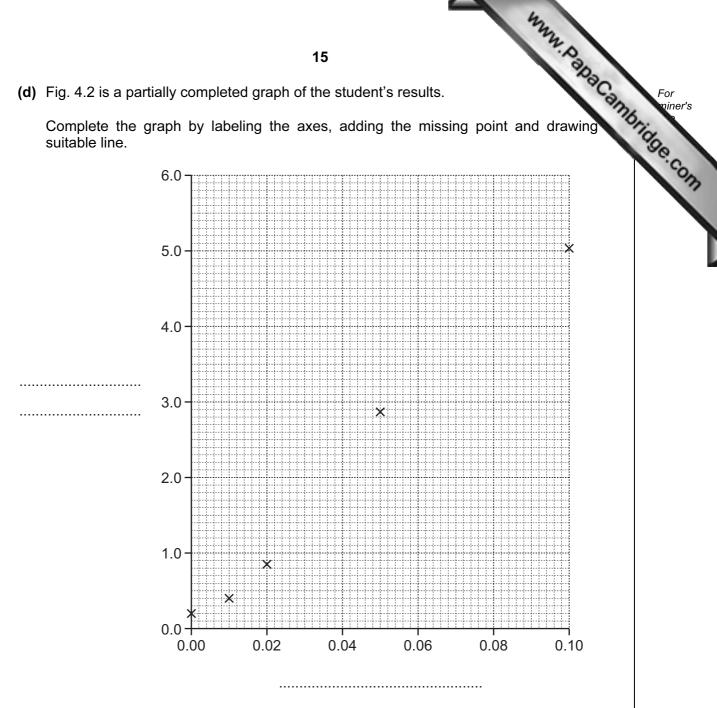


Fig. 4.2

[3]

522
16
16 Explain, using the term limiting factors, the effect of carbon dioxide concentrate of photosynthesis as shown by the student's results. You will gain credit for using the data in the table and the graph to answer the question.
You will gain credit for using the data in the table and the graph to answer the question.
[5]
[Total: 16]

Table 5.1 shows	1 s some information about air po Table 5	
pollutant	source of air pollutant	effect of pollutant on the environment
	combustion of fossil fuels	increased greenhouse effect and global warming
methane		increased greenhouse effect and global warming
sulfur dioxide	combustion of high sulfur fuels	acid rain
nitrogen oxides	fertilizers	acid rain

(a) Complete Table 5.1 by writing answers in the spaces indicated.

[2]

(b) Explain how the increased greenhouse effect is thought to lead to global warming.

..... [3]

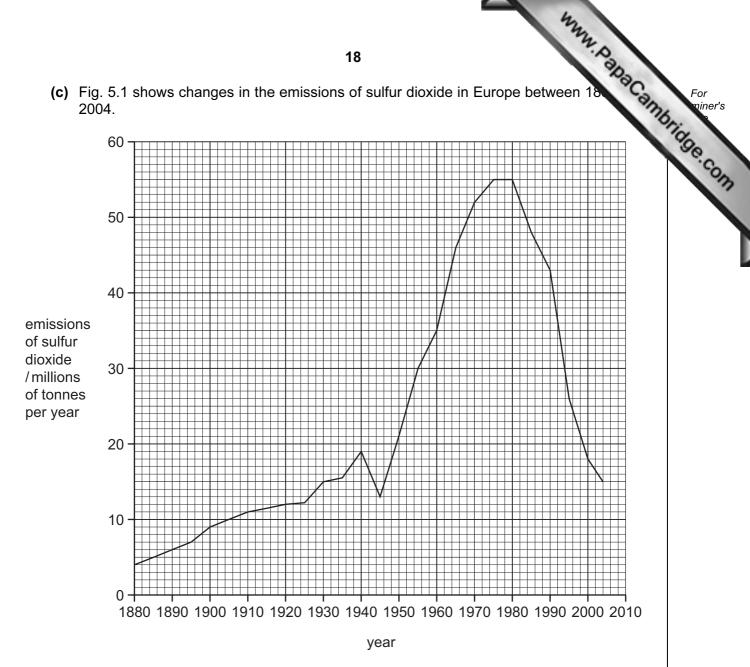


Fig. 5.1

(i) Use the information in Fig. 5.1 to describe the changes in the emissions of sulfur dioxide in Europe between 1880 and 2004.

..... [4]

422	
19	
(ii) Describe the effects of acid rain on the environment.	For miner's
19 (ii) Describe the effects of acid rain on the environment.	orido
	Se. Co
[3]	
(iii) Outline the methods that have been used to reduce the emissions of sulfur dioxide.	
[3]	
[Total: 15]	
The flowers of pea plants, <i>Pisum sativum</i> , are produced for sexual reproduction. The flowers are naturally self-pollinating, but they can be cross-pollinated by insects.	
(a) Explain the difference between self-pollination and cross-pollination.	

[2]

6

(b) Explain the disadvantages for plants, such as P. sativum, of reproducing sexual

www.PapaCambridge.com [4] _____

Pea seeds develop inside pea pods after fertilization. They contain starch. A gene controls the production of an enzyme involved in the synthesis of starch grains.

The allele, **R**, codes for an enzyme that produces normal starch grains. This results in seeds that are round.

The allele, r, does not code for the enzyme. The starch grains are not formed normally. This results in seeds that are wrinkled.

Fig. 6.1 shows round and wrinkled pea seeds.



round pea seed



wrinkled pea seed

Fig. 6.1

Pure bred plants are homozygous for the gene concerned. A plant breeder had some pure bred pea plants that had grown from round seeds and some pure bred plants that had grown from wrinkled seeds.

(c) State the genotypes of the pure bred plants that had grown from round and from wrinkled seeds.

round	
wrinkled	 [1]

20

www.papacambridge.com These pure bred plants were cross-pollinated (cross 1) and the seeds collected. All the seeds were round. These round seeds were germinated, grown into adult p (offspring 1) and self-pollinated (cross 2).

The pods on the offspring 1 plants contained both round and wrinkled seeds.

Further crosses (3 and 4) were carried out as shown in Table 6.1.

cross		phenotype of seeds in the seed pods		ratio of round to
		round seeds	wrinkled seeds	wrinkled seeds
1	pure bred for round seeds x pure bred for wrinkled seeds	✓	×	1:0
2	offspring 1 self-pollinated	\checkmark	✓	
3	offspring 1 x pure bred for round seeds			
4	offspring 1 x pure bred for wrinkled seeds			

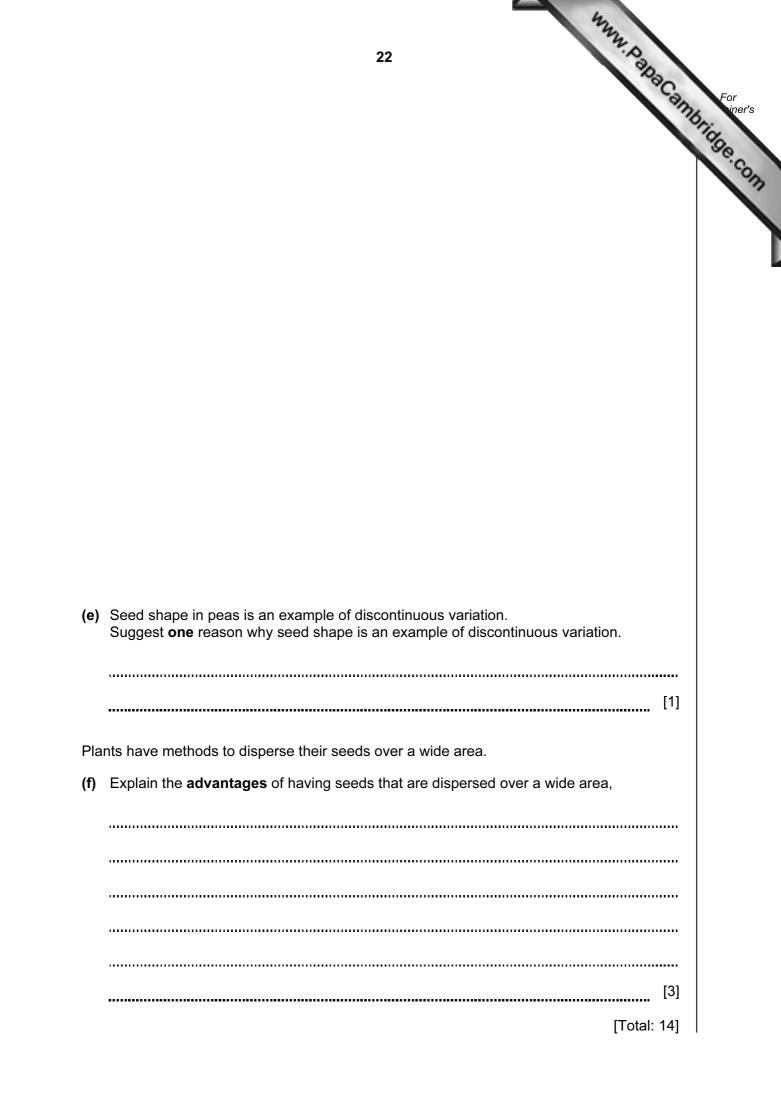
Table 6.1

(d) Complete Table 6.1 by indicating

- the type of seeds present in the pods with a check (\checkmark) or a cross (\ast)
- the ratio of round to wrinkled seeds.

You may use the space below and on page 22 for any rough work.

[3]





BLANK PAGE



BLANK PAGE

Copyright Acknowledgements:

Question 3 Figure 3.2

© Reference A18K2A - Electronmicrograph Peter Arnold, Inc. / Alamy

Permission to reproduce items where third-party owned material protected by copyright is included has been sought and cleared where possible. Every reasonable effort has been made by the publisher (UCLES) to trace copyright holders, but if any items requiring clearance have unwittingly been included, the publisher will be pleased to make amends at the earliest possible opportunity.

University of Cambridge International Examinations is part of the Cambridge Assessment Group. Cambridge Assessment is the brand name of University of