



UNIVERSITY OF CAMBRIDGE INTERNATIONAL EXAMINATIONS International General Certificate of Secondary Education

CANDIDATE NAME							
CENTER NUMBER				CANDID NUMBE			

BIOLOGY (US)

0438/31

Paper 3 Extended

October/November 2013

1 hour 15 minutes

Candidates answer on the Question Paper.

No Additional Materials are required.

READ THESE INSTRUCTIONS FIRST

Write your Center number, candidate number and name on all the work you hand in.

Write in dark blue or black pen.

You may use a pencil for any diagrams or graphs.

Do not use staples, paper clips, highlighters, glue or correction fluid.

DO NOT WRITE IN ANY BARCODES.

Answer all questions.

Electronic calculators may be used.

You may lose marks if you do not show your working or if you do not use appropriate units.

At the end of the examination, fasten all your work securely together.

The number of marks is given in brackets [] at the end of each question or part question.



1 (a) Table 1.1 shows some features of the five groups of vertebrates.

For Examiner's Use

Complete Table 1.1 to compare the five groups of vertebrates using a tick (\checkmark) to indicate if the group shows the feature, or a cross (*) if not.

The first row has been completed for you.

Table 1.1

group of vertebrates	scaly skin	external ear (pinna)	feathers	mammary glands
birds	✓	*	✓	×
bony fish				
amphibians				
reptiles				
mammals				

[4]

Fig. 1.1 shows a southern cassowary, *Casuarius casuarius*, which is a large bird that cannot fly. It lives in rainforests in northern Australia and southern New Guinea.

The cassowary feeds on fruits and helps to disperse seeds for many tree species, such as the cassowary plum.



Fig. 1.1

(b)	Suggest why the cassowary can digest the fruit but not the seeds of rainforest trees.
	[2]

(c)	Describe one method of seed dispersal that does not require animals.
	[2]
(d)	State two environmental conditions that seeds require so that they can germinate.
	1.
	2. [2]
	Cassowaries are an endangered species. Many are killed on the roads and development threatens their rainforest habitat.
	Cassowaries, as with many other rainforest species, cannot survive in small nature reserves.
	Suggest why species, such as cassowaries, cannot survive in small nature reserves.
	[3]
	[Total: 13]

© UCLES 2013 0438/31/O/N/13 **[Turn over**

2	(a)	(i)	Explain the term balanced diet.	For Examiner's Use
			[3]	
		(ii)	State three factors that influence a person's nutritional needs.	
			1	
			2	
			3[3]	

(b) Glucose is absorbed in the small intestine and transported in the blood. The kidneys filter the blood and reabsorb the glucose.

For Examiner's Use

If the blood contains more than 180 mg of glucose per 100 cm³, the kidney cannot reabsorb it all and some is present in the urine. This figure is called the renal threshold.

A doctor suspects that a patient has diabetes because a urine test is positive for glucose.

The patient takes a glucose tolerance test by drinking a solution of glucose. The doctor records the patient's blood glucose concentration at 30 minute intervals for five and a half hours.

The results are plotted on Fig. 2.1.

blood glucose

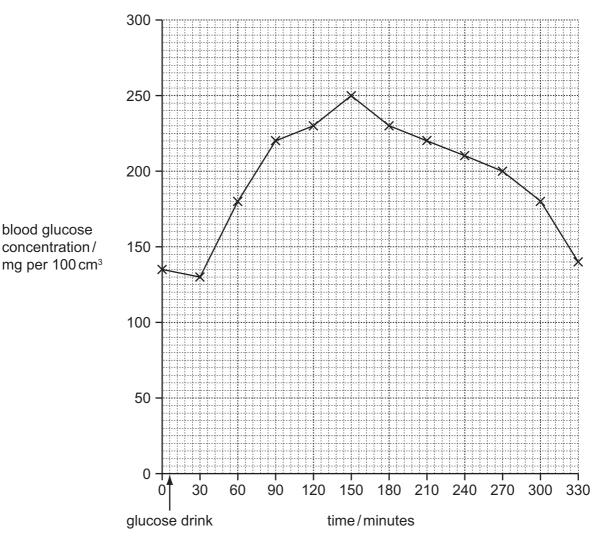


Fig. 2.1

- (i) Draw a horizontal line on Fig. 2.1 to show the **renal threshold**. [1]
- (ii) State the time period when the kidney will produce urine containing glucose.

[1]

(iii) Sketch on Fig. 2.1 the blood glucose concentrations that the doctor might expect if he repeated this test on someone who does **not** have diabetes. [1]

(c)	People who do not have diabetes maintain their blood glucose concentration below 180 mg per 100 cm ³ .	
	Explain how the body does this.	
	[3]	
	[Total: 12]	

3 (a) Starch, glucose and fructose are carbohydrates. Fructose syrup is used as a sweetening agent as an alternative to sucrose.

For Examiner's Use

The flow chart in Fig. 3.1 shows how fructose is prepared from maize starch.

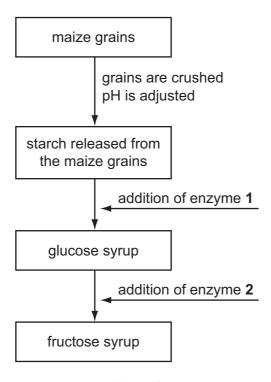


Fig. 3.1

	(i)	Name enzyme 1.	
			[1]
	(ii)	State why it is necessary to adjust the pH before an enzyme is added to process.	the
			[1]
(b)	Fig	ize grains contain protease enzymes. With reference to the processes shown in . 3.1, suggest why it is important that these enzymes do not contaminate the cose syrup.	
			[1]

(c)	The formation of fructose syrup from glucose syrup is carried out at a temperature of 60 °C.
	Suggest an important property of enzyme 2 that allows it to be used at temperatures as high as 60 °C.
	[1]
(d)	Enzyme 2 is found naturally in many bacteria. Enzymes for use in washing powders are obtained from bacteria.
	Describe how bacteria are used to produce enzymes for washing powders.
	[3]
(e)	Pectinase is an enzyme that breaks down compounds known as pectins. Cell walls of fruits, such as apples and mangoes, contain pectins.
	Explain the advantages of using pectinase in fruit juice production.
	[3]
	[Total: 10]

© UCLES 2013 0438/31/O/N/13

4 (a) Sickle cell anemia is a genetic disorder that is found among people in certain parts of the world.

For Examiner's Use

A sample of blood was taken from a person with sickle cell anemia and examined with an electron microscope.

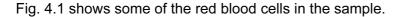


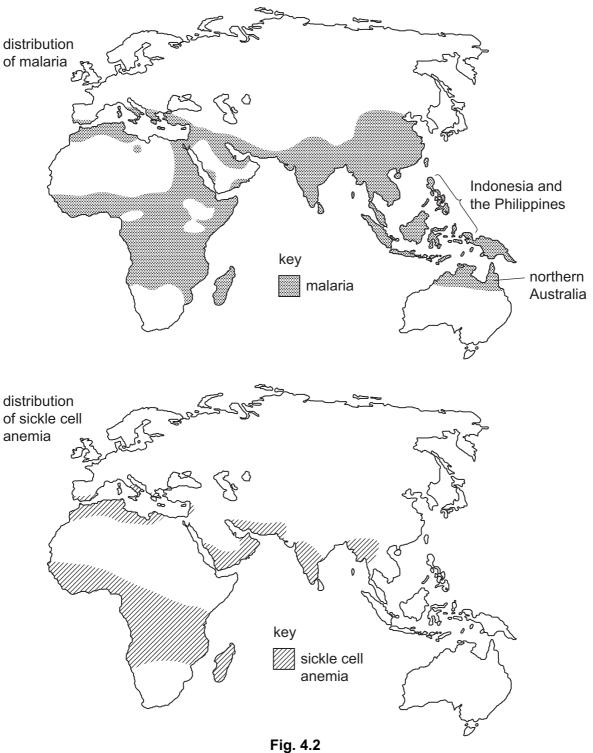


Fig. 4.1

Explain the problems that may occur as these cells circulate in the blood system.
[4]

(b)	The	gene	e for hemoglobin e	xists in two alternativ	ve forms:		
		 H^A codes for the normal form of hemoglobin; H^S codes for the abnormal form of hemoglobin. 					
	(i)	State	e the name for the	alternative forms of	a gene.		
							[1]
	(ii)	A ch	ild has sickle cell a	anemia. The parents	do not hav	e this disorder.	
		Com	nplete the genetic	diagram to show how	the child i	nherited the disorder.	
		Use	the symbols H ^A a	and H ^s in your answ	/er.		
	pa	arenta	al phenotypes	normal	×	normal	
	pa	arenta	al genotypes	H ^A H ^S	×	H ^A H ^S	
	ga	amete	es .		+		
	ch	nild's (genotype				
	ch	nild's _l	phenotype	sic	kle cell ane	emia	[2]
((iii)	The	parents are about	to have another chile	d.		
	-			that this child will ha		ell anemia?	
							[4]

(c) The maps in Fig. 4.2 show the distribution of sickle cell anemia and malaria in some parts of the world.



(i)	Explain why sickle cell anemia is common in people who live in areas where malaria occurs.
	[4]
(ii)	Suggest why sickle cell anemia is very rare among people who live in Indonesia and northern Australia.
	[2]

[Total: 14]

Question 5 begins on page 14.

5 (a) Complete Table 5.1 by naming **three** sense organs and the stimulus which each detects.

For Examiner's Use

Table 5.1

sense organ	stimulus

[3]

(b) Reflexes are involuntary actions coordinated by reflex arcs like the one shown in Fig. 5.1.

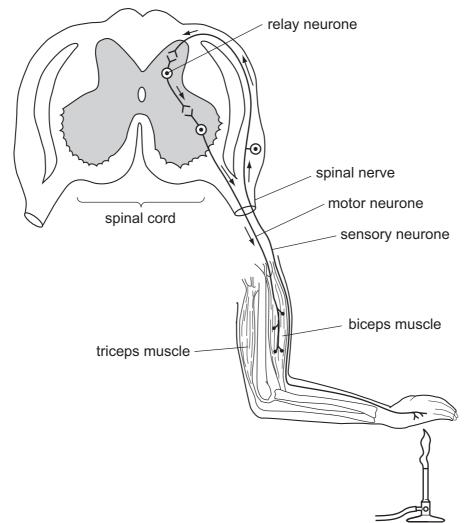


Fig. 5.1

(i)	Explain what is meant by the term involuntary action.	For Examiner's
		Use
	[2]	
(ii)	The arm shown in Fig. 5.1 moves in response to the detection of heat.	
	Explain how the parts of the reflex arc shown in Fig. 5.1 bring about this response.	
	[5]	
iii)	Describe the advantages of simple reflexes, such as the one shown in Fig. 5.1.	
	[2]	

(c)	The organs of the human body are coordinated by the nervous system.	
	Outline one other way in which these organs are coordinated.	
	[2]	

[Total: 14]

6 Nitrogen is one of the most important chemical elements in the biosphere. Nitrogen must be continually recycled if life is to continue on Earth.

For Examiner's Use

Savanna grasslands are an important ecosystem in Africa.

Fig. 6.1 shows part of the nitrogen cycle in a grassland ecosystem in southern Africa.

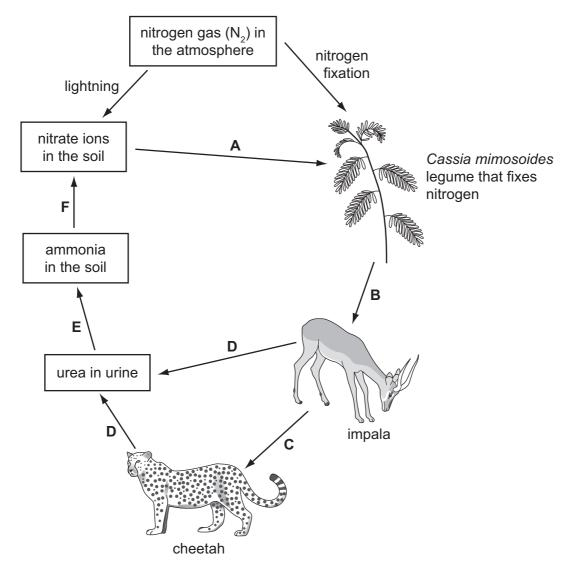


Fig. 6.1

(a) Name:

(i)	a type of nitrogen-containing compound that is made by Cassia mimosoides, eater by the impala and by the cheetah;	en
		[1]
(ii)	the type of consumer as represented by the cheetah;	

	(iii)	the process by which urea is removed from the body of the animals as shown by $\boldsymbol{D};$	
	(iv)	[1] process F .	
	` ,	[1]	
(b)	-	plain the importance of recycling nitrogen in ecosystems, such as the African anna.	
		[3]	
(c)	The	ro1	
(c)	The few	e most common plants that grow in the African savanna are grasses. There are very	
(c)	The few	e most common plants that grow in the African savanna are grasses. There are very legume plants, such as <i>C. mimosoides</i> .	
(c)	The few	e most common plants that grow in the African savanna are grasses. There are very legume plants, such as <i>C. mimosoides</i> . ggest reasons why <i>C. mimosoides</i> is a rare plant in the African savanna.	
(c)	The few	e most common plants that grow in the African savanna are grasses. There are very legume plants, such as <i>C. mimosoides</i> . ggest reasons why <i>C. mimosoides</i> is a rare plant in the African savanna.	
(c)	The few	e most common plants that grow in the African savanna are grasses. There are very legume plants, such as <i>C. mimosoides</i> . ggest reasons why <i>C. mimosoides</i> is a rare plant in the African savanna.	
(c)	The few	e most common plants that grow in the African savanna are grasses. There are very legume plants, such as <i>C. mimosoides</i> . ggest reasons why <i>C. mimosoides</i> is a rare plant in the African savanna.	

(d)	Explain why there are far fewer cheetah than impala.
	[4]
	[4]
(e)	The cheetah is an endangered species.
	It is important to conserve their food supply and all the species that inhabit their ecosystem.
	Explain why.
	[3]
	[Total: 17]

© UCLES 2013 0438/31/O/N/13

BLANK PAGE

Copyright Acknowledgements:

Figure 4.1 © Ref: M108/0009; Sickle cell disease: variation in cell deformity; Omikron / Science Photo. Library.

Permission to reproduce items where third-party owned material protected by copyright is included has been sought and cleared where possible. Every reasonable effort has been made by the publisher (UCLES) to trace copyright holders, but if any items requiring clearance have unwittingly been included, the publisher will be pleased to make amends at the earliest possible opportunity.

Cambridge International Examinations is part of the Cambridge Assessment Group. Cambridge Assessment is the brand name of University of Cambridge Local Examinations Syndicate (UCLES), which is itself a department of the University of Cambridge.