

CANDIDATE
NAME

--

CENTER
NUMBER

--	--	--	--	--

CANDIDATE
NUMBER

--	--	--	--



BIOLOGY (US)

0438/41

Paper 4 Theory (Extended)

October/November 2017

1 hour 15 minutes

Candidates answer on the Question Paper.

No Additional Materials are required.

READ THESE INSTRUCTIONS FIRST

Write your Center number, candidate number and name on all the work you hand in.

Write in dark blue or black pen.

You may use an HB pencil for any diagrams or graphs.

Do not use staples, paper clips, glue or correction fluid.

DO NOT WRITE IN ANY BARCODES.

Answer **all** questions.

Electronic calculators may be used.

You may lose marks if you do not show your working or if you do not use appropriate units.

At the end of the examination, fasten all your work securely together.

The number of marks is given in brackets [] at the end of each question or part question.

This document consists of **18** printed pages and **2** blank pages.

1 Fig. 1.1 and Fig. 1.2 show two images of villi.

Fig. 1.1 shows a surface view of many villi viewed through a scanning electron microscope.

Fig. 1.2 shows a section of one villus viewed through a light microscope.

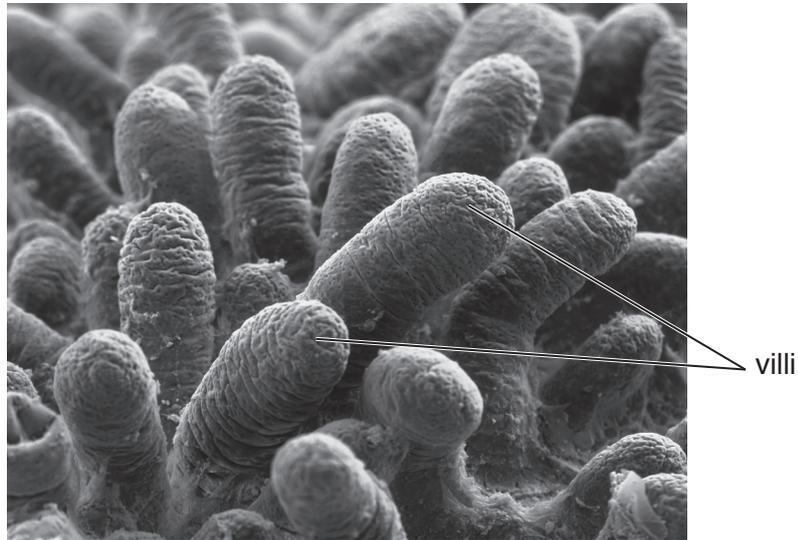


Fig. 1.1

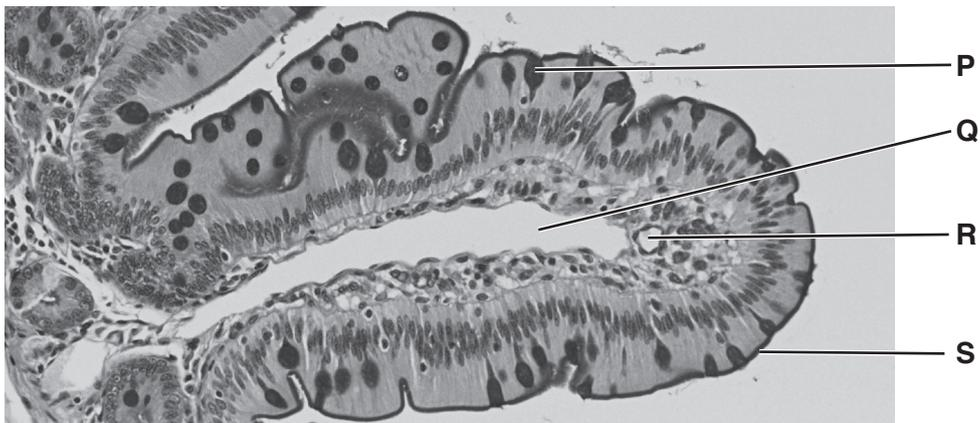


Fig. 1.2

(ii) The nutrients in the blood can be used to become part of cells.

State the name of this process.

.....[1]

(iii) Amino acids are an example of a type of nutrient transported in the blood.

State **two** examples of larger molecules found in cells that are made from amino acids.

1

2 [2]

[Total: 12]

2 A group of students planned an investigation to determine the effects of physical activity on breathing rate.

(a) Describe how the students could measure their breathing rates.

.....
.....
..... [2]

(b) The students measured their breathing rates before physical activity and every minute for five minutes after cycling around the school field.

Write a hypothesis for their investigation.

.....
.....
..... [2]

- (c) Fig. 2.1 shows a woman on a stationary bicycle. The mask fitted over her nose and mouth measures the composition of the air she breathes out.



Fig. 2.1

Fig. 2.2 shows the concentration of carbon dioxide in the air expired by the woman in the five minutes after she stopped exercising.

The dashed line on the graph shows the concentration of carbon dioxide in her expired air when she was at rest, before she began to exercise.

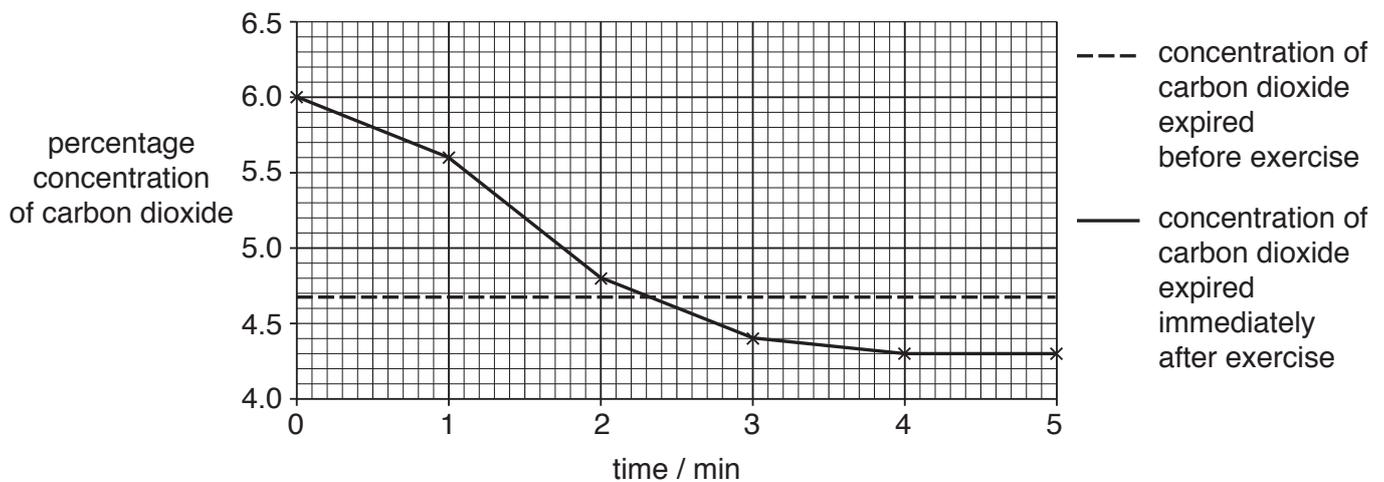


Fig. 2.2

(c) Following fertilization, seeds will form.

In pea plants there are two alleles for height:

- tall (**T**)
- dwarf (**t**)

(i) Define the term *allele*.

.....

[1]

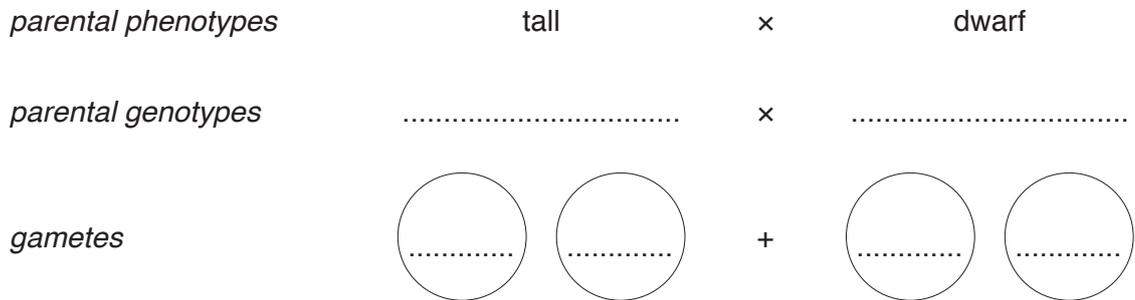
(ii) A farmer wanted to identify the genotype of tall pea plants as either homozygous dominant or heterozygous.

He used a homozygous recessive dwarf pea plant to determine the genotype of the tall pea plants.

State the name of this type of genetic cross.

.....[1]

(iii) Complete the genetic diagram to determine the genotype of the parent plant if all the offspring from the cross are tall plants.



offspring genotype

offspring phenotype

[4]

(iv) Another farmer wants to produce pure-breeding dwarf pea plants.

State the genotypes of both of the parent pea plants the farmer should use.

Give a reason for your choice.

genotypes

reason

.....

[2]

[Total: 16]

4 A neuron is a type of specialized animal cell.

(a) (i) Neurons develop from unspecialized cells.

State the name of these unspecialized cells.

.....[1]

(ii) All animal cells have some common features.

State **two** structural features common to all animal cells.

1

2

[2]

(iii) Most neurons are longer than other types of animal cell.

Suggest why most neurons are very long.

.....

.....[1]

(b) Some neurons connect to effector organs.

(i) State the name of the type of neuron that connects to an effector organ.

.....[1]

(ii) State **one** example of an effector organ.

.....[1]

(c) Fig. 4.1 shows parts of two neurons. The area in the dashed circle has been magnified.

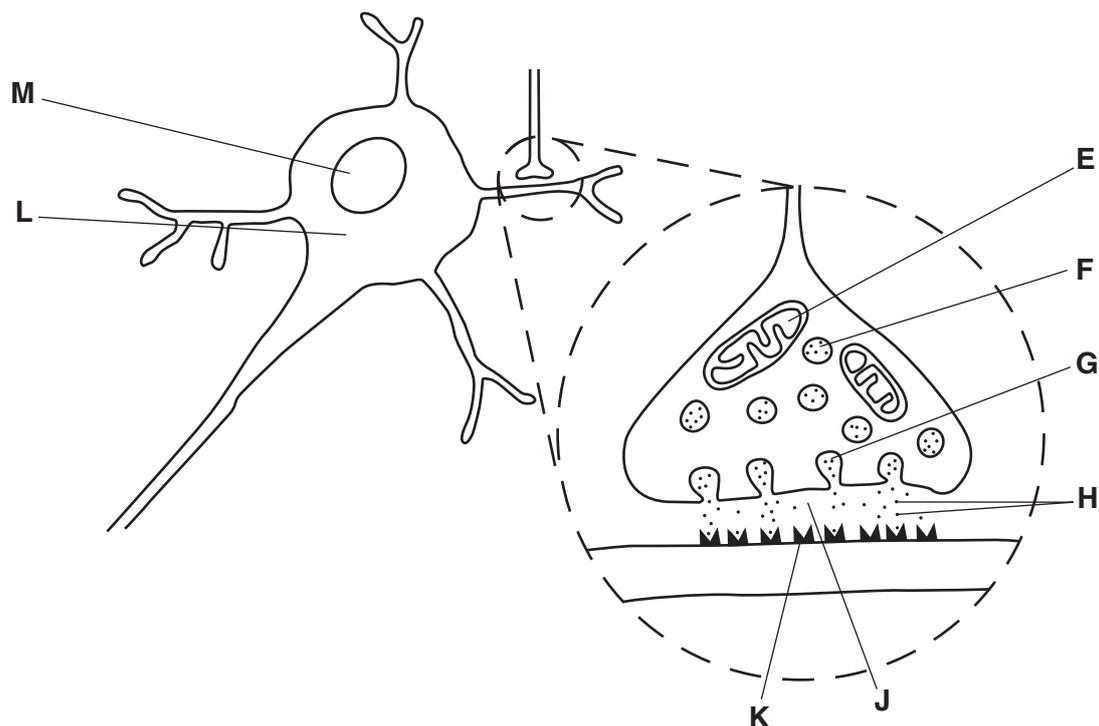


Fig. 4.1

(i) Complete Table 4.1. One row has been done for you.

Table 4.1

letter from Fig. 4.1	name	description
		component of the cell that releases energy during aerobic respiration
H	neurotransmitters	chemicals that transmit signals from one neuron to the next neuron
		the gap between two neurons
		the sac in which neurotransmitters are transported to the cell membrane
		the molecules that the neurotransmitters bind to
		the structure that controls the activities in the cell

[5]

(ii) State where in the body the neurons in Fig. 4.1 would be found.

.....[1]

(d) Describe how neurotransmitters move across the gap between two neurons.

.....
.....
.....
.....
.....[3]

(e) Nerves and hormones coordinate the functions of the body.

Suggest why blinking of the eyes is coordinated by nerves and not hormones.

.....
.....[1]

[Total: 16]

- (ii) Sugar cane requires soil with high concentrations of nitrogen and potassium.

Describe how the lack of nitrate ions would affect the production of sugar cane.

.....
.....
.....
.....
.....
.....
.....
..... [3]

- (iii) Researchers in Brazil are considering using microscopic algae that live in water to produce biofuels. They have found that algae can produce a maximum amount of energy of 200 GJ per m².

1 m² = 0.0001 ha

Convert the production of biofuel from algae into GJ per ha.

Space for working.

..... GJ per ha [1]

- (iv) Suggest why people who are concerned about the environment want countries to produce more biofuel from algae rather than the crops listed in Table 5.1.

.....
.....
.....
.....
.....
.....
..... [3]

(c) Define the term *sustainable development*.

.....

.....

.....[2]

[Total: 14]

(b) Fig. 6.1 shows four different viruses.

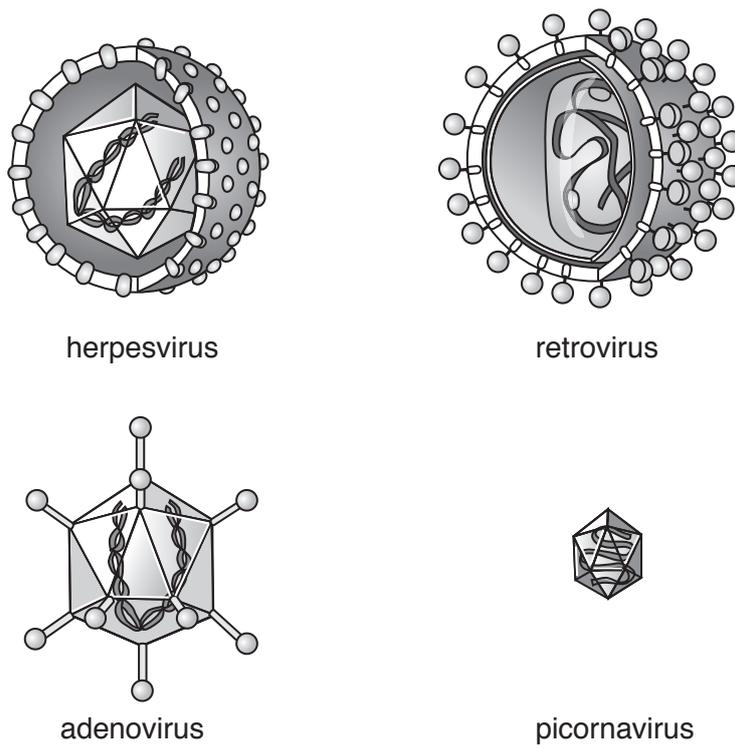


Fig. 6.1

Suggest **one** feature that could be used to classify viruses into groups.

.....
.....[1]

[Total: 8]

BLANK PAGE

Permission to reproduce items where third-party owned material protected by copyright is included has been sought and cleared where possible. Every reasonable effort has been made by the publisher (UCLES) to trace copyright holders, but if any items requiring clearance have unwittingly been included, the publisher will be pleased to make amends at the earliest possible opportunity.

To avoid the issue of disclosure of answer-related information to candidates, all copyright acknowledgements are reproduced online in the Cambridge International Examinations Copyright Acknowledgements Booklet. This is produced for each series of examinations and is freely available to download at www.cie.org.uk after the live examination series.

Cambridge International Examinations is part of the Cambridge Assessment Group. Cambridge Assessment is the brand name of University of Cambridge Local Examinations Syndicate (UCLES), which is itself a department of the University of Cambridge.