

No additional materials are required.

READ THESE INSTRUCTIONS FIRST

Write your, Centre number, candidate number and name on all the work you hand in.Write in dark blue or black pen.You may use a pencil for any diagrams, graphs or rough working.Do not use staples, paper clips, highlighters, glue or correction fluid.DO **NOT** WRITE IN ANY BARCODES

Answer all questions.

00 00

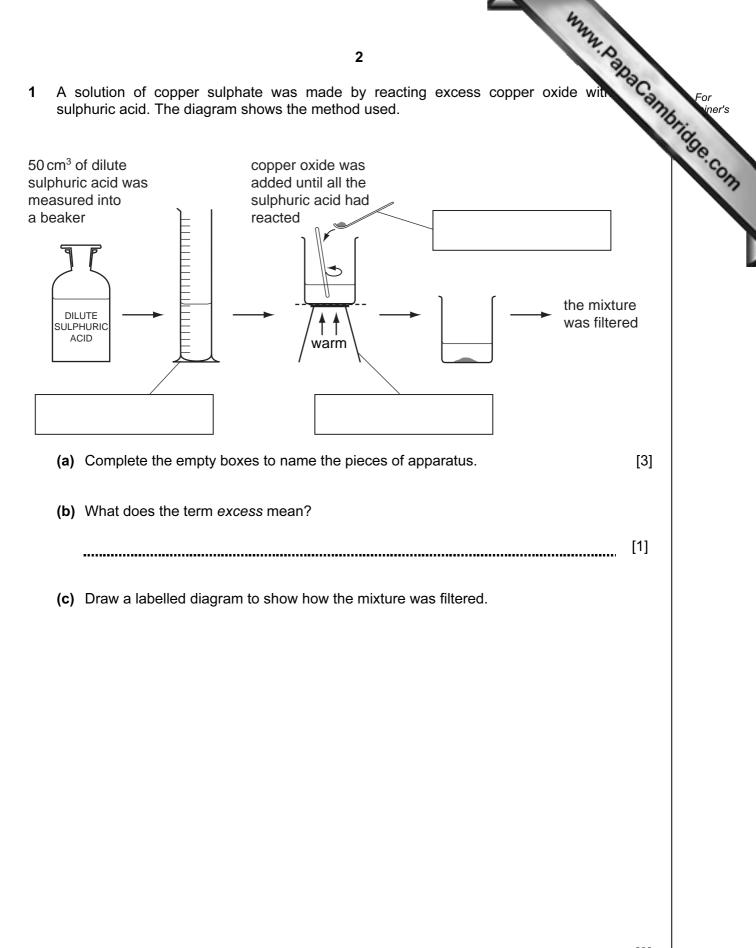
At the end of the examination, fasten all your work securely together.

The number of marks is given in brackets [] at the end of each question or part question.

For Exam	iner's Use
1	
2	
3	
4	
5	
6	
7	
Total	

This document consists of 12 printed pages.





[2]

[Total: 6]

www.papaCambridge.com 3 2 The diagram shows an experiment to pass electricity through lead bromide. Electricity has no effect on solid lead bromide. d.c. power supply bulb LEAD BROMIDE TOXIC heat (a) (i) Clearly label the electrodes on the diagram. [1] (ii) Suggest a suitable material to make the electrodes. [1] (b) Give two observations expected when the lead bromide is heated to melting point. 1. 2. [2] (c) State two different safety precautions when carrying out this experiment. 1. 2. [2]

[Total: 6]

www.papaCambridge.com 4 Sulphur dioxide gas is denser than air and soluble in water. A sample of sulphur diox 3 be prepared by adding dilute hydrochloric acid to sodium sulphite and warming the mix Study the diagram of the apparatus used. water (a) Fill in the boxes to show the chemicals used. [2] (b) Show by using an arrow, on the diagram, where heat is applied. [1] (c) Identify and explain two mistakes in the diagram. Mistake 1 Mistake 2 [2] [Total: 5]

www.papaCambridge.com 4 A student investigated the reaction between potassium manganate(VII) and a meta solution.

Two experiments were carried out.

Experiment 1

(a) About 1 cm³ of aqueous sodium hydroxide was added to a little of the salt solution A and the observation noted.

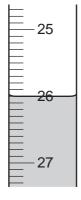
observation

green precipitate formed

(b) A burette was filled with potassium manganate(VII) solution up to the $0.0 \,\mathrm{cm}^3$ mark. By using a measuring cylinder, 25 cm^3 of solution **A** of the salt was placed into a conical flask. The flask was shaken to mix the contents.

The potassium manganate(VII) solution was added to the flask, and shaken to mix thoroughly. Addition of potassium manganate(VII) solution was continued until there was a pale pink colour in the contents of the flask.

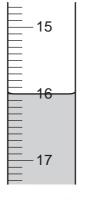
Use the burette diagram to record the volume in the table and complete the column.

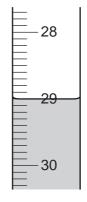


final reading

Experiment 2

(c) Experiment 1(b) was repeated using a different solution **B** of the salt, instead of solution **A**. Use the burette diagrams to record the volumes in the table and complete the table.





initial reading

final reading

www.papacambridge.com (d) About 1 cm³ of aqueous sodium hydroxide was added to a little of the solution flask and the observation noted.

observation

red-brown precipitate

Table of results

Burette readings/cm³

	Experiment 1	Experiment 2
final reading		
initial reading		
difference		

[4]

(e)	(i)	In which Experiment was the greatest volume of potassium manganate(solution used?	VII)
			[1]
	(ii)	Compare the volumes of potassium manganate(VII) solution used in Experim 1 and 2.	ents
			[2]
	(iii)	Suggest an explanation for the difference in the volumes.	
			[2]
(f)		edict the volume of potassium manganate(VII) solution which would be neede let completely with 50 cm ³ of solution B .	d to
	•••••		[2]

6

Mary Mary		
7	in the second	
(g) Explain one change that could be made to the experimental method to obtain accurate results.	NaCannie	For iner's
change		"de
explanation	[2]	Com
(h) What conclusion can you draw about the salt solution from		
(i) experiment 1(a),		
	. [1]	
(ii) experiment 2(d)?		
	[1]	
[Tota	al: 15]	

5 Two different solids, **T** and **V**, were analysed. **T** was a calcium salt. The tests on the solids and some of the observations are in the following table. Complete the observations in the table.

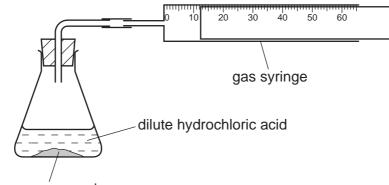
tests	vas a calcium salt. tions are in the following table. observations	
ts on solid T		
(a) Appearance of solid T .	white solid	
(b) A little of solid T was dissolved in distilled water. The solution was divided into three test- tubes.		
	colour orange	
(i) The pH of the first portion of the solution was tested.	рН 5	
 (ii) To the second portion of solution was added excess aqueous sodium hydroxide. 		
		[2]
(iii) To the third portion of solution was added excess ammonia solution.		
		[2]

9	observations
tests	observations
tests on solid V	916
(c) Appearance of solid V.	green crystals
 (d) A little of solid V was dissolved in distilled water. The solution was divided into three test-tubes. The smell of the solution was noted. (i) Test (b)(i) was repeated 	smells of vinegar
using the first portion of solution.	colour orange pH 6
(ii) Test (b)(ii) was repeated using the second portion of the solution.	pale blue precipitate
(iii) Test (b)(iii) was repeated using the third portion of solution.	pale blue precipitate soluble in excess to form a dark blue solution.

[2]

(e) What do tests (b)(i) and (d)(i) tell you about solutions T and V? (f) What additional conclusions can you draw about solid V? [2] [Total: 8]

www.papacambridge.com 6 The speed of reaction between excess magnesium and dilute hydrochloric ac investigated using the apparatus below.



excess magnesium

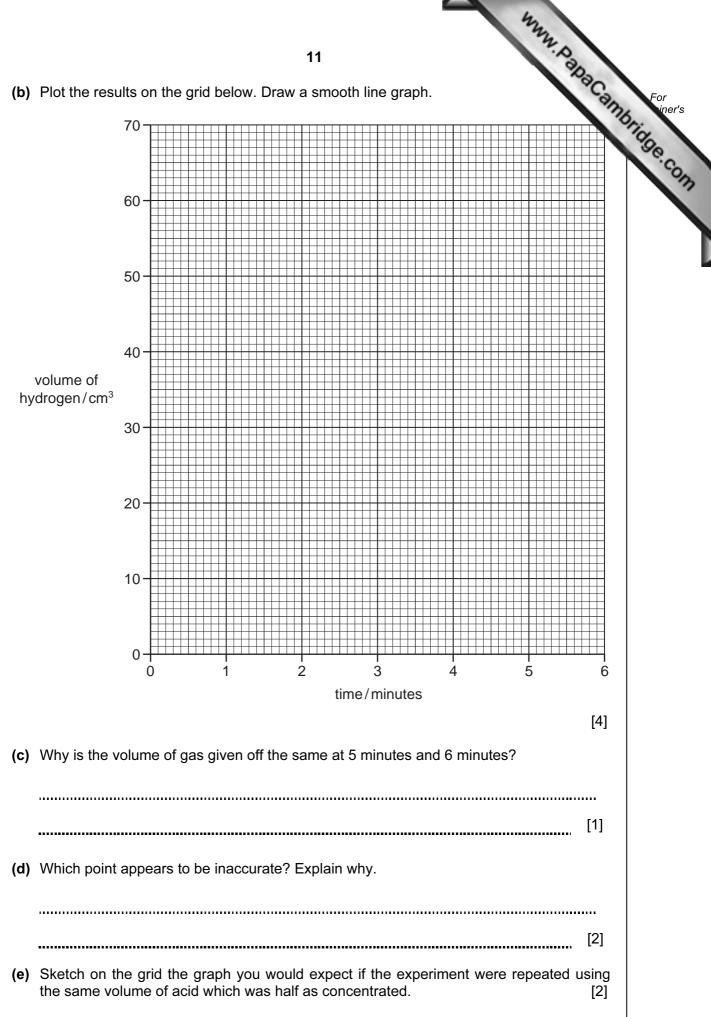
The volume of hydrogen produced was measured every minute for six minutes.

(a) Use the gas syringe diagrams to complete the table.

Tab	le of	resu	lts
1 ab	0.01	1000	110

time/minutes	gas syringe diagram	volume of hydrogen/cm ³
0	0 10 20 30 40 50 60	
1	0 10 20 30 40 50 60	
2	0 10 20 30 40 50 60	
3	0 10 20 30 40 50 60	
4	0 10 20 30 40 50 6 0	
5	0 10 20 30 40 50 60	
6		

10



[[]Total: 13]

BITE RELIEF	MMM. Papa
OR FAST RELIEF FROM INSECT BITES AND ST	INGS
Active ingredient: Ammonia Also contains water and alcohol	
DIRECTIONS FOR USE: Use cotton wool to dab the solution on the affe of the skin	ected area
ive a chemical test to show the presence of ammonia in Bite Relief solutio	ית.
esult	[
/hat practical method could be used to separate the mixture of alcohol (bater (bp 100°C)?	אָס 78°C) פ
	[2
Bive a chemical test to show the presence of water.	
est	

University of Cambridge International Examinations is part of the Cambridge Assessment Group. Cambridge Assessment is the brand name of University of

7

Permission to reproduce items where third-party owned material protected by copyright is included has been sought and cleared where possible. Every reasonable effort has been made by the publisher (UCLES) to trace copyright holders, but if any items requiring clearance have unwittingly been included, the publisher will be pleased to make amends at the earliest possible opportunity.