Name

www.PapaCambridge.com

UNIVERSITY OF CAMBRIDGE INTERNATIONAL EXAMINATIONS International General Certificate of Secondary Education

DESIGN AND TECHNOLOGY

0445/01

Paper 1 Common Core

May/June 2004

1 hour 45 minutes

Additional Materials: A3 Drawing paper Standard drawing equipment

To be taken together with the optional paper for which you have been entered in one session of 2 hours 45 minutes.

READ THESE INSTRUCTIONS FIRST

Write your Centre number, candidate number and name on all the work you hand in. Write in dark blue or black pen in the spaces provided on the Question Paper. You may use a soft pencil for any diagrams, graphs or rough working. Do not use staples, paper clips, highlighters, glue or correction fluid.

Part A

Answer all questions.

Write your answers in the spaces provided on the question paper.

Part B

Answer **one** question.

Write or draw your answer on the A3 drawing paper provided.

At the end of the examination, fasten all your work securely together.

The number of marks is given in brackets [] at the end of each question or part question.

You may use a calculator.

If you have been given a label, look at the details. If any details are incorrect or missing, please fill in your correct details in the space given at the top of this page.

Stick your personal label here, if provided.

For Examiner's Use	
Part A	
Part B	
Total	

Answer all questions in the spaces provided.

Fig. 1 shows a small vase on display at an exhibition. The light source is also shown. 1 Draw the shadow of the vase on Fig. 1 and add appropriate shading on the vase.

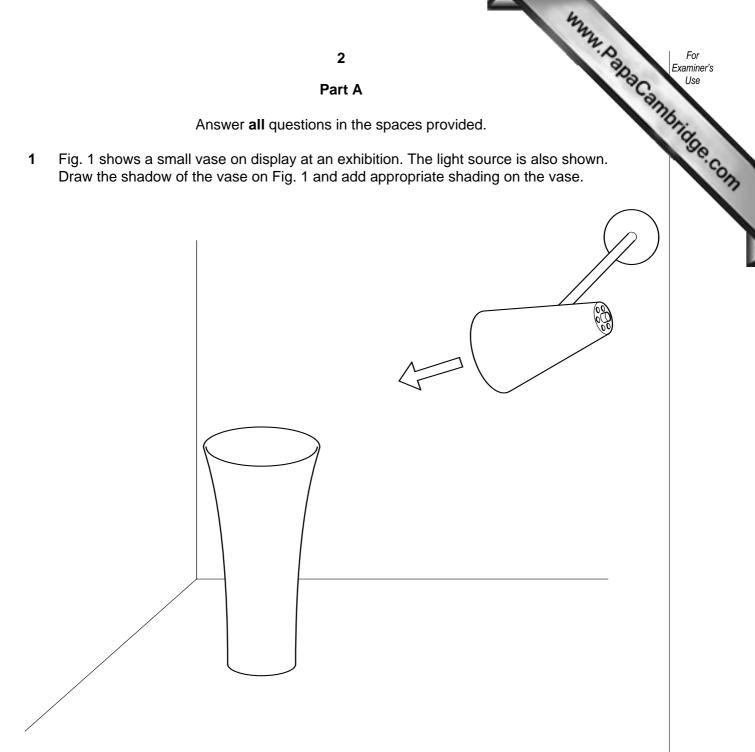


Fig. 1

2 Fig. 2 shows a metal wheelbarrow for children up to the age of 10 years.




Fig. 2

(a)	Identify two	parts of the	wheelbarrow that	could be dangerous	for children.

(1)	[1]]

(b) Use sketches and notes to show how **each** of these dangerous parts could be improved.

(1)

[2]

(2)

3	Complete the table below showing prodused.	4 cesses, tools and the	materials on which to	DaCana	For Examiner's Use
	Process	Tool	Material		Se.Co
	marking centre for hole		steel sheet		777
		try square	hardwood		1
	cutting curves		acrylic sheet		_
	cutting to length	hacksaw		[4]	

[4]

4	(a)	Nan	ne two renewable energy sources.
		(1)	[1]
		(2)	[1]
	(b)	Nan	ne two non-renewable energy sources.
		(1)	[1]
		(2)	[1]
5	(a)	Give	e a method of joining permanently :
•	()		, a mamada a jammig p ammanam y .
		(i)	acrylic sheet;[1]
		(ii)	steel tube[1]
	(b)	Give	e a temporary joining method for:
		(i)	softwood;[1]
		(ii)	brass sheet[1]

6 (a) Fig. 3 shows a small tent used for camping.

www.PapaCambridge.com Add labels to Fig. 3 to indicate one part that is in tension and one part that is compression.

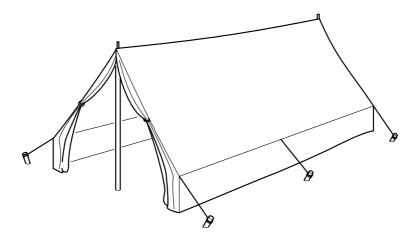


Fig. 3

- (b) Complete the following sentences.
 - A structural part in tension is called a [1]
 - (ii) A structural part in compression is called a [1]
- 7 Name a piece of safety equipment that must be worn by a person using:
- 8 Fig. 4 is a block diagram of a simple control system.

Label Fig. 4 to indicate: process; input; output and feedback.

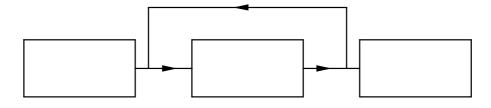


Fig. 4

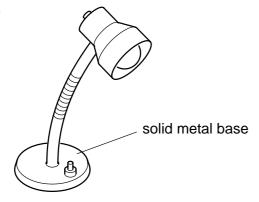
[4]

[2]

9 Fig. 5 shows three items in everyday use.

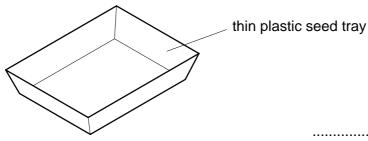
Suggest a method of manufacture for each of the items or parts named.

(a)



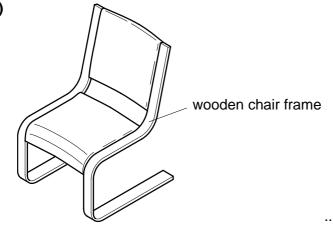
.....[1]

(b)



.....[1]

(c)




.....[1]

Fig. 5

10	(a)	7 Explain why models and mock-ups are often used in a design process.	For Examiner's Use
			2hhhhidge.com [2]
	(b)	Give two ways of producing models and mock-ups. (1)	[1]
		(2)	[1]

Answer one question using the A3 paper provided.



A primary school runs a gardening club which children can attend while they are waiting to be collected by their parents at the end of each day.

An outdoor storage system is required so that the following tools can be stored each night.



11

(a) List four points about the function of such a storage system that you co

www.PapaCambridge.com important. (b) List four points about the appearance of such a storage system that you consider important. (c) Develop and sketch ideas for the storage system. (d) Evaluate your ideas and justify why you have chosen one idea to develop more fully. [8] **(e)** Draw, using a method of your own choice, a full solution to your problem. [18] (f) Suggest suitable materials for your solution and give reasons for your choice. [4] (g) Outline a method used to manufacture one part of your solution in the school workshop.

[7]

www.papaCambridge.com




Design and Technology projects include the production of design drawing sheets, models and mock-ups. It is often necessary to carry these to and from school so that designing can be continued as homework.

A lightweight carrier for these items would be helpful.

- (a) List **four** points about the function of such a carrier that you consider to be important. [4]
- (b) List four points about the appearance of such a carrier that you consider to be important. [4]
- (c) Develop and sketch ideas for the carrier. [15]
- (d) Evaluate your ideas and justify why you have chosen one idea to develop more fully. [8]
- (e) Draw, using a method of your own choice, a full solution to your problem. [18]
- (f) Suggest suitable materials for your solution and give reasons for your choice. [4]
- (g) Design a logo for the carrier that represents your Design and Technology coursework.

 Describe the method used to put the logo on the carrier.

 [7]




Birds can be a nuisance for farmers as they often destroy crops before they are ready to be harvested.

A device is required that will not harm the birds but will scare them off before the crops are destroyed.

The device must create movement or noise and must operate in open fields where there is no mains electricity supply.

(a)	List four points about the function of such a device that you consider to be important.	[4]
(b)	List four possible ways of providing power to such a device in a remote field.	[4]
(c)	Develop and sketch ideas for the device.	[15]
(d)	Evaluate your ideas and justify why you have chosen one idea to develop more fully.	[8]
(e)	Draw, using a method of your own choice, a full solution to your problem.	[18]
(f)	Suggest suitable materials for your solution and give reasons for your choice.	[4]
(g)	Outline a method used to manufacture one part of your solution in the school workshop.	[7]



Children will play football (soccer) wherever they can and use whatever is at hand for goalposts. A pair of folding goalposts is required so that your local children can take them to any open space when they want to play football.

Each goal opening should be 3.5 metres wide and 2.5 metres high.

(a)	List four points about the function of the goalposts that you consider to be important.	[4]
(b)	List four points about the safe use of the goalposts that you consider to be important.	[4]
(c)	Develop and sketch ideas for the goalposts.	[15]
(d)	Evaluate your ideas and justify why you have chosen one idea to develop more fully.	[8]
(e)	Draw, using a method of your own choice, a full solution to your problem.	[18]
(f)	Suggest suitable materials for your solution and give reasons for your choice.	[4]
(g)	Outline a method used to manufacture one part of your solution in the school workshop.	[7]