WWW. Dalla

UNIVERSITY OF CAMBRIDGE INTERNATIONAL EXAMINATIONS

International General Certificate of Secondary Education

MARK SCHEME for the May/June 2011 question paper for the guidance of teachers

0445 DESIGN AND TECHNOLOGY

0445/42

Paper 4 (Systems and Control), maximum raw mark 50

This mark scheme is published as an aid to teachers and candidates, to indicate the requirements of the examination. It shows the basis on which Examiners were instructed to award marks. It does not indicate the details of the discussions that took place at an Examiners' meeting before marking began, which would have considered the acceptability of alternative answers.

Mark schemes must be read in conjunction with the question papers and the report on the examination.

• Cambridge will not enter into discussions or correspondence in connection with these mark schemes.

Cambridge is publishing the mark schemes for the May/June 2011 question papers for most IGCSE, GCE Advanced Level and Advanced Subsidiary Level syllabuses and some Ordinary Level syllabuses.

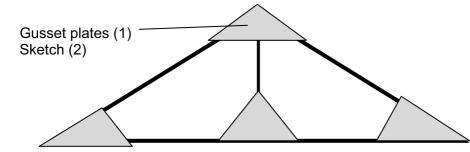
Page 2		neme: Teachers' version SE – May/June 2011	Syllabus 0445	A. Datac
		Section A		ambridge
	Ans	swer all questions from this sect	ion.	Se. COM
Foi	rce	Type of force	Examp	ole

Section A

1

Force	Type of force	Example
Tension	Stretching [1]	Cable on a suspension bridge
Compression	Squashing or crushing	Column in building [1]
Torsion [1]	Twisting	Drive shaft in engine [1]

2



[3]

Folds increase rigidity (1) Sketch (2) 3



[3]

4

Source	Energy conversion	Example of use
Dry cell battery	Chemical to electrical [1]	Portable radio [1]
Solar cell	Light into electrical	Solar powered calculator [1]
Dynamo	Mechanical to electrical [1]	Bicycle lamp

[1] 5 Transistor

Page 3	Mark Scheme: Teachers' version	Syllabus
	IGCSE – May/June 2011	0445

6 The reed contacts are brought together by a magnet (1) passing by them which comcircuit (1)

7 e.g. Washing machine control

8

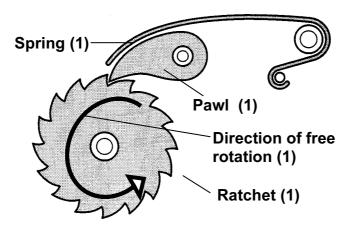
Type of motion	Description	Example of use
Linear	Moving in a straight line	Lift doors [1]
Rotary	Moving in a circular path [1]	Drilling machine
Reciprocating [1]	Moving back and forth in a straight line	Jig saw blade
Oscillating	Swinging back and forth in an arc	Pendulum [1]

9	(a)	Third	[1]	ı

Page 4	Mark Scheme: Teachers' version	Syllabus	. Tag
	IGCSE – May/June 2011	0445	136°
	Section B		Marie
	Answer one question from this section		Et.
1 (a) (i)			COM
c	Spring (1)		

Section B

11 (a) (i)

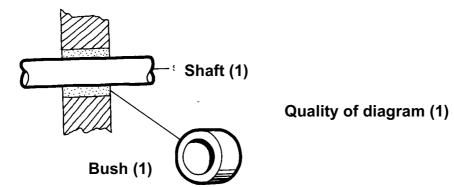


(ii) e.g. Winch; fishing reel [1]

[4]

- (iii) Disengage the pawl (1) by pushing it out sideways (1). [2]
- **(b)** Rotary (1) to linear (1) [2]
- (c) There is no slip (1) due to the positive engagement of the chain and sprocket wheel (1) [2]
- (d) (i) VR = Teeth on driven / Teeth on driver (1) VR = 36 / 18 (1)VR = 2(1)[3]
 - (ii) Speed of driver / speed of driven = VR (1) Speed of driver / VR = speed of driven 200 / 2 = speed of driven = 100 rpm (1)[2]
 - (iii) MA = VR × Efficiency (1) $MA = 2 \times 60 / 100 (1)$ MA = 1.2(1)[3]

Page 5	Mark Scheme: Teachers' version	Syllabus
	IGCSE – May/June 2011	0445
(e) (i)		Carry
		Mohide
		o.Com
5	Shaft (1)	



(ii) Bicycle: pram wheel [1]

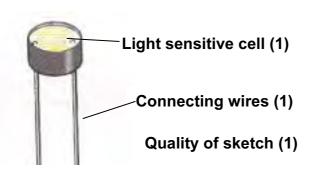
[3]

(iii) Metal to metal contact is reduced (1) by introducing a layer of lubricant (1) [2]

12 (a)

Transducer	Environmental change sensed	Example of use
LDR	Light [1]	Burglar alarm [1]
Thermistor [1]	Temperature	Frost alarm
Strain gauge	Length of a structural member	Measure strain in a joist [1]

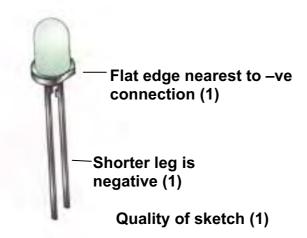
Page 6	Mark Scheme: Teachers' version	Syllabus
	IGCSE – May/June 2011	0445
(b) (i)	Light sensitive cell (1)	Cambridge.con
	Connecting wires (1)	



(ii)



(c) (i) Sketch and label an LED component to show the positive and negative connections and how these connections are identifiable.



[3]

[3]

[3]

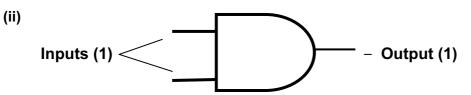
- (ii) An LED must be protected (1) from excessive current (1) [2]
- (iii) On / off indicator lamp on electrical appliance. [1]

(d) (i)
$$V = I.R$$

 $9 = .02 . R (1)$
 $R = 9 / .02 (1)$
 $R = 450 \Omega (1)$

www.papaCambridge.com Page 7 Mark Scheme: Teachers' version IGCSE – May/June 2011 Syllabus 0445

(e) (i) AND



Shape (1)

[3]

13

,		
	Number	Name
	1	Strut
	2	Tie
	3	Cantilever
	4	(Simply supported) beam

[4]

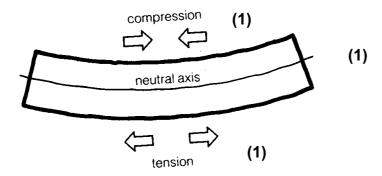
(b) Increases the rigidity (1) and limits the tendency to buckle (1).

[2]

(c) (i) It is a rigid section that supports the load (1) but is lightweight (1).

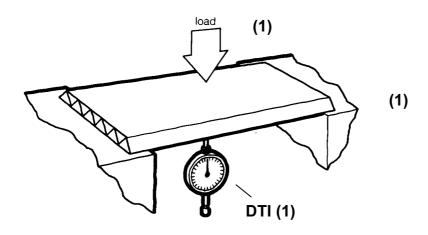
[2]

(ii)



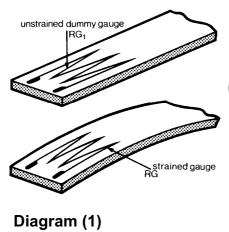
[3]

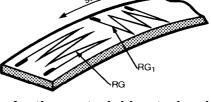
Page 8	Mark Scheme: Teachers' version	Syllabus	
	IGCSE – May/June 2011	0445	
(d)		Call	
(u)	load (1)	134.	
		To the state of th	
		1.6	
		40	3
/ 4		(1)	



[3]

(e)





As the material is strained the change in size of the strain gauge changes its resistance (1) which can be read as a value of strain. (1)

[3]

WWW. PapaCamb Syllabus 0445 Mark Scheme: Teachers' version IGCSE – May/June 2011 Page 9

(f) (i)

Joining method	Diagram	Use
Welding		Framework for a building. [1]
	[2]	
Sleeving [1]	leeve	Joining tent poles.
Nuts and bolts		'Dexion' shelving [1]

(ii) To distribute the load (1) over a wider area (1) thus reducing the stress on the component (1). [3]