

Cambridge IGCSE[™](9–1)

DESIGN & TECHNOLOGY

0979/12

Paper 1 Product Design

October/November 2023

1 hour 15 minutes

You must answer on the two pre-printed A3 answer sheets.

You will need: Two A3 pre-printed answer sheets (enclosed)

Standard drawing equipment

Coloured pencils


INSTRUCTIONS

Answer one question.

- Use an HB pencil for any drawings and a black or dark blue pen for any writing.
- Write your name, centre number and candidate number in the space on **both** pre-printed answer sheets.
- Answer in the space provided on the answer sheets.
- Do **not** use an erasable pen, staples, paper clips, glue or correction fluid.
- Do not write on any bar codes.
- You may use a calculator.
- You may use standard drawing equipment, including coloured pencils.
- At the end of the examination, hand in your named A3 answer sheets. Do not fasten them together and do not punch holes in the sheets or tie with string.


INFORMATION

- The total mark for this paper is 50.
- The number of marks for each question or part question is shown in brackets [].
- All dimensions are in millimetres.



Answer one question only on the A3 pre-printed answer sheets provided.

1 A selection of fresh fruit is often displayed in a café.



Design a countertop storage unit to hold and display fresh fruit. The storage unit must be adjustable so that it can hold different types of fruit.

- (a) List **four** additional points about the function of such a countertop storage unit that you consider to be important. [4]
- (b) Use sketches and notes to show **two** methods of making a storage unit adjustable to hold different shaped items. [4]
- (c) Develop and sketch three separate ideas for the countertop storage unit. [12]
- (d) Evaluate your three ideas. Choose **one** idea to develop further and justify your choice. [8]
- (e) Draw, using a method of your own choice, a full solution to the design problem. Include construction details and important dimensions. [12]
- (f) Suggest **two** suitable specific materials for the solution you have drawn in part (e) and give reasons for your choice. [4]
- (g) Outline a method that could be used to manufacture **one** part of your solution drawn in part (e). Include the names of the tools used. [6]

© UCLES 2023 0979/12/O/N/23


2 Eating fresh fruit is good for your health.



Design a freestanding interactive display that encourages young children to eat fresh fruit. The display must slot together and should include fruit shapes that are made from lightweight graphic materials.

- (a) List **four** additional points about the function of such a freestanding interactive display that you consider to be important. [4]
- (b) Use sketches and notes to show **two** methods of temporarily attaching lightweight graphic materials to a backing board. [4]
- (c) Develop and sketch three separate ideas for the freestanding interactive display. [12]
- (d) Evaluate your three ideas. Choose **one** idea to develop further and justify your choice. [8]
- (e) Draw, using a method of your own choice, a full solution to the design problem. Include construction details and important dimensions. [12]
- (f) Suggest **two** suitable specific materials for the solution you have drawn in part (e) and give reasons for your choice. [4]
- (g) Outline a method that could be used to manufacture **one** part of your solution drawn in part (e). Include the names of the tools used. [6]

3 Soft fruit can be squeezed to make a juice drink.





size of glass top of glass: Ø70 mm height: 150 mm

Design a device that will squeeze soft fruit to make a juice drink. The device must fit over the glass shown above so that the juice falls into the glass.

- (a) List **four** additional points about the function of such a device that you consider to be important. [4]
- (b) Use sketches and notes to show **two** mechanisms that could be used to squeeze soft fruit.
 [4]
- (c) Develop and sketch three separate ideas for the device. [12]
- (d) Evaluate your three ideas. Choose **one** idea to develop further and justify your choice. [8]
- (e) Draw, using a method of your own choice, a full solution to the design problem. Include construction details and important dimensions. [12]
- (f) Suggest **two** suitable specific materials for the solution you have drawn in part (e) and give reasons for your choice. [4]
- (g) Outline a method that could be used to manufacture **one** part of your solution drawn in part (e). Include the names of the tools used. [6]

Permission to reproduce items where third-party owned material protected by copyright is included has been sought and cleared where possible. Every reasonable effort has been made by the publisher (UCLES) to trace copyright holders, but if any items requiring clearance have unwittingly been included, the publisher will be pleased to make amends at the earliest possible opportunity.

To avoid the issue of disclosure of answer-related information to candidates, all copyright acknowledgements are reproduced online in the Cambridge Assessment International Education Copyright Acknowledgements Booklet. This is produced for each series of examinations and is freely available to download at www.cambridgeinternational.org after the live examination series.

Cambridge Assessment International Education is part of Cambridge Assessment. Cambridge Assessment is the brand name of the University of Cambridge Local Examinations Syndicate (UCLES), which is a department of the University of Cambridge.

© UCLES 2023 0979/12/O/N/23