

UNIVERSITY OF CAMBRIDGE INTERNATIONAL EXAMINATIONS International General Certificate of Secondary Education

	CANDIDATE NAME				
	CENTRE NUMBER		CANDIDATE NUMBER		
* 3 7	CAMBRIDGE IN	TERNATIONAL MATHEMATICS	0607/04		
6 %	Paper 4 (Extende	ed)	October/November 2013		
_			2 hours 15 minutes		
5 8	Candidates ansv	ver on the Question Paper.			
0 9 3	Additional Materi	als: Geometrical Instruments Graphics Calculator			

READ THESE INSTRUCTIONS FIRST

Write your Centre number, candidate number and name on all the work you hand in.

Write in dark blue or black pen.

Do not use staples, paper clips, highlighters, glue or correction fluid.

You may use a pencil for any diagrams or graphs.

DO NOT WRITE IN ANY BARCODES.

Answer all the questions.

Unless instructed otherwise, give your answers exactly or correct to three significant figures as appropriate. Answers in degrees should be given to one decimal place.

For π , use your calculator value.

You must show all the relevant working to gain full marks and you will be given marks for correct methods, including sketches, even if your answer is incorrect.

The number of marks is given in brackets [] at the end of each question or part question. The total number of marks for this paper is 120.

For Examiner's Use		

This document consists of 18 printed pages and 2 blank pages.

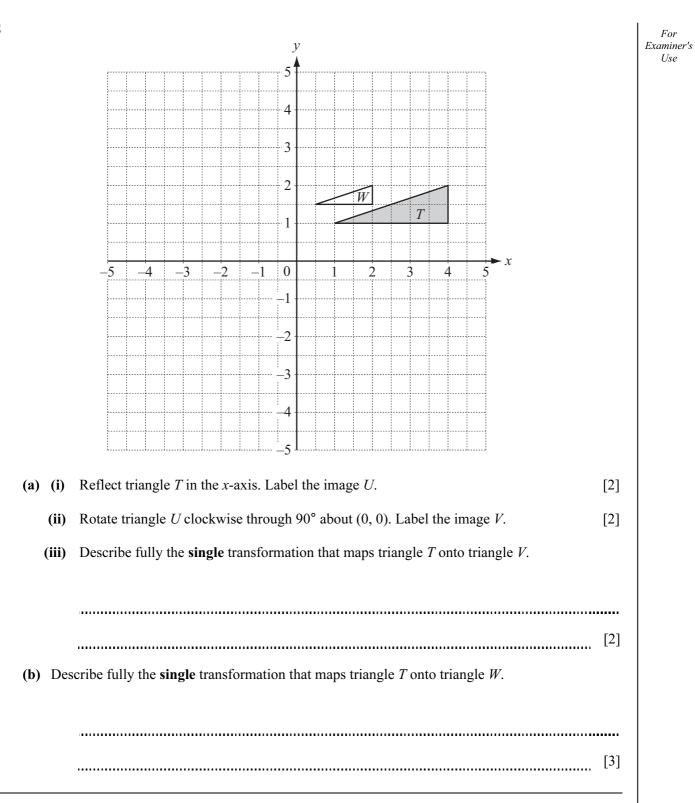


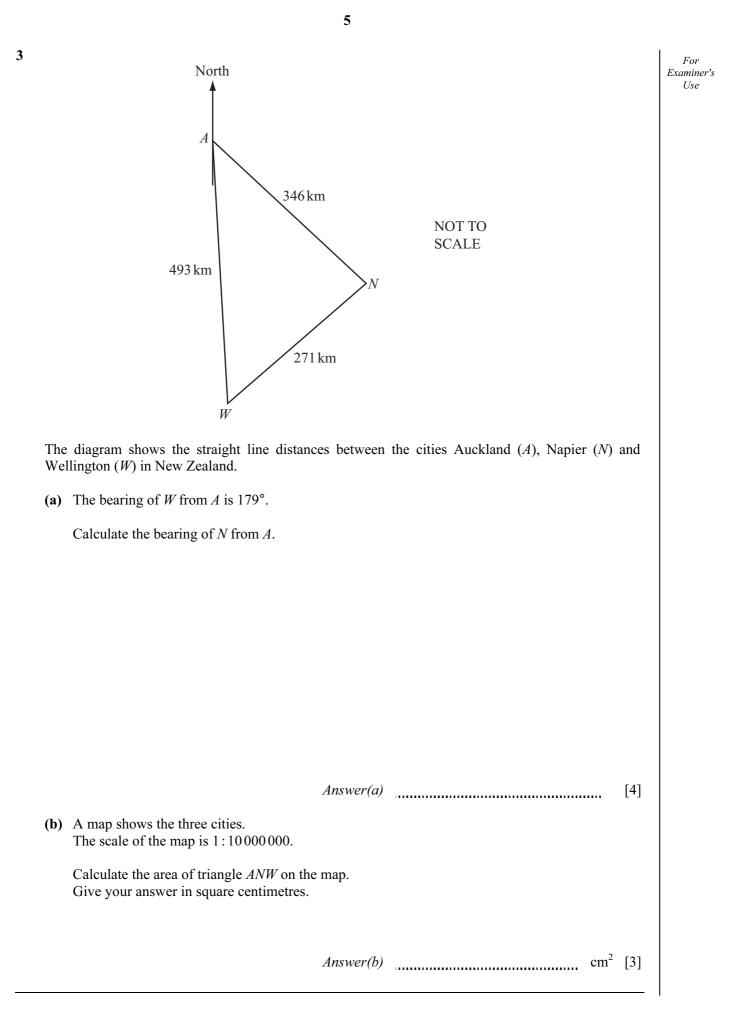
Formula List

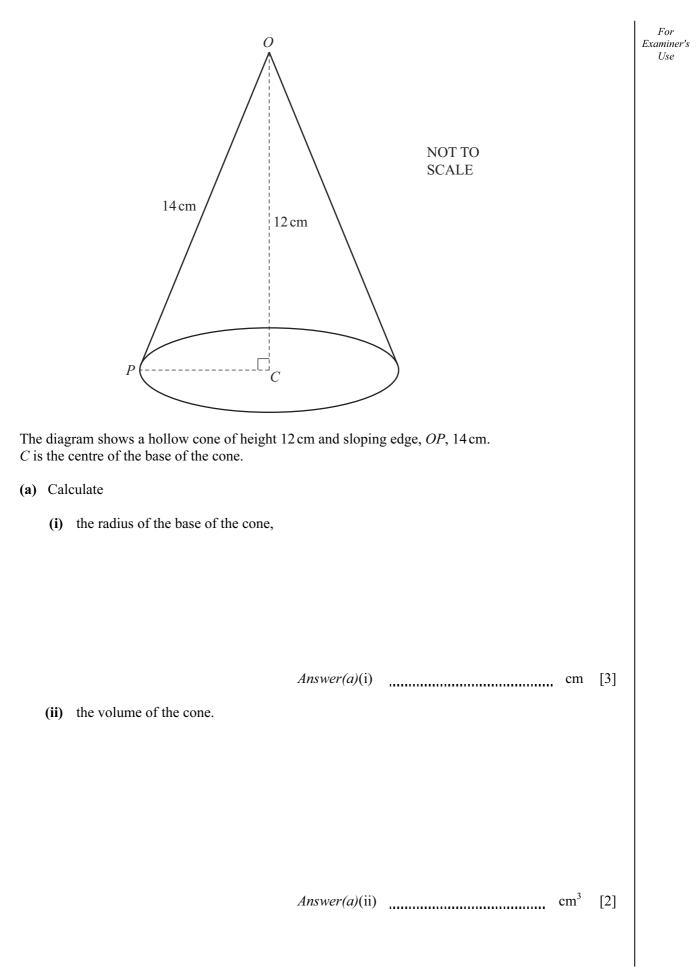
$ax^2 + bx + c = 0$	$x = \frac{-b \pm \sqrt{b^2 - 4ac}}{2a}$
inder of radius <i>r</i> , height <i>h</i> .	$A = 2\pi rh$
e of radius r, sloping edge l.	$A = \pi r l$
ere of radius <i>r</i> .	$A = 4\pi r^2$
rrea A, height h.	$V=\frac{1}{3}Ah$
us r, height h.	$V = \pi r^2 h$
r, height <i>h</i> .	$V = \frac{1}{3}\pi r^2 h$
S <i>r</i> .	$V = \frac{4}{3}\pi r^3$
	$\frac{a}{\sin A} = \frac{b}{\sin B} = \frac{c}{\sin C}$ $a^2 = b^2 + c^2 - 2bc \cos A$ $\operatorname{Area} = \frac{1}{2}bc \sin A$
	inder of radius <i>r</i> , height <i>h</i> . e of radius <i>r</i> , sloping edge <i>l</i> . ere of radius <i>r</i> . urea <i>A</i> , height <i>h</i> . us <i>r</i> , height <i>h</i> .

Answer a	Ill the	questions.
-----------------	---------	------------

			Answer all the questions.		For
1	Mai	nuel l	buys a car for \$8000.		Examiner's Use
	(a)	Eac	h year the value of the car decreases by 8% of its value at the start of the year.		
		(i)	Calculate the value of the car after 5 years.		
			Answer(a)(i) \$	[2]	
		(ii)	Calculate how many more years it takes for the value of the car to be less than \$4000.		
			Answer(a)(ii)	[2]	
	(b)		nuel has a journey of 235 km. journey takes 3 h 15 min and the car uses 19.7 litres of fuel.		
		(i)	Calculate the average speed of the journey in kilometres per hour.		
			Answer(b)(i) km/h	[2]	
		(ii)	Find the rate at which the car uses fuel.		
			Give your answer in litres per 100 km.		
			Answer(b)(ii) l/100 km	[1]	



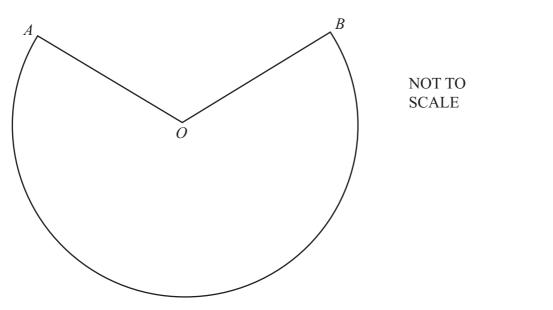




6

© UCLES 2013

(b) The cone is cut along the sloping edge *OP* and opened out to make a sector of a circle.



(i) Calculate the area of the sector and show that it rounds to 317 cm², correct to 3 significant figures.

(ii) Calculate the reflex angle *AOB*.

Answer(b)(ii) [3]

[2]

For Examiner's Use

200 180 160 140 Cumulative frequency 120 100 80 60 40 20 0 5 10 15 20 25 30 35 Time spent on homework (hours) (a) Find (i) the median, Answer(a)(i) h [1] (ii) the lower quartile, Answer(a)(ii) h [1] (iii) the inter-quartile range, Answer(a)(iii) _____ h [1] (iv) the 90th percentile, h [1] Answer(a)(iv) (v) the number of students who spend more than 10 hours on homework. Answer(a)(v) [2] For

Examiner's Use

200 students each record the number of hours, *h*, they spend on homework in one week.

The cumulative frequency curve shows the results.

Time spent on homework <i>h</i> hours	$0 < h \le 10$	$10 < h \le 15$	$15 < h \le 20$	$20 < h \le 25$	$25 < h \le 35$
Frequency	20	20		50	

(b) (i) Use the cumulative frequency curve to complete the frequency table.

(ii) Calculate an estimate of the mean number of hours spent on homework.

Answer(b)(ii) h [2]


(iii) The data is used to draw a histogram.

Complete the frequency density table. (Do not draw the histogram.)

Time spent on homework <i>h</i> hours	$0 < h \le 15$	$15 < h \le 20$	$20 < h \le 25$	$25 < h \le 35$
Frequency density			10	

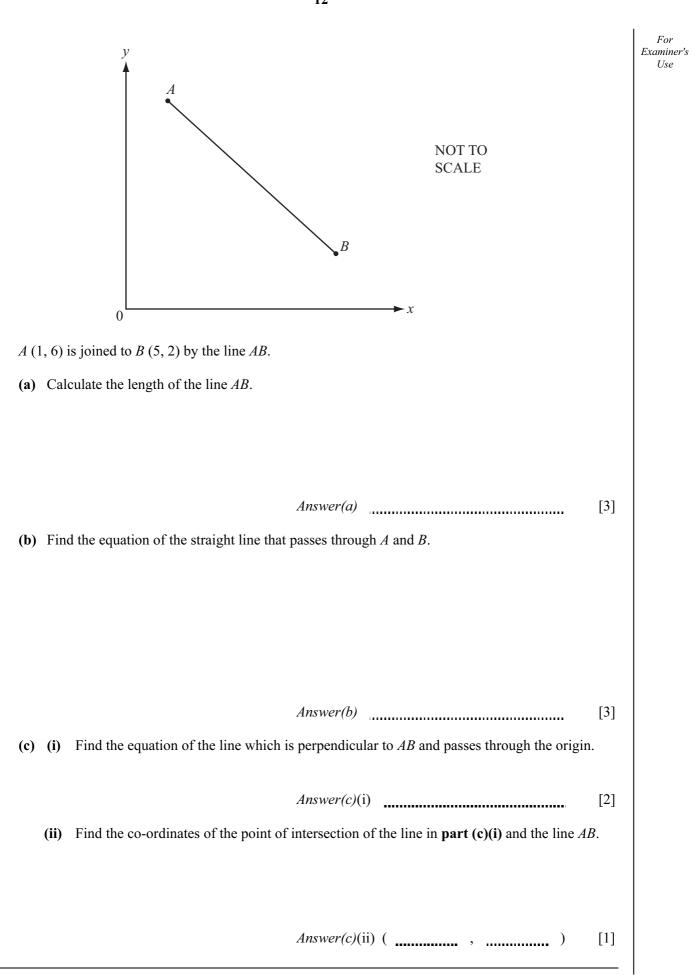
[3]

For Examiner's Use



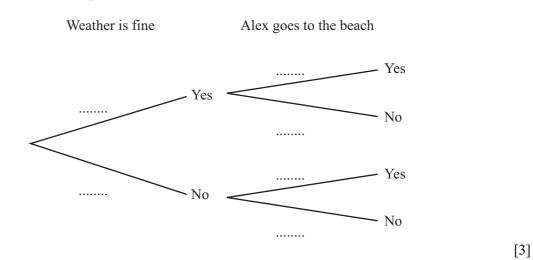
		11		
(f)	g(x) = 3 - x			For Examiner's
(i)	On the diagram, sketch the graph of	y = g(x).	[1]	Use
(ii)	Solve the equation $f(x) = g(x)$.			
		Answer(f)(ii) $x = $ or $x =$	[2]	
(iii)	Show that the equation $f(x) = g(x)$	can be re-arranged into $x^2 + x - 9 = 0$.		
			[3]	
(iv)	The exact solutions of the equation	$x^2 + x - 9 = 0$ are $\frac{-1 \pm \sqrt{k}}{k}$.		
		2		
	Find the value of <i>k</i> .			
		Answer(f)(iv) $k =$	[2]	

[Turn over

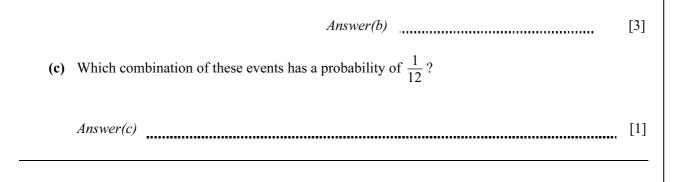


8			For Examiner's Use
	(a)	21, 17, 13, 9, 5,	0.00
	(b)	<i>Answer(a)</i> [2] 3, 6, 12, 24, 48,	
	(c)	$Answer(b) \qquad [2]$ $\frac{1}{4}, \frac{4}{5}, \frac{9}{6}, \frac{16}{7}, \frac{25}{8}, \dots \dots$	
	(d)	<i>Answer(c)</i> [2] 0, 6, 24, 60, 120,	
		Answer(d) [4]	

- 9 If the weather is fine, the probability that Alex goes to the beach is $\frac{9}{10}$. If the weather is not fine, the probability that Alex goes to the beach is $\frac{3}{10}$. The probability that the weather will be fine is $\frac{5}{6}$.
 - (a) Complete the tree diagram.

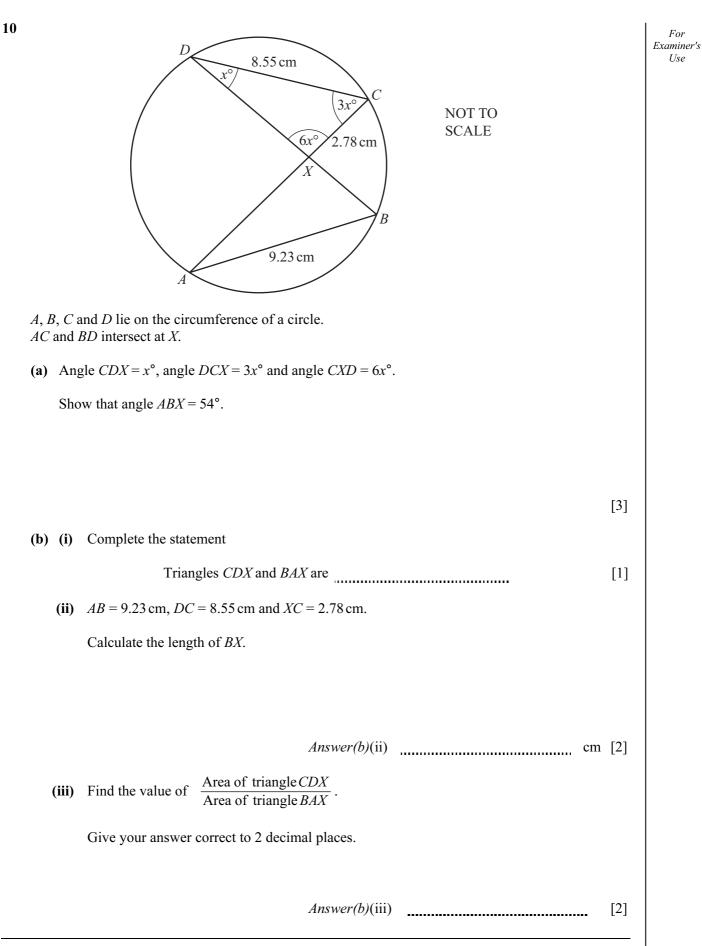


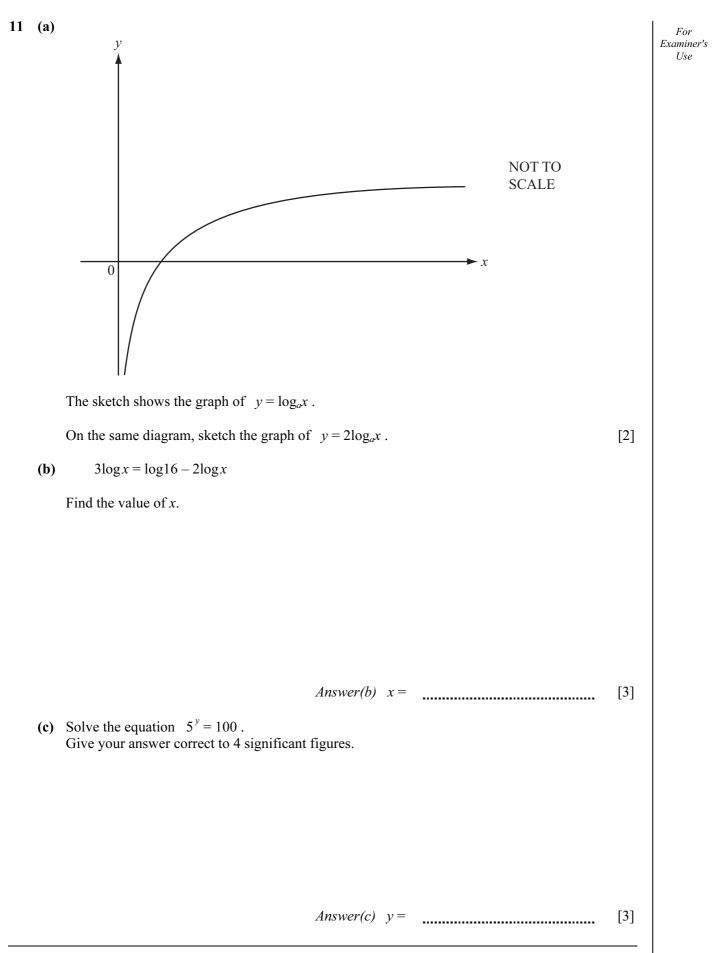
(b) Find the probability that Alex goes to the beach.

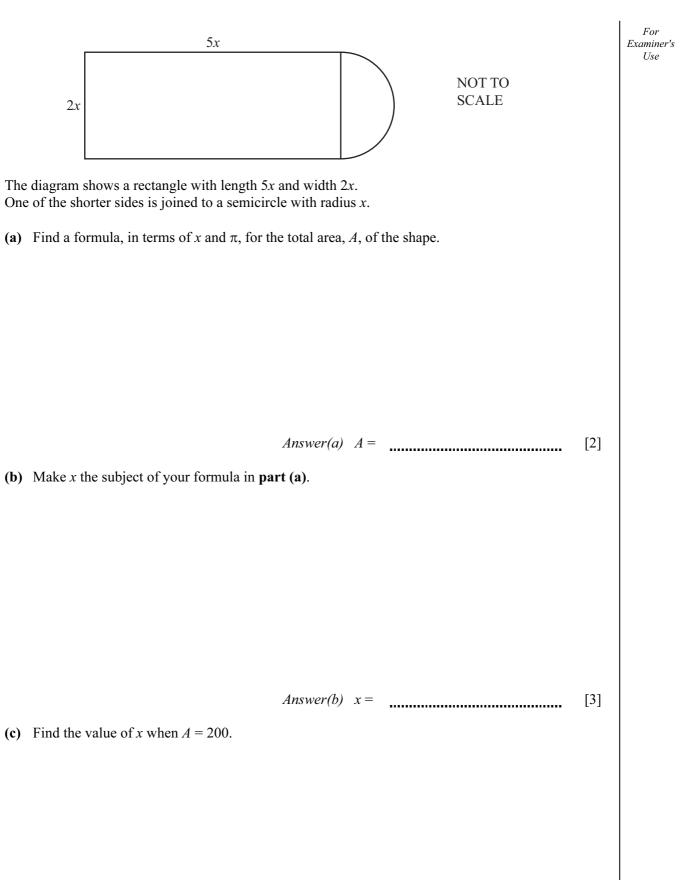


For

Examiner's Use







 $Answer(c) \quad x =$ [1]

 $2x^2 - x - 1$

Answer(a)(i) [2]

For

Examiner's Use

(ii) Write as a single fraction in its simplest form.

$$\frac{1}{2x^2 - x - 1} + \frac{4}{x - 1}$$

Answer(a)(ii) [3]

(b) Simplify.

13 (a) (i) Factorise.

$$\frac{p^2 - 25q^2}{p + 5q - pt - 5qt}$$

0607/04/O/N/13

Answer(b) [4]

BLANK PAGE

BLANK PAGE

Permission to reproduce items where third-party owned material protected by copyright is included has been sought and cleared where possible. Every reasonable effort has been made by the publisher (UCLES) to trace copyright holders, but if any items requiring clearance have unwittingly been included, the publisher will be pleased to make amends at the earliest possible opportunity.

University of Cambridge International Examinations is part of the Cambridge Assessment Group. Cambridge Assessment is the brand name of University of Cambridge Local Examinations Syndicate (UCLES), which is itself a department of the University of Cambridge.