UNIVERSITY OF CAMBRIDGE INTERNATIONAL EXAMINATIONS International General Certificate of Secondary Education

MATHEMATICS



Paper 3 (Core)

0580/03 0581/03

Candidates answer on the Question Paper. Additional Materials: Electronic calculator

Geometrical instruments

October/November 2004

Mathematical tables (optional)

Tracing paper (optional) 2 hours

Candidate Name						
Centre Candidate Number Number						
READ THESE INSTRUCTIONS FIRST						
Write your Centre number, candidate number and name on all the work you hand it write in dark blue or black pen in the spaces provided on the Question Paper. You may use a pencil for any diagrams or graphs. Do not use staples, paper clips, highlighters, glue or correction fluid. DO NOT WRITE IN THE BARCODE. DO NOT WRITE IN THE GREY AREAS BETWEEN THE PAGES. Answer all questions. If working is needed for any question it must be shown below that question. The number of marks is given in brackets [] at the end of each question or part question.						
For Examiner's Use						
The total number of marks for this paper is 104.						
Electronic calculators should be used.						
If the degree of accuracy is not specified in the question, and if the answer is						
not exact, give the answer to three significant figures. Given answers						
in degrees to one decimal place.						

This document consists of 15 printed pages and 1 blank page.

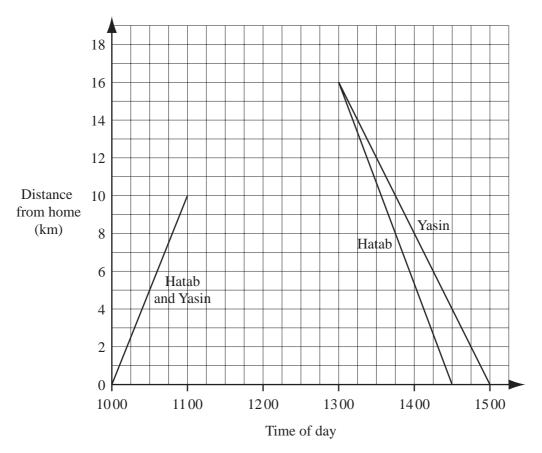


For π , use either your calculator value or 3.142.

www.PapaCambridge.com

1 (a) Two friends, Hatab and Yasin, went on a cycle ride.

Part of the distance-time graph for their journey is shown below.



For the first part of the journey they cycled at the same speed.

(i) Find their speed for the first part of the journey.

	Answer(a)(i) km/h [1]
(ii)	At 11 00 they stopped for half an hour. Show this on the graph. [1]
(iii)	They continued on their ride and at 1245 they were 16 kilometres from home. Show this part of the journey on the graph. [1]
(iv)	They stopped again and then had a race going home.
	(a) For how long did they stop?
	Answer(a)(iv)(a) min [1]
	(b) Who won the race?
	$Answer(a)(iv)(b) \qquad [1]$
(v)	What was the total length of their journey?
	Answer(a)(v) km [1]

as Andridge Com

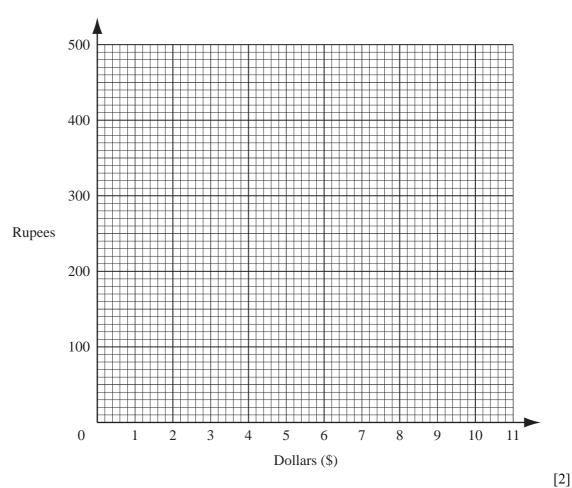
(b) On a certain day the conversion rate between dollars (\$) and Indian rupees was

$$$1 = 45 \text{ rupees.}$$

(i) How many rupees were equivalent to \$10?

4 (1)(*)		F 4 7
Answer(b)(i)	rupees	111
111151101 (0)(1)	 Tupees	L * J

(ii) Use this information to draw a conversion graph on the axes below.



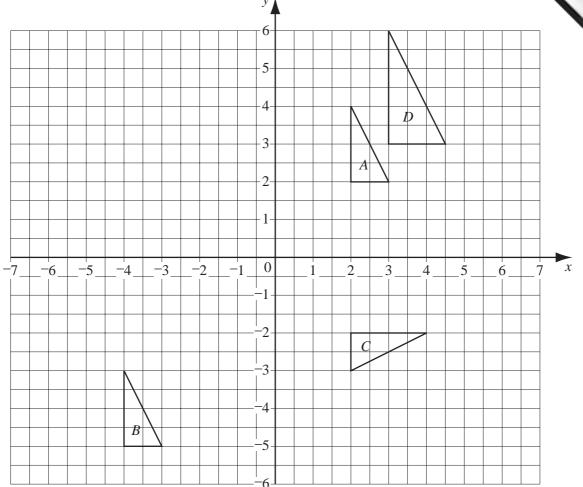
(iii) Use your graph to find

(a) how many rupees were equivalent to \$6.80,

Answer(b)(iii)(a) rupees [1]

(b) how many dollars were equivalent to 480 rupees.

 $Answer(b)(iii)(b) \quad \$ \qquad [1]$



(a) Describe fully the single transformation that maps triangle A onto triangle B.

Answer(a)

[3]

(b) Describe fully the single transformation that maps triangle A onto triangle C.

Answer(b)

[3]

(c) Find the centre and the scale factor of the enlargement that maps triangle A onto triangle D.

Answer(c) centre (_____, ____) scale factor_____ [2]

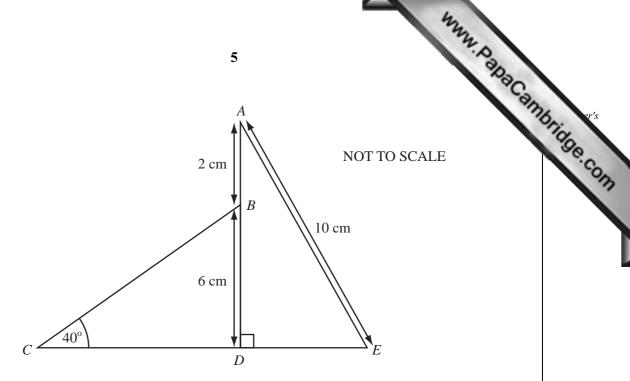
- (d) On the grid
 - draw the image of triangle A under a reflection in the line x = -1,

[2]

(ii) draw the image of triangle B under a rotation of 180° about (-4, -3).

[2]

3



On the above diagram, AB = 2 cm, BD = 6 cm, AE = 10 cm, angle $BCD = 40^{\circ}$ and angle $BDE = 90^{\circ}$.

(a) Write down the length of AD.

(b) Calculate the length of *DE*.

(c) Calculate the size of angle AED.

$$Answer(c) \text{ angle } AED = \underline{\qquad} [2]$$

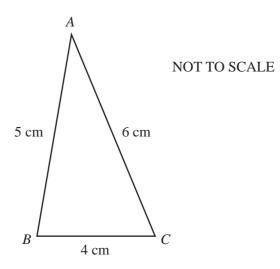
(d) Calculate the length of CD.

(e) Find the length of CE.

www.PapaCambridge.com

[3]

4 (a)



(i) In the space below, using a ruler and compasses only, construct the above triangle accurately.

(ii) Using the triangle you have drawn, measure and write down the size of angle ACB.

$$Answer(a)(ii) angle ACB = \underline{\qquad} [1]$$

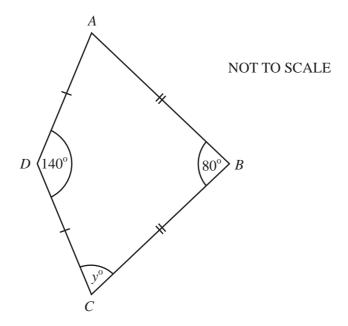
(b) In the diagram below two points, P and Q, are joined by a straight line.





- (i) On the diagram draw the locus of all the points that are 4 centimetres from the line PQ. [3]
- (ii) On the same diagram, using a straight edge and compasses only, construct the locus of the points that are equidistant from P and Q.
 Show all your construction lines.
- (iii) Shade the region which contains the points that are closer to P than to Q and are less than 4 centimetres from the line PQ. [2]

5 (a)



In the diagram above AB=BC and AD=DC.

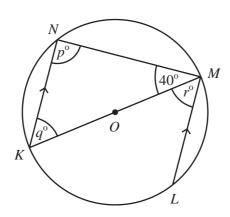
(i) What is the special name of the quadrilateral ABCD?

www.PapaCambridge.com

- (ii) On the diagram draw the line of symmetry. [1]
- (iii) Calculate the value of y.

$$Answer(a)(iii) y =$$
 [2]

(b)



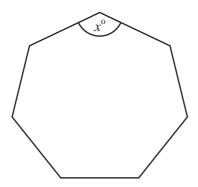
NOT TO SCALE

In the diagram above, the points K, L, M and N lie on the circle centre O. KN is parallel to LM.

Find the values of p,q and r.

$$Answer(b) p = \underbrace{\qquad}, q = \underbrace{\qquad}, r = \underbrace{\qquad} [3]$$

(c)



NOT TO SCALE

www.PapaCambridge.com

The diagram above shows a regular seven-sided polygon.

Each of the interior angles measures x° .

One of the angles is marked in the diagram. Calculate the value of *x*, giving your answer correct to 1 decimal place.

Show all your working.

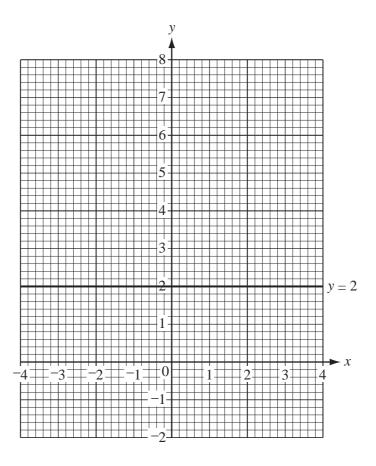
Answer(c)	x =	Γ2
Answer(c)	λ –	 1-

www.PapaCambridge.com

(a) Complete the table below for $y = x^2 - 2x$.

х	-2	-1	0	1	2	3	4
У	8			-1		3	8

(b) On the grid below, draw the graph of $y = x^2 - 2x$ for $-2 \le x \le 4$.



[4]

(c) The line y = 2 is drawn on the diagram. Use your graph to find the values of x that solve the equation $x^2 - 2x = 2$.

$$Answer(c) \quad x = \qquad \text{or } x = \qquad [2]$$

(d) Complete the table below for y = 4 - x.

х	-4	0	4
У	8		

[2]

(e) On the grid above, draw the line y = 4 - x for $-4 \le x \le 4$.

[1]

(f) Write down the x coordinates of the points of intersection of the graphs of $y = x^2 - 2x$ and y = 4 - x.

$$Answer(f) \quad x = \underbrace{\qquad \text{or } x = }$$
 [2]

- 7 (a) Rajeesh thought of a number. He multiplied this number by 2. He then added 10. The answer was 42.
 - (i) What was the number Rajeesh first thought of?

(ii) Simon thought of a number *x*. He multiplied this number by 3 and then added 8. Write down an expression in *x* for his answer.

$$Answer(a)(ii)$$
 [2]

(b) Simplify -8a + 7b - a - 2b.

(c) Factorise fully $6a - 9a^2$.

$$Answer(c) \qquad [2]$$

(d) Make t the subject of the formula

$$v = u + at$$
.

(e) Solve the simultaneous equations

$$8x + 2y = 13,$$

 $3x + y = 4.$

$$Answer(e) \quad x =$$
, $y =$ [4]

8	(a)	The list shows	the rainfall	in millimetres	in Prestbury	y for the	12 months	of 2002

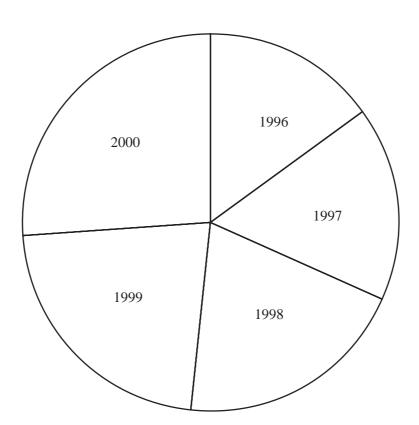
(i) Write down the mode.

					44	
	12					W. Par
in P	restbu	ry for t	he 12 m	onths of	2002.	acan.
41	22	37	167	87	170	andi
An	swer(<i>a)</i> (i)				mm [1]

(ii) Find the median.

(iii) Calculate the mean.

(b) During the years 1996 - 2000 the total rainfall in Prestbury was 5400 millimetres. The pie chart shows how this was spread over the five years.



- (i) Measure the angles of the sectors for 1998, 1999 and 2000. Write your answers in the table below.
- (ii) Work out the annual rainfall, in millimetres, for each of the years 1998, 1999 and 2000. Write your answers in the table below.

Answers (b)(i) and (ii)

Year	Angle (degrees)	Rainfall (mm)
1996	54	810
1997	60	900
1998		
1999		
2000		
Total	360	5400

(iii)	What do you notice about the trend in the rainfall from 1996 to 2000?	
	Answer(b)(iii)	
		[1]

[3] Se.com

S.
SaCalindridge 375
Office 1
.0.

9 (a) A pattern of numbers is shown below.

row										
1▶					1					
2				2	3	4				
3▶			5	6	7	8	9			
4		10	11	12	13	14	15	16		
5▶	17	18	19	20	21	22	23	24	25	
6 26										

(i)	On the	diagram	complete	row	6.
-----	--------	---------	----------	-----	----

[1]

(ii) The last numbers in each row form a sequence.

(a) What is the special name given to these numbers?

$$Answer(a)(ii)(a) \qquad [1]$$

(b) Write down the last number in the 10th row.

$$Answer(a)(ii)(b)$$
 [1]

(c) Write down an expression for the last number in the *n*th row.

$$Answer(a)(ii)(c)$$
 [1]

(iii) The numbers in the middle column of the pattern form a sequence.

(a) Write down the next number in this sequence.

(b) The expression for the *n*th number in this sequence is $n^2 - n + 1$. Work out the 30th number.

$$Answer(a)(iii)(b)$$
 [2]

(b) Another pattern of numbers is shown below.

ttern o	of numbers	s is sho	own be	low.	15						mm.	DanaCar	Abridge.Co	
row													Dride V's	
1		1	2	3	4	5	6	7	8	9	10		26.C	2
2		11	12	13	14	15	16	17	18	19	20			?
3		21	22	23	24	25	26	27	28	29	30			
4		31	32	33	34	35	36	37	38	39	40			Į.

(i) What is the last number in the 10th row?

(ii) Find an expression for the last number in the *n*th row.

(iii) What is the first number in the 10th row?

(iv) Find an expression for the **first** number in the *n*th row.

16

BLANK PAGE

MM. Papa Cambridge Com

Every reasonable effort has been made to trace all copyright holders where the publishers (i.e. UCLES) are aware that third-party material has been reproduced. The publishers would be pleased to hear from anyone whose rights they have unwittingly infringed.