

Cambridge Assessment International Education

Cambridge International General Certificate of Secondary Education

CANDIDATE NAME					
CENTRE NUMBER			CANDIDATE NUMBER		

9252898331

CAMBRIDGE INTERNATIONAL MATHEMATICS

0607/32

Paper 3 (Core) May/June 2019

1 hour 45 minutes

Candidates answer on the Question Paper.

Additional Materials: Geometrical Instruments

Graphics Calculator

READ THESE INSTRUCTIONS FIRST

Write your centre number, candidate number and name on all the work you hand in.

Write in dark blue or black pen.

Do not use staples, paper clips, glue or correction fluid.

You may use an HB pencil for any diagrams or graphs.

DO NOT WRITE IN ANY BARCODES.

Answer all the questions.

Unless instructed otherwise, give your answers exactly or correct to three significant figures as appropriate.

Answers in degrees should be given to one decimal place.

For π , use your calculator value.

You must show all the relevant working to gain full marks and you will be given marks for correct methods, including sketches, even if your answer is incorrect.

The number of marks is given in brackets [] at the end of each question or part question.

The total number of marks for this paper is 96.



Formula List

Area, A, of triangle, base b, height h.

 $A = \frac{1}{2}bh$

Area, A, of circle, radius r.

 $A = \pi r^2$

Circumference, C, of circle, radius r.

 $C = 2\pi r$

Curved surface area, A, of cylinder of radius r, height h.

 $A = 2\pi rh$

Curved surface area, A, of cone of radius r, sloping edge l.

 $A = \pi r l$

Curved surface area, A, of sphere of radius r.

 $A=4\pi r^2$

Volume, V, of prism, cross-sectional area A, length l.

V = Al

Volume, V, of pyramid, base area A, height h.

 $V = \frac{1}{3}Ah$

Volume, V, of cylinder of radius r, height h.

 $V = \pi r^2 h$

Volume, V, of cone of radius r, height h.

 $V = \frac{1}{3}\pi r^2 h$

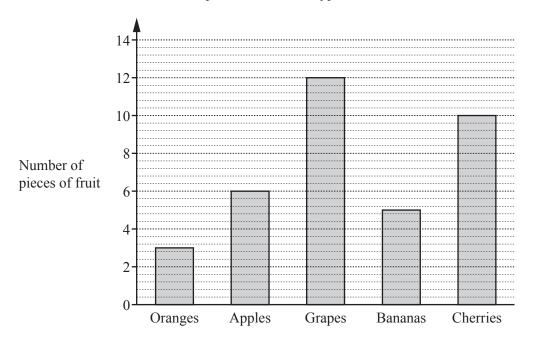
Volume, V, of sphere of radius r.

 $V = \frac{4}{3}\pi r^3$

Answer all the questions.

(a)	Write in words the number 27 003.	F13
(b)		[1]
		[1]
(c)	Write down a square number between 30 and 50.	[1]
(d)	Complete the list of factors of 12.	
(e)	Work out $\sqrt{2.6} - 0.7^2$.	, 2,, 6, [2]
		[1]
Mr	and Mrs Tan and their three children go on a boat trip.	
(a)	One adult fare costs \$15 and one child fare costs \$8.	
	(i) Find the total cost of their fares.	
	(ii) Find how much change they receive from \$100.	\$[2]
		\$[1]
(b)	The boat sails 6 km in 90 minutes.	
	Work out the speed of the boat in km/h.	
		km/h [3]
	(b) (c) (d) (e) Mr (a)	 (c) Write 0.37 as a fraction. (d) Complete the list of factors of 12. (e) Work out √2.6 – 0.7². Mr and Mrs Tan and their three children go on a boat trip. (a) One adult fare costs \$15 and one child fare costs \$8. (i) Find the total cost of their fares. (ii) Find how much change they receive from \$100. (b) The boat sails 6 km in 90 minutes.

3 (a) The bar chart shows the number of pieces of different types of fruit in a basket.



(i)	Find the total number of pieces of fruit in the basket.	
(ii)	Find how many more cherries there are than oranges.	 [1]
(iii)	One piece of fruit is chosen at random from the basket. Find the probability that it is a banana.	 [1]
		Г11

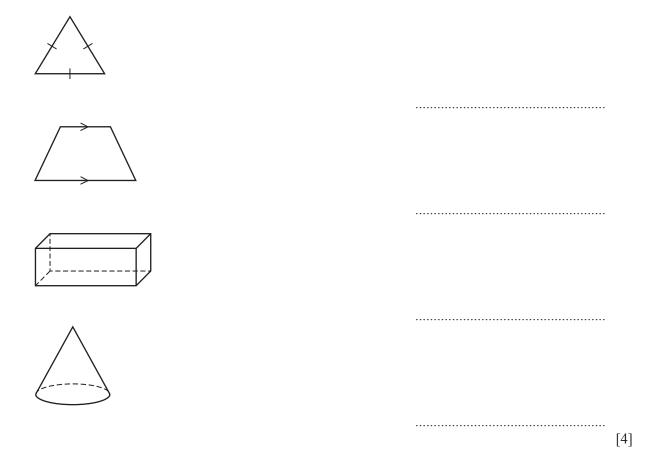
(iv) Find the percentage of pieces of fruit in the basket that are apples.

.....% [2]

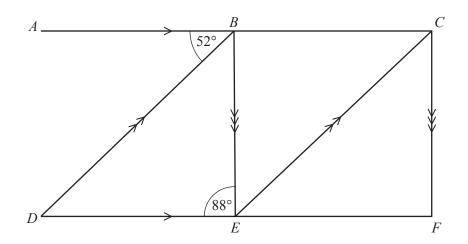
(b)

Fron	m this list of eleven numbers, find	
(i)	the mode,	
(ii)	the range,	 [1]
(iii)	the median,	[1]
(iv)	the mean,	[1]
(v)	the lower quartile,	 [1]
(vi)	the inter-quartile range.	 [1]
		[1]

4 (a) Write down the correct mathematical name for each shape.



(b)



NOT TO SCALE

ABC is parallel to DEF, DB is parallel to EC and BE is parallel to CF. Angle $ABD = 52^{\circ}$ and angle $DEB = 88^{\circ}$.

Find the size of

(i) angle BDE,

Angle
$$BDE = \dots$$
 [1]

(ii) angle *DBE*,

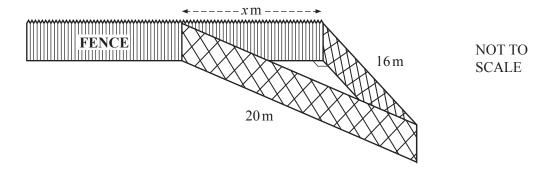
Angle
$$DBE = \dots$$
 [1]

(iii) angle CFE,

(iv) angle CBE,

(v) angle BEC.

5 (a) Siobhan makes a rabbit run in the shape of a right-angled triangle. She uses x metres of the garden fence for one side of the run. The other two sides are made from 36 metres of wire mesh, as shown in the diagram.

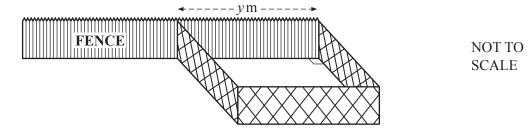


(i) Work out the value of x.

x =	:	Г31
		L

(ii) Find the area of garden used for the run.

(b) Siobhan's friend makes a rabbit run in the shape of a square. She uses *y* metres of the garden fence for one side of the run. The other three sides are made from 36 metres of wire mesh.

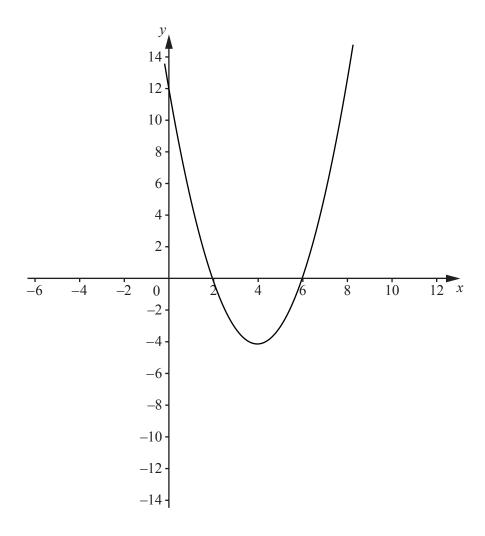


(i) Work out the value of y.

$$y = \dots$$
 [1]

(ii) Find the area of garden used for the square run.

m^2 [1]



The diagram shows the graph of y = f(x).

(a) Write down the zeros of y = f(x).

$$x =$$
 or $x =$ [1]

(b) On the diagram, draw the line of symmetry of y = f(x). [1]

(c) Write down the co-ordinates of the *y*-intercept.

(.....) [1]

(d) On the diagram

(i) sketch the image of the graph of y = f(x) after reflection in the x-axis, [1]

(ii) sketch the graph of y = f(x) + 2, [1]

(iii) sketch the graph of y = f(x+3). [1]

(a)	Joska and Sem go to the cinema to see a film. The film starts at 15 45 and lasts for 1 hour 53 minutes.	
	Work out the time that the film ends.	
		[1]
(b)	NOT TO SCALE R C C C C C C C C C C C C	
	The cinema shop sells popcorn in small boxes and large boxes. Each box is a cuboid and the cuboids are mathematically similar. The small box has dimensions 6cm by 6cm by 10cm . The ratio of dimensions small box : large box = $2 : 3$.	
	Work out the dimensions of a large box.	
(c)	cm by cm by cm Find the volume of a small box and the volume of a large box.	[2]
	small box =cm ³	
	large box =cm 3	[2]
(d)	A small box of popcorn costs \$2.50 and a large box of popcorn costs \$4.00 .	
	Find which box of popcorn is the better value. Show all your working.	
		[2]
(e)	Write your answers to part (c) as a ratio in its simplest form.	
	volume of small box: volume of large box =::	[1]

8	(0)	Charry	·· > 2	on the number	r lina
ð	(a)	Snow	x > -2	on the number	r iine.

(e) Simplify fully.

	-5	– 4	-3	-2	-1	Ö	i	2 x	[1]
Solve. (i) $\frac{x}{3} = 5$									
(ii) $11x - 9 = 13$							x =	·	. [1]
Expand and simpli		(2x+7)	(x-3)	3)			x =	·	. [2]
Factorise complete	ely.	2 <i>xy</i> — 6	y^2						. [2]
	(ii) $\frac{x}{3} = 5$ (iii) $11x - 9 = 13$ Expand and simplifying the simplified in	Solve. (i) $\frac{x}{3} = 5$ (ii) $11x - 9 = 13$ Expand and simplify.	Solve. (i) $\frac{x}{3} = 5$ (ii) $11x - 9 = 13$ Expand and simplify. $(2x + 7)$	Solve. (i) $\frac{x}{3} = 5$ (ii) $11x - 9 = 13$ Expand and simplify. $(2x+7)(x-3)$	Solve. (i) $\frac{x}{3} = 5$ (ii) $11x - 9 = 13$ Expand and simplify. $(2x + 7)(x - 3)$	Solve. (i) $\frac{x}{3} = 5$ (ii) $11x - 9 = 13$ Expand and simplify. $(2x+7)(x-3)$	Solve. (i) $\frac{x}{3} = 5$ (ii) $11x - 9 = 13$ Expand and simplify. $(2x + 7)(x - 3)$	Solve. (i) $\frac{x}{3} = 5$ $x = (ii)$ $11x - 9 = 13$ Expand and simplify. $(2x + 7)(x - 3)$	(ii) $\frac{x}{3} = 5$ $x = \dots$ (ii) $11x - 9 = 13$ $x = \dots$ Expand and simplify. $(2x + 7)(x - 3)$

.....[2]

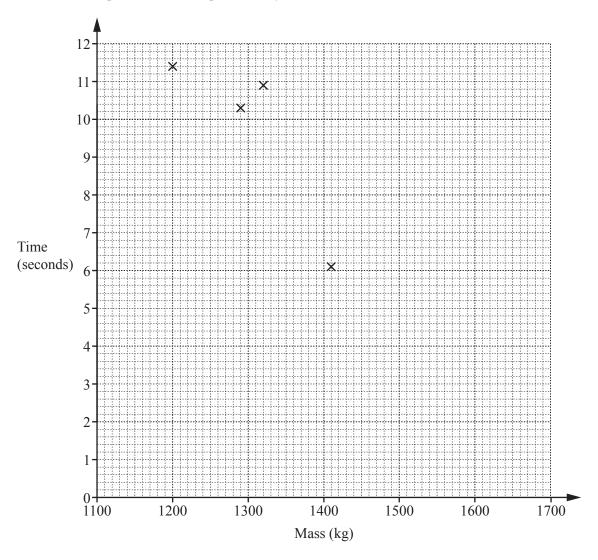
 $4x^5 \times 7x^3$

9 The mass of each of eight cars, in kg, and the time taken, in seconds, each takes to reach a speed of 100 km/h is recorded.

Mass (kg)	1200	1290	1320	1410	1430	1490	1580	1650
Time (seconds)	11.4	10.3	10.9	6.1	7.0	4.4	4.2	3.9

(a) Complete the scatter diagram.

The first four points have been plotted for you.



(b) Write down the type of correlation shown in the scatter diagram.

.....[1]

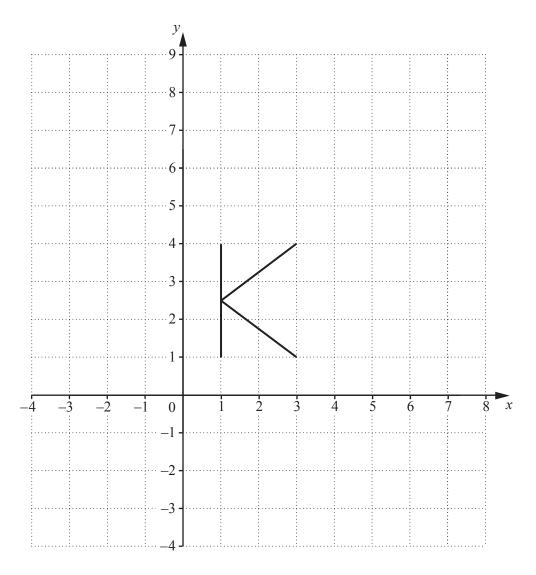
[2]

	(c)	(i)	Find the mean mass.	
		(ii)		kg [1]
				seconds [1]
		(iii)	On the scatter diagram, draw a line of best fit.	[2]
	(d)		e your line of best fit to find an estimate of the time taken to reach 100 km/h 1550 kg.	for a car that has a mass
				seconds [1]
10			udents are asked if they travel to school by tram (T) or bicycle (B) or both. I by tram, 14 travel by bicycle and 6 travel by both tram and bicycle.	
	(a)	Sho	ow this information on the Venn diagram.	
			U	
				[2]
	(b)	The	e total number of students asked is 30.	
		Wo	ork out the number of students who do not travel to school by tram or bicyc	le or both.
				[1]
	(c)	One	te of the 30 students is chosen at random.	[1]
	(6)		nd the probability that this student travels to school by bicycle and not by tra	am.
				[1]

[1]

(d) On the Venn diagram, shade the region $(T \cup B)'$.

11 The shape, K, is shown on the diagram.



On the diagram, draw the image of \boldsymbol{K} after

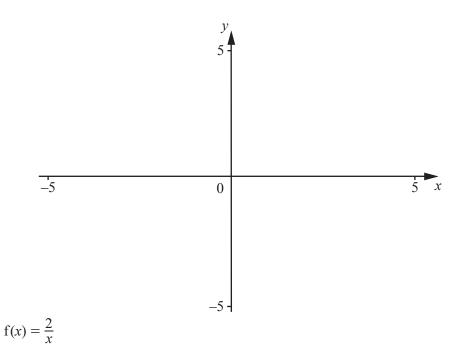
(a) a rotation of 180° about the origin, [2]

(b) a translation by the vector $\begin{pmatrix} 1 \\ -3 \end{pmatrix}$, [2]

(c) an enlargement, scale factor 2, with centre (0, 0). [2]

Here is a sequence of	patterns.				
Pattern 1 Pattern 2		Pattern 3	• • • •	Pattern 4	
(a) In the space above	ve, draw Pattern 4	1.			
(b) Complete the tab	le.				
Pattern number	1	2	3	4	5
Number of dots	2				
(d) Find an expression	on for the <i>n</i> th terr	m of the sequence	of numbers	of dots.	
(e) Zoe thinks that 1	24 is a tarm in th	is saguanca			
(e) Zoe thinks that 1 Is she correct? Show how you d		із зециенсе.			
	use				

Question 13 is printed on the next page.



- (a) On the diagram, sketch the graph of y = f(x) for values of x between -5 and 5. [2]
- **(b)** Write down the equation of the vertical asymptote.
-[1]
- (c) On the same diagram, sketch the graph of $y = \frac{x}{2}$ for $-5 \le x \le 5$. [2]
- (d) Find the values of x when $\frac{2}{x} = \frac{x}{2}$.

$$x =$$
 or $x =$ [2]

Permission to reproduce items where third-party owned material protected by copyright is included has been sought and cleared where possible. Every reasonable effort has been made by the publisher (UCLES) to trace copyright holders, but if any items requiring clearance have unwittingly been included, the publisher will be pleased to make amends at the earliest possible opportunity.

To avoid the issue of disclosure of answer-related information to candidates, all copyright acknowledgements are reproduced online in the Cambridge Assessment International Education Copyright Acknowledgements Booklet. This is produced for each series of examinations and is freely available to download at www.cambridgeinternational.org after the live examination series.

Cambridge Assessment International Education is part of the Cambridge Assessment Group. Cambridge Assessment is the brand name of the University of Cambridge Local Examinations Syndicate (UCLES), which itself is a department of the University of Cambridge.