

# **Cambridge IGCSE**<sup>™</sup>

CANDIDATE NAME					
CENTRE NUMBER			CANDIDATE NUMBER		

# 4792580888

### **CAMBRIDGE INTERNATIONAL MATHEMATICS**

0607/31

Paper 3 (Core) October/November 2020

1 hour 45 minutes

You must answer on the question paper.

You will need: Geometrical instruments

#### **INSTRUCTIONS**

- Answer all questions.
- Use a black or dark blue pen. You may use an HB pencil for any diagrams or graphs.
- Write your name, centre number and candidate number in the boxes at the top of the page.
- Write your answer to each question in the space provided.
- Do **not** use an erasable pen or correction fluid.
- Do not write on any bar codes.
- You should use a graphic display calculator where appropriate.
- You may use tracing paper.
- You must show all necessary working clearly and you will be given marks for correct methods, including sketches, even if your answer is incorrect.
- Give non-exact numerical answers correct to 3 significant figures, or 1 decimal place for angles in degrees, unless a different level of accuracy is specified in the question.
- For  $\pi$ , use your calculator value.

#### **INFORMATION**

- The total mark for this paper is 96.
- The number of marks for each question or part question is shown in brackets [ ].

This document has 20 pages. Blank pages are indicated.

#### Formula List

Area, A, of triangle, base b, height h.

 $A = \frac{1}{2}bh$ 

Area, A, of circle, radius r.

 $A = \pi r^2$ 

Circumference, C, of circle, radius r.

 $C = 2\pi r$ 

Curved surface area, A, of cylinder of radius r, height h.

 $A = 2\pi rh$ 

Curved surface area, A, of cone of radius r, sloping edge l.

 $A = \pi r l$ 

Curved surface area, A, of sphere of radius r.

 $A = 4\pi r^2$ 

Volume, V, of prism, cross-sectional area A, length l.

V = Al

Volume, V, of pyramid, base area A, height h.

 $V = \frac{1}{3}Ah$ 

Volume, V, of cylinder of radius r, height h.

 $V = \pi r^2 h$ 

Volume, V, of cone of radius r, height h.

 $V = \frac{1}{3}\pi r^2 h$ 

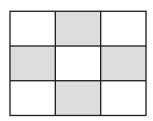
Volume, V, of sphere of radius r.

 $V = \frac{4}{3}\pi r^3$ 

# Answer all the questions.

1	(a)
1	(a)

**(b)** 



Write down the fraction of the shape that is shaded.

				•	 	 [1]

Shade 30% of this shape.

[1]

- (c) Write as a decimal.
  - (i) 60%

Γ1 <sup>-</sup>
 1 *

(ii)  $\frac{3}{4}$ 

F47

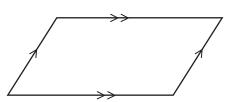
- (d) Work out.
  - (i)  $6^3$

(ii)  $5.9 + 3.3 \div 2.3$ 

Give your answer correct to 2 decimal places.

.....[2]

2 (a)



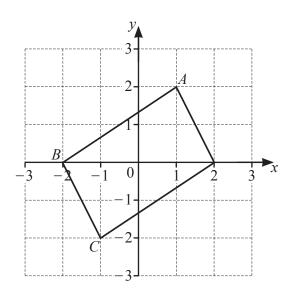
(i) Write down the mathematical name of this shape.

(ii)	Write down the number of lines of symmetry of the shape.	[1]
(iii)	Write down the order of rotational symmetry of the shape.	[1]
		[1]

[1]

(iv) On the shape, draw one line to divide it into two congruent triangles.

**(b)** 



(	(i)	Write	down	the	coordinates	of
- 1	\ <b>!</b> /	**1110	ao w II	uic	coordinates	$\mathbf{v}$

(a	١ ١	nn	int	· A
1 44	,	$\nu \nu$	1111	

	) F	1 7
 ,	<i>)</i> [	I

**(b)** point B,

	( ,	`	г	11	1
ı	1	١.	- 1	- 1	ı
١	\	<i>I</i>	- 1	1	ı

**(c)** point *C*.

1		`	Г17
	 	 )	1

(ii) The shape is drawn on a 1 cm<sup>2</sup> grid.

Find the area of the shape.

(a)	Sonny's old car is for sale at \$5500. Paula pays him $\frac{2}{3}$ of this price.	
	Work out how much Paula pays. Give your answer correct to the nearest dollar.	
(b)	Sonny buys a new car in a sale. The original price of the car is \$18000. In the sale, this price is reduced by 12%.	\$[2]
	Work out the sale price of the car.	
		\$[2]
(c)	Sonny does some research about his new car.	Ψ
	(i) The car has a mass of 1.4 tonnes.	
	Work out the total mass of 8 of these cars.	
		t [1]
	(ii) It took $4\frac{1}{2}$ years to develop the design of the ca	nr.
	Change $4\frac{1}{2}$ years into months.	
		months [1]
	(iii) The car can travel 2km in 1 minute 24 seconds	s.
	Change 1 minute 24 seconds into seconds.	
		gaanda [1]
		seconds [1]

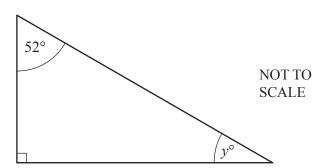
Pa	ttern 1	Pattern 2		Pattern	3		Pattern 4
•	• •	• • • •	•	• • •	• • •		
(i)	In the s	pace above, draw Patte	ern 4.	•			
(ii)	Comple	ete the table.					
		Pattern number	1	2	3	4	
		Number of dots	4				
(iii)	Write d	lown the rule for contin	uing the so	equence o			
(iii)		lown the rule for contin		equence o			
				equence o			
(iv)	Find th		ttern 9.	equence o			
(iv) b) Th	Find the	e number of dots in Pat	Stern 9. $n^2 - 2n.$	equence o			

3 7 11 15 19

Find the *n*th term of this sequence.

.....[2]

5 (a) (i)



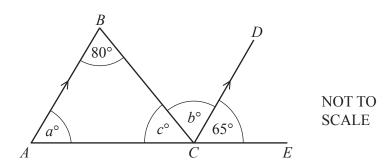
Work out the value of y.

		_	
4	. —	Г1	1
١	/ —	 1	1

(ii) For any right-angled triangle, explain why none of the angles can be obtuse.

[1]

**(b)** 



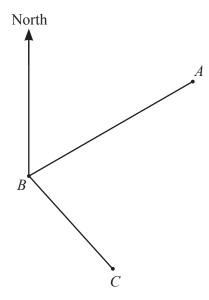
In the diagram, ACE is a straight line.

Find the value of a, the value of b and the value of c.

<i>a</i> =	
<i>b</i> =	
c =	 [3]

(c)	Work out the size of one exterior angle of a regular hexagon.	
		[2]
		ckey team during
	Total number of points $= 3 \times \text{number of games won}$	
	1 × number of games drawn	
(a)	One team had won 17 games and drawn 7 games.  Work out the total number of points scored by this team.	
(b)	Another team scored a total of 44 points. This team had drawn 5 games.	[2]
	Work out how many games this team had won.	
(c)	A different team scored a total of 36 points.	[2]
	Work out how many games this team had won.	
		[2]
	Th on (a)	This word formula can be used to work out the total number of points scored by a ho one season.  Total number of points = 3 × number of games won plus  1 × number of games drawn  (a) One team had won 17 games and drawn 7 games.  Work out the total number of points scored by this team.  (b) Another team scored a total of 44 points.  This team had drawn 5 games.  Work out how many games this team had won.

7 **(a)** The diagram shows the path of a boat that sails from *A* to *B* to *C*. The scale of the diagram is 1 cm represents 20 km.



Scale: 1 cm to 20 km

	(i)	Find the	actual	distance	from 1	to R
- (	H	rilla ule	actual	distance	$\Pi \cup \Pi \cap A$	$\mathfrak{w}_D$ .

	km	[2]
--	----	-----

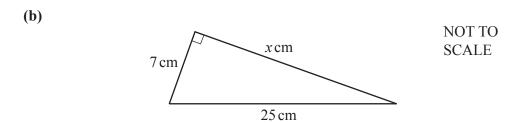
(ii) The boat travels from A to B in 4 hours.

Work out the speed of the boat in kilometres per hour.

..... km/h [2]

(iii) Measure the bearing of C from B.

.....[1]

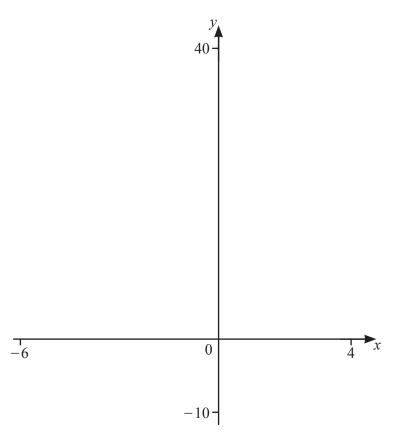


Find the value of x.

r =	[3]
$\lambda$ —	 12

8	(a)	Solve.		
		(i) $x+3=8$		
		(ii) $3(2x-5) = 12$	<i>x</i> =	[1]
	(b)	Multiply out and simplify. $(x+7)(x-4)$	<i>x</i> =	[3]
	(c)	Simplify. $\frac{20x}{y} \times \frac{y}{4}$		[2]
				[2]

9



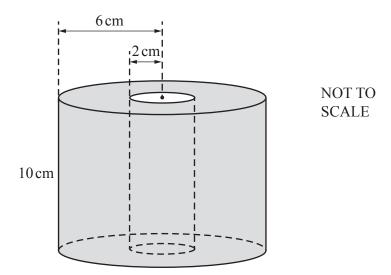
- (a) (i) On the diagram, sketch the graph of  $y = x^2 + 4x + 3$  for  $-6 \le x \le 4$ . [2]
  - (ii) Write down the coordinates of the local minimum.

- **(b)** On the diagram, sketch the graph of  $y = -x^2 2x + 15$  for  $-6 \le x \le 4$ . [2]
- (c) Find the x-coordinate of each point of intersection of

$$y = x^2 + 4x + 3$$
 and  $y = -x^2 - 2x + 15$ .

$$x =$$
 and  $x =$  [2]

10 (a)



A toilet roll is a cylinder with radius 6 cm and height 10 cm. It has a hollow cylindrical centre of radius 2 cm.

Work out the volume of paper in the toilet roll.

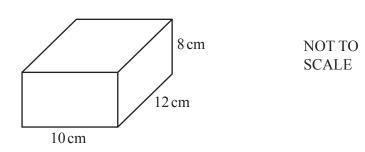
cm <sup>3</sup> [
-------------------

(b) There are 325 million people in the USA.
On average, each person uses 23.6 toilet rolls during one year.

Calculate the total number of toilet rolls used in the USA in one year. Give your answer in standard form.

 	2

(c)



Toilet paper can also be bought in a box. The box is a cuboid.

(i) Work out the volume of the box.

cm <sup>3</sup> [2
--------------------

(ii) The box is completely filled with individual sheets of toilet paper, one sheet on top of another. One sheet of toilet paper measures  $12 \, \text{cm}$  by  $10 \, \text{cm}$  and is  $1.6 \times 10^{-2} \, \text{cm}$  thick. The box is  $8 \, \text{cm}$  deep.

Work out the largest number of sheets of toilet paper that can be placed in the box.

.....[2]

11 The time taken, *t* seconds, for the first points to be scored in each of 100 basketball games is shown in the table.

Time ( <i>t</i> seconds)	Frequency
0 < <i>t</i> ≤ 20	1
20 < <i>t</i> ≤ 40	4
$40 < t \le 60$	22
$60 < t \le 80$	26
$80 < t \le 100$	31
$100 < t \le 120$	16

(a)	Write down the time int	erval that is the mod	le.		
				< t ≤	[1]
(b)	One of these games is c	nosen at random.			
	Work out the probability	that the first points	in this game were so	cored in the first 60 second	ls.
					[2]
(c)	Work out an estimate of	the mean time.			

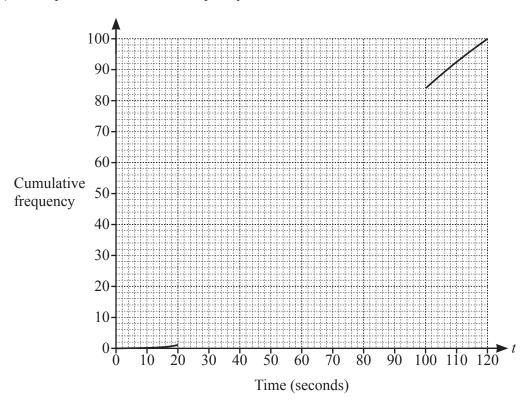
 S	[2]

(d) (i) Complete the cumulative frequency table.

Time (t seconds)	Cumulative frequency
<i>t</i> ≤ 20	1
<i>t</i> ≤ 40	
<i>t</i> ≤ 60	
<i>t</i> ≤ 80	
<i>t</i> ≤ 100	84
<i>t</i> ≤ 120	100

[2]

(ii) Complete the cumulative frequency curve.



[3]

(iii) Use your curve to find the median time.

.....s [1]

12

	{0, 1, 1 } {2, 3, 4	2, 3, 4, 5, 6, 7, 8, 9, 10} 4, 5}		
(a)	Write	e down.		
	(i) n	n(A)		
				[1]
	(ii) A	A'	{}	[1]
(b)	Use a	mathematical symbol to complete each of the following	g.	
	(i)	2 <i>A</i>		[1]
	(ii)	{3, 4} <i>A</i>		[1]
(c)	$B = \{$	[7, 8, 9, 10]		
	(i) L	List the elements of $A \cup B$ .		[1]
	(ii) F	Find $A \cap B$ .		[1]
(d)	$A = \{ 2$	{0, 1, 2, 3, 4, 5, 6, 7, 8, 9, 10} 2, 3, 4, 5} 7, 8, 9, 10}		
	Draw	a Venn diagram to show this information.		
		11		

# **BLANK PAGE**

#### **BLANK PAGE**

Permission to reproduce items where third-party owned material protected by copyright is included has been sought and cleared where possible. Every reasonable effort has been made by the publisher (UCLES) to trace copyright holders, but if any items requiring clearance have unwittingly been included, the publisher will be pleased to make amends at the earliest possible opportunity.

To avoid the issue of disclosure of answer-related information to candidates, all copyright acknowledgements are reproduced online in the Cambridge Assessment International Education Copyright Acknowledgements Booklet. This is produced for each series of examinations and is freely available to download at www.cambridgeinternational.org after the live examination series.

Cambridge Assessment International Education is part of the Cambridge Assessment Group. Cambridge Assessment is the brand name of the University of Cambridge Local Examinations Syndicate (UCLES), which itself is a department of the University of Cambridge.