

Cambridge IGCSE[™](9–1)

CANDIDATE NAME					
CENTRE NUMBER			CANDIDATE NUMBER		

709756023

PHYSICS 0972/32

Paper 3 Theory (Core)

May/June 2022

1 hour 15 minutes

You must answer on the question paper.

No additional materials are needed.

INSTRUCTIONS

- Answer all questions.
- Use a black or dark blue pen. You may use an HB pencil for any diagrams or graphs.
- Write your name, centre number and candidate number in the boxes at the top of the page.
- Write your answer to each question in the space provided.
- Do not use an erasable pen or correction fluid.
- Do not write on any bar codes.
- You may use a calculator.
- You should show all your working and use appropriate units.
- Take the weight of 1.0 kg to be 10 N (acceleration of free fall = $10 \,\mathrm{m/s^2}$).

INFORMATION

- The total mark for this paper is 80.
- The number of marks for each question or part question is shown in brackets [].

This document has 16 pages.

- 1 A student investigates the motion of a trolley as it travels down a slope.
 - (a) The student makes **two** measurements to determine the average speed of the trolley as it travels down the slope.

State the **two** measurements.

For each measurement, suggest the instrument used for making the measurement.

- 1. measurement instrument used
- (b) Fig. 1.1 shows the speed-time graph for a different trolley as it travels down a slope.

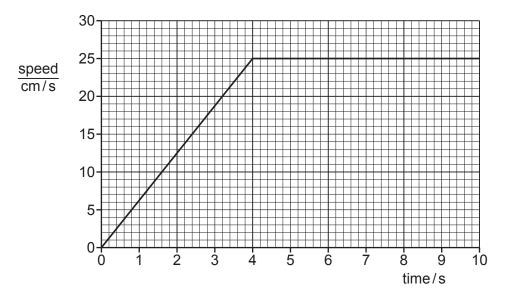


Fig. 1.1

(i) Determine the speed of the trolley at time = 2.0 s.

(ii) Determine the distance moved by the trolley from time = 0 to time = 4.0 s.

distance = cm [3]

(iii) Using the information in Fig. 1.1, describe the motion of the trolley from time = 0 to time = 10 s.

rol

[Total: 9]

2 Fig. 2.1 shows a closed textbook.

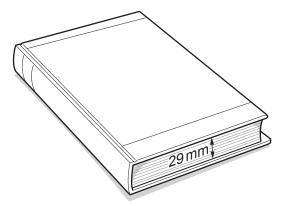


Fig. 2.1

(a)	There are 270 sheets of paper in the textbook. The total thickness of the sheets is 29 mm
	Calculate the average thickness of one sheet of paper.

average thickness of one sheet =	mm	[3]	1
avorage unounloss of one officer		1~	

(b) The mass of the textbook is 1300 g.

Calculate the weight of the textbook.

[Total: 6]

3 (a) Fig. 3.1 shows an aeroplane flying. There are horizontal forces acting on the aeroplane, as shown in Fig. 3.1.

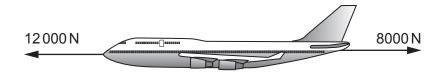


Fig. 3.1 (not to scale)

(i) Calculate the resultant horizontal force on the aeroplane.

	resultant force =	N
	direction of resultant force	[3]
(ii)	State the name of the effect producing the 8000 N force on the aeroplane.	
		. [1]
(iii)	At a later time in the flight, the resultant horizontal force on the aeroplane is zero.	
	Describe the horizontal motion of the aeroplane.	
		. [1]

(b) Fig. 3.2 shows the handle used to open and close a cupboard door on the aeroplane.

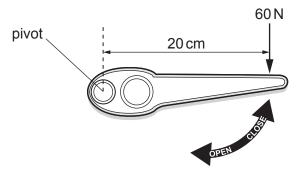


Fig. 3.2 (not to scale)

A force of 60 N acts at a distance of 20 cm from the pivot of the handle.

Calculate the moment of the 60 N force about the pivot.

moment =Ncm [3]

[Total: 8]

4 Fig. 4.1 shows parts of a coal-fired power station.

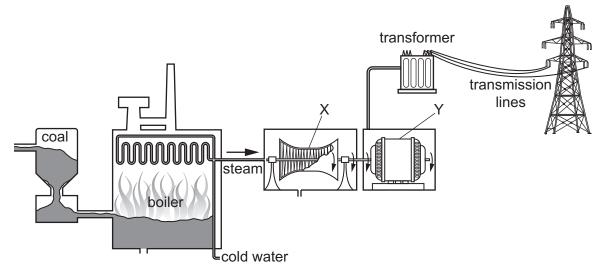


		Fig. 4.1			
a)	(i)	State the names of the parts of the power station labelled X and Y.			
		X			
		Υ			
		[2]			
	(ii)	Describe two useful energy transfers in this power station.			
		1			
		2			
		[2]			
b)	The power station contains a transformer. The primary voltage $V_{\rm p}$ for the transformer is 25 000 V. The number of turns on the primary coil $N_{\rm p}$ is 600. The number of turns on the secondary coil $N_{\rm s}$ is 4800.				
	Cal	culate the secondary voltage $V_{_{ m S}}$ for the transformer.			
		V _s = V [3]			
c)	Give	e two reasons for transmitting electrical energy at very high voltages.			
	1				
	2				
		[2]			

5 Fig. 5.1 shows a cross-section of a flask. The flask is used to keep a liquid hot. The flask has two glass walls with a vacuum between them. The surfaces of the glass walls are shiny.

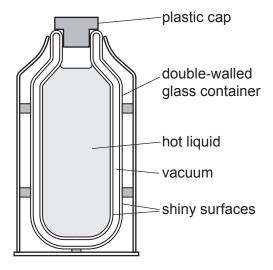


Fig. 5.1

(a)	(i)		
	(ii)	Explain how the vacuum reduces the transfer of thermal energy from the hot liquid.	
(b)	Son	ne of the hot liquid is poured out of the flask into a shallow dish.	
	Exp	lain how evaporation causes the liquid to cool.	
			[2]

(c) A student uses a microscope to view a small particle in the liquid. Fig. 5.2 shows the path of the particle.

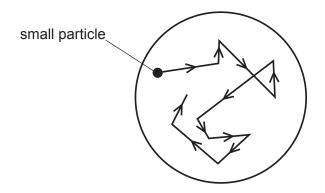


Fig. 5.2

(i)	State the name given to the motion of the small particle.	
		[1]
(ii)	Explain why the small particle moves as shown in Fig. 5.2.	
		[2]
	[Total:	10]

6 (a) Fig. 6.1 shows the main regions of the electromagnetic spectrum. Two of the regions are unlabelled.

radio		visible light	ultraviolet	X-ravs	γ (gamma)-
waves	 	Visible light	rays	Xiays	rays

Fig. 6.1

- (i) Complete the labelling in Fig. 6.1. Write the name of the radiation in each unlabelled region. [2]
- (ii) State the name of **one** region of the electromagnetic spectrum that has wavelengths shorter than those of ultraviolet rays.

______[1]

(b) Fig. 6.2 represents a wave on a rope at one instant.

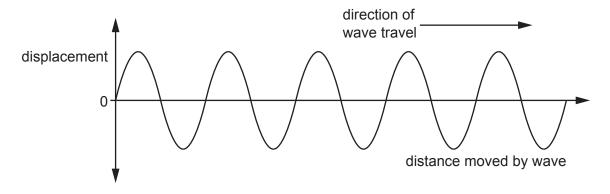


Fig. 6.2

On Fig. 6.2, draw a line representing **one** wavelength. Label the line L.

(c) A student incorrectly writes some sentences about electromagnetic waves. His teacher circles a mistake in each sentence.

In Table 6.1, write a suitable correction for each mistake. The first one has been done for you.

Table 6.1

student's sentences	correction
The speed of light is slower than the speed of radio waves in a vacuum.	the same as
Ultraviolet rays are used in signals for satellite television and mobile phones.	
Radio waves are used to scan patients for broken bones.	

[2]

[1]

ngitudinal waves and transverse waves.	Describe the difference between the vibrations of longitude	(d)
[2]		
[Total: 8]		

7 (a) A student investigates refraction through a parallel-sided glass block. Fig. 7.1 shows a ray of red light travelling from the air through the glass block.

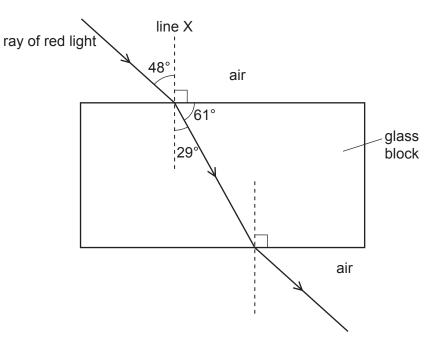


Fig. 7.1

(i) Using the information in Fig. 7.1, state the angle of refraction for the ray of red light travelling from air into the glass block.

angle of refraction = ° [1]

(ii) Using the information in Fig. 7.1, state the term used for line X.

______[1]

(b) Fig. 7.2 shows an object OX to the left of a thin converging lens. The principal focus on each side of the lens is labelled F.

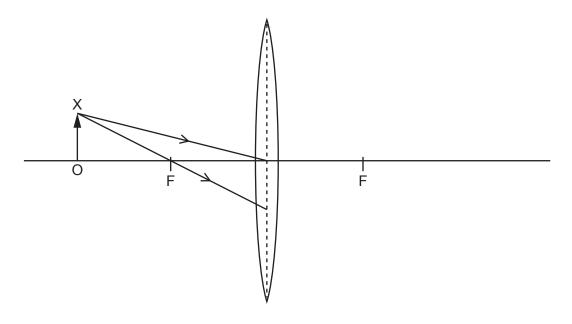


Fig. 7.2

(i) Two rays from the top of the object are incident on the lens, as shown in Fig. 7.2.

On Fig. 7.2, continue the paths of these two rays to show the position of the image of OX formed by the lens. [2]

(ii) Draw the image of OX formed by the lens.

[1]

[Total: 5]

8 (a) A student has a box containing objects made of different materials. The objects are:

		aluminium foil	a silver	ring	an iron bar	
		a plastic s	strip	a glass ler	ns	
	(i)	State which objects are made	of electrica	lly insulating	materials.	
					[1
	(ii)	State which object is made of	a magnetic	material.		
					[1
(b)	Fig.	8.1 shows two magnets, X an	d Y. The ma	ignets are at	tracting each other.	

Fig. 8.1

attraction

On magnet X, the N pole is labelled N.

magnet X

Ν

On Fig. 8.1, complete the labelling for the magnetic poles of each magnet. [1]

magnet Y

(c) The student attaches a thin cotton thread to each of two light metal spheres, P and Q. She suspends the spheres as shown in Fig. 8.2.

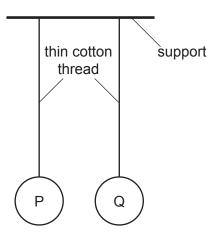


Fig. 8.2

(i) The student puts a positive charge on sphere P only.

Complete the diagram in Fig. 8.3 to show the positions of the spheres.



Fig. 8.3

[1]

(ii) The student puts a positive charge on sphere P and on sphere Q.

Complete the diagram in Fig. 8.4 to show the positions of the spheres.



Fig. 8.4

[2]

[Total: 6]

9 A student has a battery-operated torch. Fig. 9.1 shows the electrical components in the torch circuit.

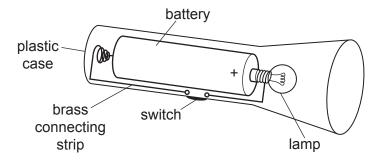


Fig. 9.1

((a)	Using standard s	symbols,	draw a	circuit	diagram	for the	circuit	in the	torch.
	-,		. . ,							

[4]

- **(b)** When the torch is switched on, the potential difference (p.d.) across the lamp is 1.4V and the current in the lamp is 0.26A.
 - (i) State the current in the brass connecting strip.

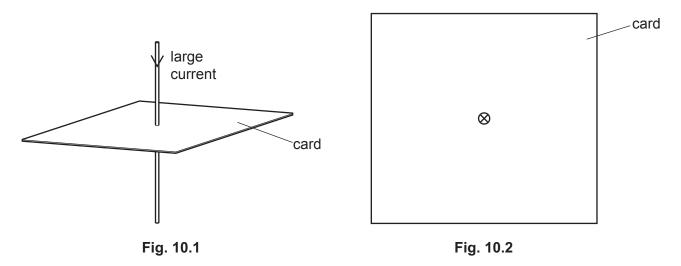
(ii) Calculate the resistance of the lamp.

resistance = Ω [3]

[Total: 8]

10 (a) Fig. 10.1 shows a wire passing through a card. There is a large electric current in the wire in the direction shown.

Fig. 10.2 shows the same arrangement when viewed from above the card.



There is a pattern of magnetic field lines around the wire due to the current in the wire.

On Fig. 10.2, draw the pattern and direction of the magnetic field as if viewed from above the card. [3]

(b) Fig. 10.3 shows a wire XY carrying a large electric current between the poles of a permanent magnet. There is an upward force on the wire XY.

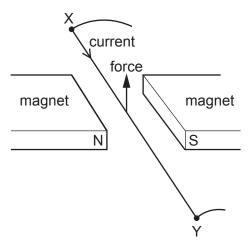


Fig. 10.3

(i)	State two different ways of increasing the force due to the current in the wire XY.	
		[2]
(ii)	State two different ways of making the force on the wire XY act downwards.	
		[2]

11 (a) An isotope of americium has 95 protons and 146 neutrons in its nucleus.

Write the nuclide notation for the nucleus of this isotope. The chemical symbol for americium is Am.

[2]

(b) Fig. 11.1 shows how the count rate of a sample of americium changes with time.

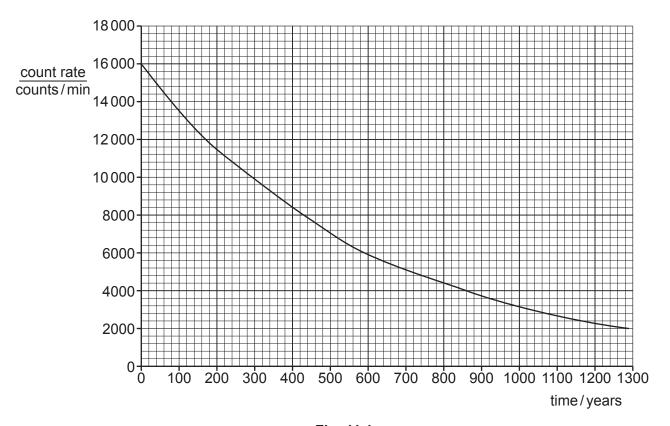


Fig. 11.1

Determine the half-life of the americium in the sample. Use information from Fig. 11.1.

half-life = years [2]

[Total: 4]

Permission to reproduce items where third-party owned material protected by copyright is included has been sought and cleared where possible. Every reasonable effort has been made by the publisher (UCLES) to trace copyright holders, but if any items requiring clearance have unwittingly been included, the publisher will be pleased to make amends at the earliest possible opportunity.

To avoid the issue of disclosure of answer-related information to candidates, all copyright acknowledgements are reproduced online in the Cambridge Assessment International Education Copyright Acknowledgements Booklet. This is produced for each series of examinations and is freely available to download at www.cambridgeinternational.org after the live examination series.

Cambridge Assessment International Education is part of Cambridge Assessment. Cambridge Assessment is the brand name of the University of Cambridge Local Examinations Syndicate (UCLES), which is a department of the University of Cambridge.