



UNIVERSITY OF CAMBRIDGE INTERNATIONAL EXAMINATIONS International General Certificate of Secondary Education

Origina Con

| CANDIDATE NAME | | | |
|-------------------|-------------|---------------------|---------|
| CENTRE NUMBER | | CANDIDATE NUMBER | |
| CO-ORDINATE | ED SCIENCES | | 0654/63 |

Paper 6 Alternative to Practical

May/June 2011

1 hour

Candidates answer on the Question paper

No Additional Materials are required.

READ THESE INSTRUCTIONS FIRST

Write your Centre number, candidate number and name on all the work you hand in.

Write in dark blue or black pen.

You may use a soft pencil for any diagrams, graphs, tables or rough working.

Do not use staples, paper clips, highlighters, glue or correction fluid.

DO NOT WRITE IN ANY BARCODES.

Answer all questions.

At the end of the examination, fasten all your work securely together.

The number of marks is given in brackets [] at the end of each question or part question.

| For Examiner's Use | | |
|--------------------|--|--|
| 1 | | |
| 2 | | |
| 3 | | |
| 4 | | |
| 5 | | |
| 6 | | |
| Total | | |

www.PapaCambridge.com (a) (i) A student performed an experiment to investigate the energy content of brea

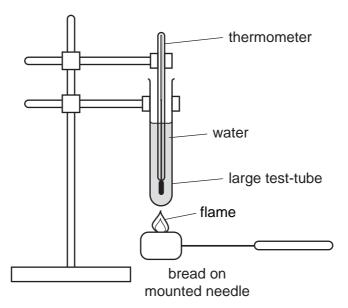


Fig. 1.1

- He placed 20cm³ of water into a large test-tube and clamped it with a stand as shown in Fig. 1.1.
- He clamped a thermometer into the water.

1

- He measured the starting temperature of the water, t_s.
- He measured the mass of the bread, \mathbf{m}_{b} , and recorded it in Table 1.1.
- Using a mounted needle, he picked up the bread and ignited it using a Bunsen burner.
- He quickly placed the burning bread under the large test-tube and heated the water.
- He measured the maximum temperature, t_{m} , that the water reached.

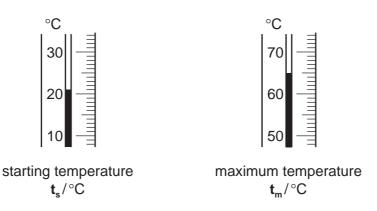


Fig. 1.2

(i) Using Fig. 1.2, record $\mathbf{t_s}$, the starting temperature, and $\mathbf{t_m}$, the maximum temperature in Table 1.1.

Table 1.1

| starting temperature t _s /°C | maximum temperature t _m /°C | temperature rise T = (t _m -t _s)/°C | mass of bread m _b /g | mass of water m _w /g |
|---|--|---|------------------------------------|---------------------------------|
| | | | 12.6 | 20 |

(ii) Calculate T, the temperature rise of the water, using $T = t_m - t_s$.

Record it in Table 1.1.

[1]

www.PapaCambridge.com

(iii) The energy content of the bread can be determined by using the formula

$$E = \frac{\mathbf{m}_{w} \times \mathbf{T} \times 4.2}{\mathbf{m}_{h} \times 1000} \quad kJ/g$$

Calculate the energy content of the bread.

Show your working.

energy content of bread = kJ/g [2]

| | | Way. | |
|-----|------|---|---------|
| | | 4 | 1 |
| (b) | (i) | The true energy content of bread is much higher than the value that you calculated. By reference to the experiment, suggest reasons for the difference. | ambi |
| | | | \ |
| | | | |
| | | | [2] |
| | (ii) | Suggest one way in which the accuracy of the experiment could be improved. | |
| | | | |
| | | | [1] |
| (c) | | ggest how the results will change if the experiment is repeated with bread covered an equal mass of butter. Explain your answer. | ∍d |
| | | | |
| | | | |
| | | | |
| | | | 121 |

i ana Cambridge Com

Please turn over for Question 2.

www.papaCambridge.com (a) A student is investigating three liquid fuels, A, B and C to find which one given 2 largest temperature rise.

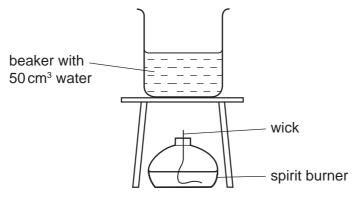
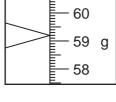


Fig. 2.1

- She fills a spirit burner with fuel A. Its mass is measured and recorded in Table 2.1.
- She places 50 cm³ of water in the beaker on the tripod above the spirit burner, as in Fig. 2.1. She measures the temperature of the water and records it in Table 2.2.
- She lights the wick and allows it to burn for 5 minutes, then extinguishes the flame.
- She measures the temperature of the water after heating and records it in Table 2.2.
- She measures the mass of the spirit burner again and records this in Table 2.1.
- Then she repeats all the steps using fuel **B** and then fuel **C**.

Table 2.1

| | fuel A | fuel B | fuel C |
|--|--------|--------|--------|
| mass of burner and fuel before burning/g | 57.0 | | |
| mass of burner and fuel after burning/g | 55.5 | 57.9 | 58.2 |
| mass of fuel used/g | 1.5 | | |



fuel B

61 60 g 59

fuel C

Fig. 2.2

Fig. 2.3

(i) Use Fig. 2.2 to find, and record in Table 2.1, the mass of the spirit burner and fuel **B**. [1]

- (ii) Use Fig. 2.3 to find, and record in Table 2.1, the mass of the spirit burn fuel C.
- (iii) Calculate the mass of fuel used in each experiment and record it in Table 2.1.

Table 2.2

| | fuel A | fuel B | fuel C |
|--|--------|--------|--------|
| temperature of water before heating/°C | 15.5 | 15.5 | 15.5 |
| temperature of water after heating/°C | 56.8 | | |
| temperature rise/°C | 41.3 | | |

(iv) The thermometers in Fig. 2.4 show the temperatures of the 50 cm³ of water after being heated for 5 minutes. Read the thermometers for each fuel and record the temperatures in Table 2.2. [2]

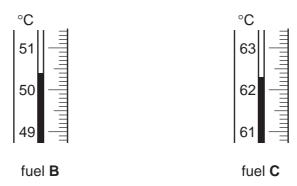


Fig. 2.4

(v) Use the data in Table 2.2 to calculate the temperature rise caused by fuels B and C.

Record these values in Table 2.2. [1]

(b) Not all the heat produced by the fuel is used to heat the water.

Suggest one improvement to the experiment so that more heat is used in heating the water.

[1]

(c) The temperature rise per gram, T, for fuel A is 27.5 °C/g.Calculate the temperature rise per gram for fuels B and C.Use the formula

$$T = \frac{\text{temperature rise}}{\text{mass of fuel}}$$

| T for fuel B = | °C/g | |
|----------------|------|-----|
| T for fuel C = | °C/g | [2] |

| Suggest a property that could make this liquid unsuitable to use as a fue | |
|--|-----------------|
| Suggest a property that could make this liquid unsuitable to use as a fue | d. |
| | |
| (d) The liquid with the highest value of T may not be suitable for use as a fu | el in the home. |

Annon Ballacan For iner's

nts.
For iner's

3 (a) A student is finding the mass of a metre rule using the principle of moments.

He sets up the apparatus as in Fig. 3.1.

A pin to act as a pivot is pushed through the 100 mm mark of a metre rule into a cork clamped to the stand.

The rule is kept horizontal by a newton meter at the 900 mm mark.

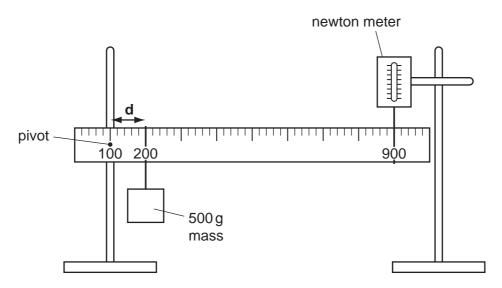


Fig. 3.1

A 500 g mass is hung at the 200 mm mark, 100 mm from the pivot, this is distance d.

The force on the newton meter required to keep the rule horizontal is measured and recorded in Table 3.1.

(i) Read the newton meters in Fig. 3.2, for, **d** = 200 mm and **d** = 300 mm and record the values in Table 3.1. [2]

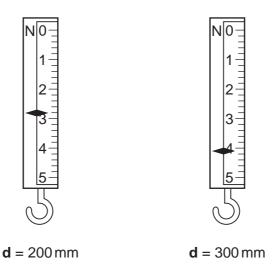



Fig. 3.2

Table 3.1

| d/mm | force/N |
|------|---------|
| 100 | 1.8 |
| 150 | 2.3 |
| 200 | |
| 250 | 3.5 |
| 300 | |
| 350 | 4.6 |
| 400 | 5.2 |

(ii) On the grid below, plot a graph of force (vertical axis) against distance.

Draw the best straight line, it will not pass through the point (0,0).




www.PapaCambridge.com

| | | Extend the line you have drawn until it cuts the vertical axis. Pead off the value of the force when the distance d = 0 |
|-----|-------|--|
| | | 11 |
| (| (iii) | Extend the line you have drawn until it cuts the vertical axis. |
| | | Read off the value of the force when the distance $\mathbf{d} = 0$. |
| | | force =N [1] |
| (b) | (i) | Convert the force from (a)(iii) into a mass in grams. Remember that the force of gravity on 100 g is 1 N. |
| | | |
| | | |
| | | mass = g [1] |
| | (ii) | The mass of the metre rule is twice the value found in (b)(i). |
| | | Calculate the mass of the rule. |
| | | |
| | | |
| | | |
| | | mass of rule = g [1] |
| (c) | | e accuracy could be improved by making sure the rule is exactly horizontal when ng the measurements. |
| | Sug | ggest how the student can make sure the rule is horizontal. |
| | | |
| | | |
| | | [1] |

| | 12 | Fig. 4.1 show each whole fruit section through fruit | |
|----------------------------------|--|--|--|
| A student was section through | studying fruits. The photographs in the fruit to show the internal structure | Fig. 4.1 show each whole fruit es. | For iner's |
| name of fruit | whole fruit | section through fruit | age.C. |
| melon | | Constanting of the second of t | The state of the s |
| fig | | | |
| kiwifruit | | 200 10 10 10 10 10 10 10 10 10 10 10 10 1 | |
| mango | | | |

Fig. 4.1

(a) Measure the maximum distance, **d**, as in Fig. 4.2 of each **whole fruit** photographs. Include all parts of the fruit including petioles (stalks) and enterdistance **d** in Table 4.1.



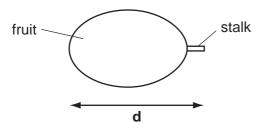


Fig. 4.2

Table 4.1

| fruit | actual size of fruit/mm | distance d/mm | fraction of actual size |
|-----------|-------------------------|------------------|-------------------------|
| melon | 120 | | |
| fig | 58 | | |
| kiwifruit | 77 | | |
| mango | 125 | | |

[2]

(b) The photographs show the fruits to be of similar sizes. However the actual sizes of the fruits varied considerably.

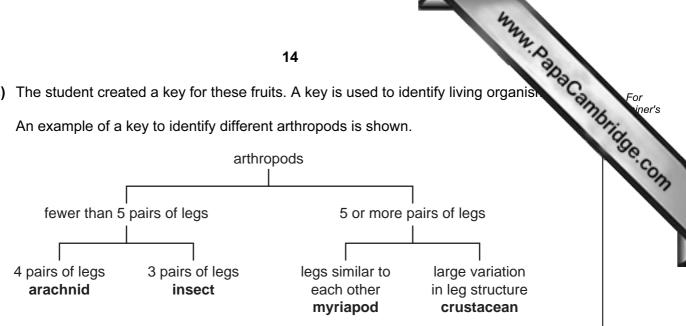
Use your measurements for **d** to find how much each photograph was scaled down.

Use the following equation for each fruit and enter the values in Table 4.1.

fraction of actual size =
$$\frac{\text{distance } \mathbf{d}}{\text{actual size of fruit}}$$

(c) The student created a key for these fruits. A key is used to identify living organish

An example of a key to identify different arthropods is shown.



Using information from Fig. 4.1 and Table 4.1 construct a key for the fruits. Use the given example of a key to help you. Check that the key would enable all of the fruits to be identified.

"The extension of a spring is directly proportional to the force extending it."

The apparatus is set up as shown in Fig. 5.1.

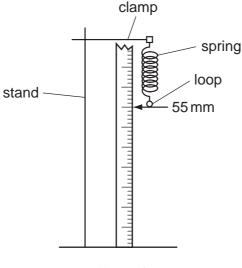


Fig. 5.1

He records in Table 5.1 the position of the pointer on the rule.

He now hangs a holder, weight 1 N, to the loop and reads the new position of the pointer. He calculates the extension. These measurements are placed in Table 5.1.

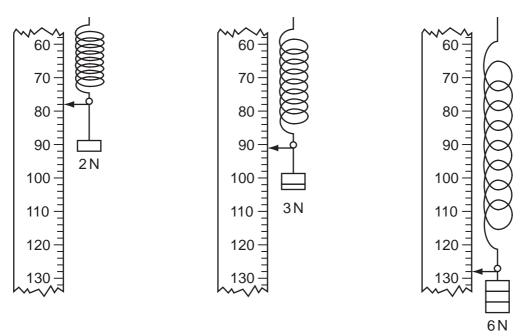


Fig. 5.2

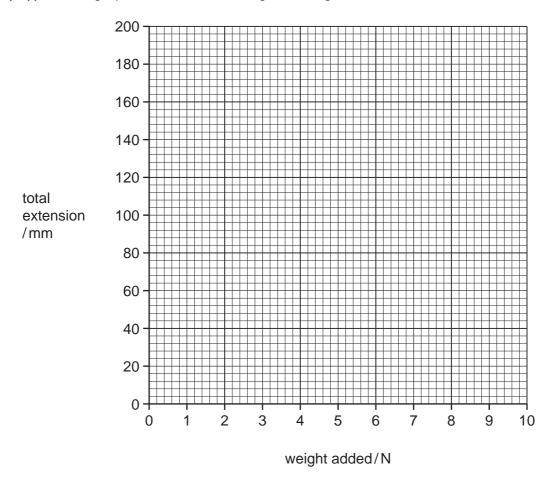
(i) Fig. 5.2 shows the springs with 2 N, 3 N and 6 N weights attached. Read off the position of the pointer each time, and record the values in Table 5.1. [3]

MANN. Papa Cannbridge Com

Table 5.1

| | 16 Table 5.1 | total extension/mm 0 12 |
|-----------|---------------------------|--------------------------|
| weights/N | position of pointer, d/mm | total extension/mm |
| 0 | 55 | 0 |
| 1 | 67 | 12 |
| 2 | | |
| 3 | | |
| 5 | 115 | 60 |
| 6 | | |
| 9 | 165 | 110 |
| 10 | 235 | 180 |

- (ii) Calculate the missing extensions for weights 2 N, 3 N and 6 N and complete Table 5.1. [1]
- (b) (i) Plot a graph of total extension against weight. Draw the best line.



[2]

Fig. 5.3

| | | 17 | |
|-----|------|---|------------|
| | (ii) | Does the graph confirm Hooke's Law? | For iner's |
| | | Explain your answer. | Se.com |
| | | | [3] |
| (c) | | e student removes all the weights from the spring and observes that the pointer do return to the 55 mm mark. Give a reason for this. | |
| | | | |
| | | | [1] |

(a) Solid **X** is a mixture of two compounds, each containing different ions. 6

www.PapaCambridge.com A student places solid $\bf X$ into a large test-tube, adds about 10 cm 3 water, stoppers to tube and shakes it for a minute.

She filters the mixture, and saves the filtrate for part (b).

| cid. |
|-------|
| |
| |
| |
| |
| [2] |
| d is |
| [1] |
| ıntil |
| |
| |
| [1] |
| |

- www.PapaCambridge.com (b) The filtrate from part (a) is a blue colour. She divides the filtrate into three test-tus
 - To the first test-tube she adds aqueous sodium hydroxide, drop by drop until it is excess.
 - To the second test-tube she adds aqueous ammonia, again drop by drop until it is in excess.
 - She determines that copper ions are present.

| | Des | scribe the observations she sees. | |
|-----|------|--|-----|
| | obs | servations with aqueous sodium hydroxide | |
| | | | |
| | | | |
| | | | |
| | obs | servations with aqueous ammonia | |
| | | | |
| | | | |
| | | | [4] |
| | | | |
| (c) | (i) | To the third test-tube of the filtrate, she adds a few drops of dilute hydrochloric a followed by aqueous barium chloride. | cid |
| | | A white precipitate is formed. | |
| | | What anion causes this? | |
| | | | [1] |
| | (ii) | Why does hydrochloric acid need to be added in the test in (c)(i)? | |
| | | | [1] |

20

BLANK PAGE

www.PapaCambridge.com

Permission to reproduce items where third-party owned material protected by copyright is included has been sought and cleared where possible. Every reasonable effort has been made by the publisher (UCLES) to trace copyright holders, but if any items requiring clearance have unwittingly been included, the publisher will be pleased to make amends at the earliest possible opportunity.