

UNIVERSITY OF CAMBRIDGE INTERNATIONAL EXAMINATIONS International General Certificate of Secondary Education

www.PapaCambridge.com

CO-ORDINATED SCIENCES

0654/51

Paper 5 Practical Test

October/November 2013

CONFIDENTIAL INSTRUCTIONS

Great care should be taken to ensure that any confidential information given does not reach the candidates either directly or indirectly.

The Supervisor's attention is drawn to the form on page 8 which must be completed and returned with the scripts.

If you have any queries regarding these instructions, please contact CIE

by e-mail: info@cie.org.uk +44 1223 553554 by phone: +44 1223 553558 by fax

stating the nature of the query and the syllabus number quoted above.



Instructions for preparing apparatus

www.PapaCambridge.com These instructions detail the apparatus, reagents and specimens required by each candidate experiment in this paper. A summary of the questions that will be presented to the candidate included, where appropriate, to allow the teacher to test the apparatus appropriately. No access permitted to the question paper in advance of the examination session.

It is assumed that the ordinary apparatus of a science laboratory will be available, including a supply of purified water (distilled or deionised).

If arrangements are made for different sessions for different groups of candidates, care must be taken to ensure that the different groups of candidates are effectively isolated so that no information passes between them.

All specimens should carry only the code letters and numbers as indicated and their identity should not be revealed to the candidates.

Supervisors should ensure that all specimens have the correct identity attached to the specimen and that these are **not** removed during the examination.

If a candidate breaks any of the apparatus, or loses any of the material supplied, the matter should be rectified and a note made in the Supervisor's Report.

Supervisors are advised to remind candidates that all substances in the examination should be treated with caution. Only those tests described in the Question Paper should be attempted. Pipette fillers and safety goggles should be used where necessary.

In accordance with COSHH (Control of Substances Hazardous to Health) Regulations, operative in the UK, a hazard appraisal of the examination has been carried out.

The following codes are used where relevant.

C = corrosive substance **F** = highly flammable substance

H = harmful or irritating substance **O** = oxidising substance

T = toxic substance **N** = harmful to the environment

The attention of Centres is drawn to any local regulations relating to safety, first-aid and disposal of chemicals.

'Hazard Data Sheets', relating to materials used in this examination, should be available from your chemical supplier.

The Supervisor should make sure the Supervisor's Report is fully completed and a copy is enclosed with each packet of scripts.

Centres are reminded that they are **not** permitted to open the question paper envelopes before the examination. Centres are also referred to the Handbook for Centres, the Security of Question Papers and Examination Materials section and the Practical Examinations in Science Subjects section.

If there are difficulties with any aspect of setting up this practical examination that the Centre is not able to resolve, it is essential, for Centres to contact the Product Manager as soon as possible by e-mail to info@cie.org.uk, by phone to +44 1223 553554 or by fax to +44 1223 553558.

For Question 1

Each candidate will require:

- www.PapaCambridge.com (i) access to apparatus set up one hour before the examination, as in Fig. 1.1 (see note of page)
- (ii) a further set of apparatus as in Fig. 1.1, but not assembled, i.e.
 - a 250 cm³ beaker
 - a glass rod
 - a piece of visking tubing approximately 20 cm in length, with holes cut near each end
 - warm water. Approximately 30 40 °C
- (iii) about 100 cm³ 2% starch solution, labelled **starch solution**
- (iv) about 20 cm³ 5% amylase solution, labelled amylase solution
- (v) 5 large test-tubes (approximately 150 x 25 mm), and a means to support them
 - Centres may provide fewer test-tubes (minimum three). Candidates will then have to rinse out test-tubes with distilled water, which must be provided.
- (vi) a means of labelling the test-tubes
- (vii) two teat pipettes
- (viii) another glass rod
- (ix) thermometer
- (x) access to iodine solution in a dropping bottle, or other container with a dropping pipette available, labelled iodine solution
- (xi) access to Benedict's solution in a dropping bottle, or other container with a dropping pipette available, labelled Benedict's solution
- (xii) access to a very hot (simmering) water bath. The candidates should have a means to support their test tubes in the water
- (xiii) access to running water (if no tap is available, the visking tubing should be placed in a beaker of water, to soften it)
- (xiv) access to a wall clock or timer.

[Turn over © UCLES 2013

www.PapaCambridge.com

Note: The apparatus is set up as follows:

- Cut a piece of visking tubing about 20 cm in length.
- Cut two holes near each end of the visking tubing, big enough for a glass rod through them.
- Soften the visking tubing by running it under tapwater until the tubing can be opened.
- Hold the visking tubing in a U-shape, and use a dropping pipette to place a mixture of equal volumes of 2% starch solution and 5% amylase solution into it. Use enough mixture to half-fill the visking tubing.
- Rinse the outside of the visking tubing, to make sure that none of this mixture is on the outside of the tube.
- Insert a glass rod through the holes in the piece of visking tubing, and hang the visking tubing in a beaker of warm (30-40 °C) water, as shown in Fig. 1.1.
- One set of this apparatus can be shared between up to four candidates, if necessary.

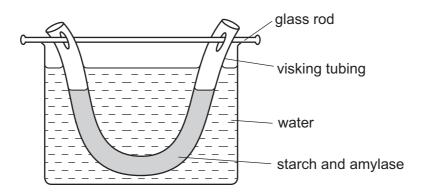


Fig. 1.1

Each candidate will require:

- (i) a convex lens with focal length $f = 15 \,\mathrm{cm}$, with holder
- (ii) a metre rule graduated in 0.1 cm divisions
- (iii) an illuminated object with a hole in the shape of an equilateral triangle of side approximately 2 cm. The object can be made by cutting a triangular hole in a piece of white card, and covering the hole with translucent paper. The illumination can be provided by a 12 V, 24 W lamp, or similar

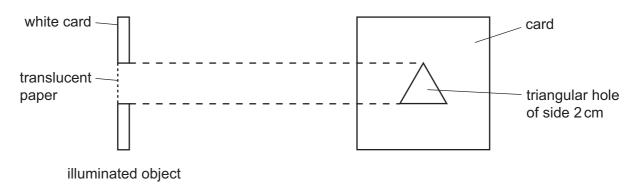


Fig. 2.1

(iv) a white screen. The screen can be made from a sheet of white card (10 cm × 10 cm approx.). Some means of supporting the screen vertically must be supplied (e.g. fixing the white card to a small block of wood).

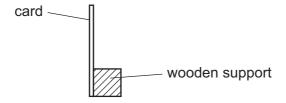


Fig. 2.2

Note: The lamp filament, the centre of the hole in the object card and the centre of the lens should be arranged to be the same height above the bench. The apparatus should be set up before each session as shown in Fig. 2.3. An unfocused image should be visible on the screen when the lamp is switched on.

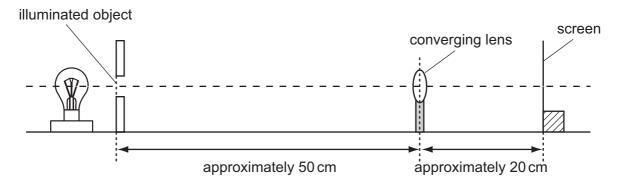


Fig. 2.3

© UCLES 2013 [Turn over

www.PapaCambridge.com

MAN POR

For Question 3

Each candidate will require:

- (i) about 1g of copper carbonate in a hard glass test-tube approximately 125 x 15 m labelled **X**
- (ii) another 1 g of copper carbonate in a suitable container, labelled X
- (iii) 4 test-tubes, approximately 125 x 15 mm
- (iv) delivery tube, inserted into a stopper to fit a 125 x 15 mm test-tube
- (v) Bunsen burner
- (vi) test-tube holder
- (vii) small beaker
- (viii) filter funnel
 - (ix) filter paper
- [H] (x) about 5 cm³ of dilute hydrochloric acid, approximately 2.0 mol dm⁻³, labelled dilute hydrochloric acid
- [H] (xi) about 10 cm³ of limewater, labelled limewater
- [H] (xii) about 30 cm³ of dilute sodium hydroxide, approximately 0.4 mol dm⁻³, labelled dilute sodium hydroxide
- [C] (xiii) about 10 cm³ of dilute nitric acid, approximately 1.0 mol dm⁻³, labelled dilute nitric acid
 - (xiv) about 20 cm³ of ammonia solution, approximately 2.0 mol dm⁻³, labelled **ammonia** solution
 - (xv) a piece of fresh (shiny) magnesium ribbon, approximately 1 cm in length, in a suitable container, labelled **magnesium**
 - (xvi) dropping pipettes
 - (xvii) small measuring cylinder (5 cm³, 10 cm³ or 20 cm³)
 - (xviii) glass rod
 - (xix) spatula
 - (xx) test-tube rack
 - (xxi) access to a wall clock or a timer.

www.PapaCambridge.com

Spare materials and equipment should be available and can be provided without penalty. **Candidates** should be made aware of this.

Information required from the Supervisor:

The Supervisor is asked to carry out the experiments and to enter the results on a spare copy of the examination paper, clearly marked 'Supervisor's Results' and showing the Centre number. This should be done, out of sight of the candidates, using the same solutions, reagents, specimens and apparatus as the candidates.

A copy of the 'Supervisor's Results' should be returned with each packet of scripts. Failure to do so may cause the candidates to be penalised.

ots together with the real of the real of

This form must be completed and returned in the envelope with the scripts together with the seating plan and the Supervisor's Results as mentioned on page 7.

October/November 2013

General

The Supervisor is invited to give details of any difficulties experienced by particular candidates giving their names and candidate numbers. These should include reference to:

- (a) difficulties due to faulty apparatus;
- (b) accidents to apparatus or materials;
- (c) physical handicaps, e.g. short sight, colour blindness;
- (d) any other information that is likely to assist the Examiner, especially if this cannot be discovered in the scripts;
- (e) any help given to a candidate.

The Supervisor is asked to supply the following information:

Plan of work benches, giving details by candidate numbers of the places occupied by the candidates for each session and a copy of the 'Supervisor's Results'.

| SIGNED | |
|---|-----|
| Supervisor | |
| CENTRE NUMBER | |
| DECLARATION (to be signed by the Principal) | |
| The preparation of this practical examination has been carried out so as to maintain fully t security of the examination. | he |
| NAME (in block capitals) | |
| SIGNED (Principa | al) |

Permission to reproduce items where third-party owned material protected by copyright is included has been sought and cleared where possible. Every reasonable effort has been made by the publisher (UCLES) to trace copyright holders, but if any items requiring clearance have unwittingly been included, the publisher will be pleased to make amends at the earliest possible opportunity.

University of Cambridge International Examinations is part of the Cambridge Assessment Group. Cambridge Assessment is the brand name of University of Cambridge Local Examinations Syndicate (UCLES), which is itself a department of the University of Cambridge.