

UNIVERSITY OF CAMBRIDGE INTERNATIONAL EXAMINATIONS International General Certificate of Secondary Education

	CANDIDATE NAME		
	CENTRE NUMBER		CANDIDATE NUMBER
* 2 7 3 3	CO-ORDINATE Paper 2 (Core)	D SCIENCES	0654/23 October/November 2013
2 1 4 6 2	Candidates ans	wer on the Question Paper.	2 hours
4 4 *	No Additional M	laterials are required.	

READ THESE INSTRUCTIONS FIRST

Write your Centre number, candidate number and name on all the work you hand in.

Write in dark blue or black pen.

You may use a pencil for any diagrams or graphs.

Do not use staples, paper clips, glue or correction fluid.

DO NOT WRITE IN ANY BARCODES.

Answer all questions.

Electronic calculators may be used.

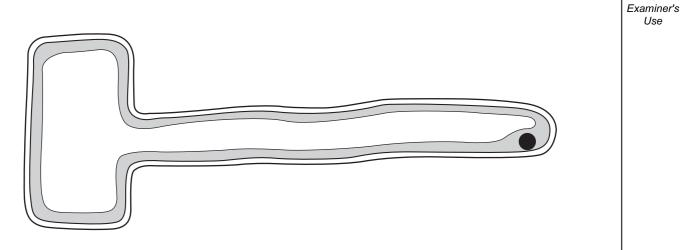
You may lose marks if you do not show your working or if you do not use appropriate units. A copy of the Periodic Table is printed on page 28.

At the end of the examination, fasten all your work securely together. The number of marks is given in brackets [] at the end of each question or part question.

This document consists of 28 printed pages.



1 Fig. 1.1 shows a root hair cell.



- Fig. 1.1
- (a) Use the letters A, B and C to label these parts of the root hair cell in Fig. 1.1.
 - **A** the cell membrane
 - B the part that contains chromosomes
 - C a structure that is **not** present in animal cells

[3]

For

- (b) Name two substances that are absorbed by root hair cells.
 - 1 _____ 2 _____

[2]

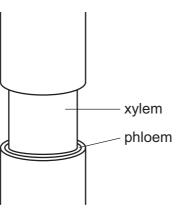
xylem phloem Fig. 1.2 (i) State the function of phloem. [2] (ii) Suggest why this treatment would cause the roots of the plant to die. [2]

(c) Fig. 1.2 shows part of a plant stem from which the outer layer, including the phloem,

[Turn over

For

Examiner's Use



has been removed.

2 (a) Table 2.1 shows information about some chemical elements and their positions in the Periodic Table.

Table 2.1

element group number in the Periodic Table 6 oxygen calcium 2 lithium 1 sulfur 6 7 fluorine (i) State the noble (inert) gas that is in the same period of the Periodic Table as sulfur. [1] (ii) Select two elements from Table 2.1 whose atoms form ionic chemical bonds with each other and explain your answer. and explanation [2] (b) Fig. 2.1 shows a diagram of an atom. Α



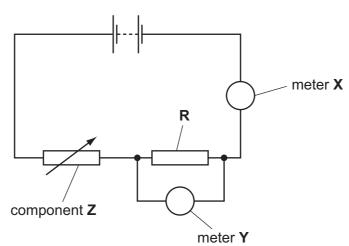
(i) Name structure A in Fig. 2.1. [1]



(ii) State the proton number of the atom in Fig. 2.1.	For Examiner's
Explain your answer briefly.	Use
proton number	
explanation	
[2]
(c) A student added excess acidified barium chloride solution to a solution of a magnesium compound to produce mixture W .	a
Fig. 2.2 shows the procedure followed.	
acidified barium chloride solution	1
Fig. 2.2	
(i) Suggest the full name of the magnesium compound in the original solution.	
[1 (ii) Describe briefly what the student should do to find the mass of the white	-
precipitate in mixture W .	
	.
[3]

3 (a) Fig. 3.1 shows a circuit used to measure the current passing through a resistor when the voltage across it is changed.

For Examiner's Use





 (b) Complete the sentences below using a word or phrase from the list. Each word or For phrase can be used once, more than once or not at all. Examiner's Use decreases increases stays the same is zero When the voltage across the resistor is reduced, the current through the resistor When the voltage of the supply is reduced, the voltage across the resistor When the voltage across the resistor is reduced, the resistance of the wire [2] (c) The resistance of a piece of wire depends on a number of variables such as the temperature of the wire and the material from which it is made. State two other factors which affect the resistance of a piece of wire. 4

1	
2	[2]
~	 ι <u>-</u> ι

Soya beans are an important crop in Brazil. Soya beans contain a lot of protein, plus 4 smaller quantities of starch and fat. Examiner's (a) Describe how you could test a sample of soya beans to find out if they contain fat. [3] (b) Explain why protein is an important part of a balanced diet. [2] (c) When a person eats soya beans, the beans are chewed in the mouth. Explain why this makes it easier for enzymes in the digestive system to digest the beans. [2] (d) Raw soya beans contain substances that stop protease enzymes from working. Cooking destroys these substances. Suggest how eating uncooked soya beans could prevent the absorption of some of the nutrients from them. [2]

8

For

Use

(e) Large areas of rainforest have been cleared in Brazil, to provide more land for growing soya beans. Examiner's

Explain how cutting down the rainforest can harm the environment.

..... [4]

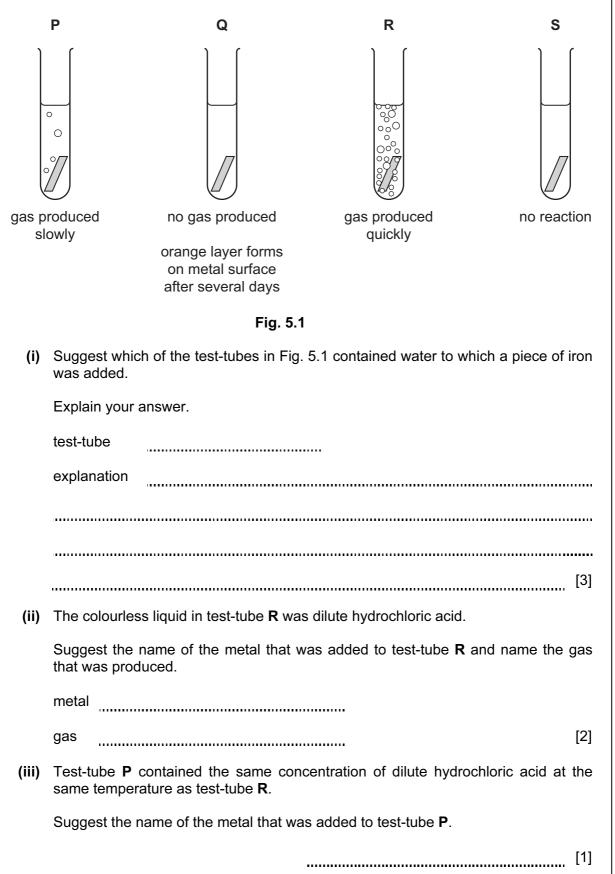
9

For

Use

5 (a) A student placed four equally-sized pieces of different metals into colourless liquids contained in four test-tubes **P**, **Q**, **R** and **S**.

Fig. 5.1 shows what the student observed.



For

Examiner's Use

0654/23/O/N/13

(b) In the process of copper plating, a thin layer of copper is formed on the surface of a metal object.

11

For Examiner's Use

Fig. 5.2 shows the apparatus and materials that are needed to copper plate a metal key.

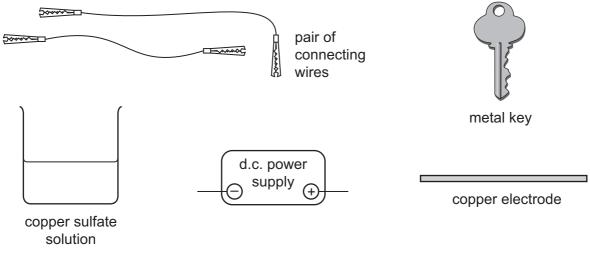


Fig. 5.2

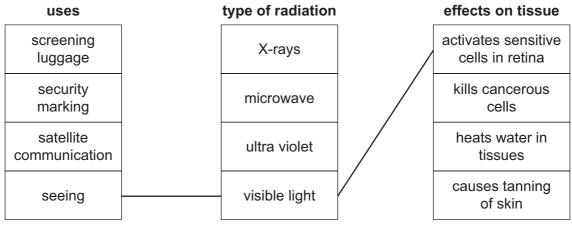
Draw a diagram which shows how the apparatus and materials in Fig. 5.2 should be assembled so that the metal key will be copper plated.

[3]

6 (a) Fig. 6.1 gives information about the uses of different types of electromagnetic waves and their effects on living tissue.

For Examiner's Use

Draw lines to link each electromagnetic wave with its effect on living tissue and its use. One has been completed as an example.





[4]

(b) Electromagnetic waves are transverse waves. Water waves are also transverse.


Draw a diagram of a transverse wave on the axes below. Label the amplitude and **one** wavelength on your diagram.



[3]

Please turn over for Question 7.

7 Ball pythons (royal pythons) are snakes that are kept as pets in many parts of the world.



The colour of a ball python is determined by its genes.

Some ball pythons are albino (white). This is caused by a recessive allele, **a**. The dominant allele, **A**, gives normal colouring.

(a) Complete Table 7.1 to show the possible genotypes and colours arising from this gene.

genotype	colour
AA	
Aa	normal
	albino

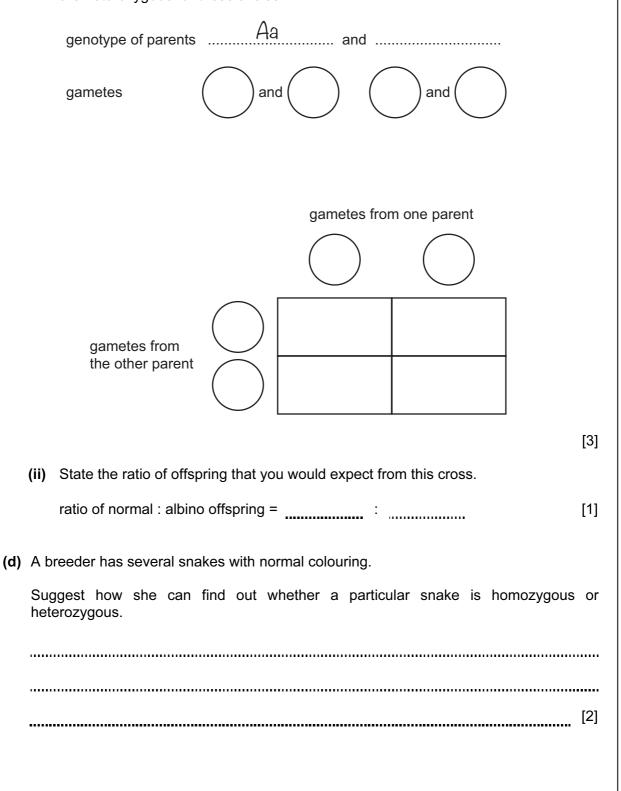
Table 7.1

[2]

(b) State the correct biological term for the visible appearance produced by the genotype, in this case the colour of the snake.

[1]

(c) (i) Complete the genetic diagram to explain the results of crossing two snakes that are heterozygous for these alleles.



For

Examiner's Use **8** (a) Fig. 8.1 shows apparatus a student used to investigate the reaction between dilute nitric acid and excess calcium carbonate.

For Examiner's Use

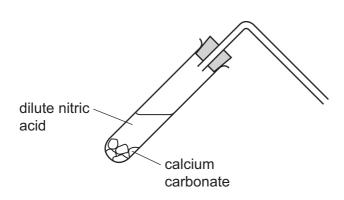


Fig. 8.1 (i) Name the gas that is given off in this reaction.[1] (ii) Describe how the student could test for the gas you named in (i). You may wish to complete the diagram in Fig. 8.1 to help you to answer this question. [2] (iii) At the end of the reaction the test-tube in Fig. 8.1 contains a solution of the compound calcium nitrate. State the general name for compounds like calcium nitrate which are produced when an acid reacts with a metal carbonate.[1] (iv) The chemical formula of calcium nitrate is Ca(NO₃)₂. State the total number of atoms and the number of different elements that are shown combined together in this formula. total number of atoms number of different elements [2]

(b) The student then carried out an investigation into the way that the rate of the reaction in(a) changed when he varied the concentration of the nitric acid.

17

Fig. 8.2 shows the apparatus the student used to measure the rate of reaction.

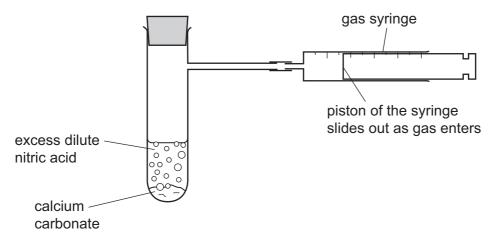


Fig. 8.2

The student measured the rate of reaction by finding how long it took for the gas syringe to fill with gas.

(i) After he had completed several measurements, the student wrote the following correct conclusion in his notebook.

Conclusion
 The higher the pH of the dilute nitric acid the longer it took for the gas syringe to
fill with gas.

Explain this conclusion briefly.

[2]

(ii) State **two** other variables that can affect the rate of reaction between dilute nitric acid and calcium carbonate.

1		
2	[2]

© UCLES 2013

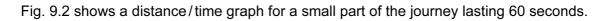
For

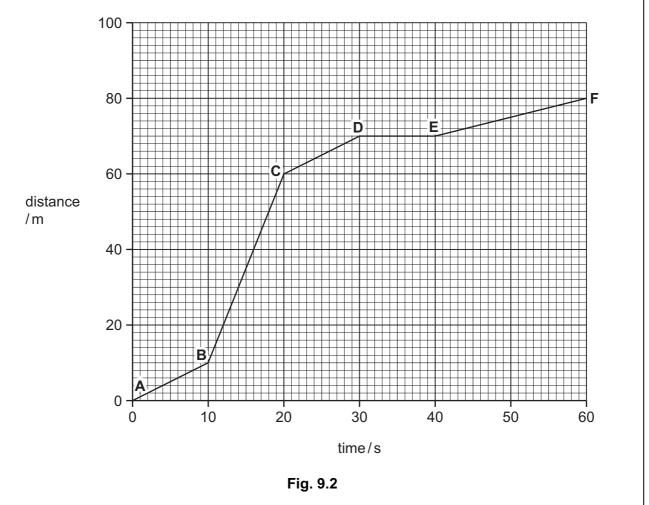
Examiner's Use **9** Fig. 9.1 shows a solar-powered golf cart used to carry golfers around a golf course.



Fig. 9.1

(a) As the cart moves around the course, the motion of the cart is measured.





(i) Write down the total distance covered in 60 s. [1]

	(ii)	Calculate the speed of the cart between B and C .	For Examiner's
		Show your working.	Use
		,	
		m/s [1]	
	(iii)	Describe the motion of the cart between D and E .	
		[1]	
	(iv)	During another part of the journey, the cart is accelerating.	
		State whether the forces acting on the cart are balanced or unbalanced.	
		Explain your answer.	
		[1]	
(b)		e cart is powered by solar cells on its roof. The solar cells produce electrical energy ed to charge the rechargeable batteries in the cart.	
	Nar	me one other renewable energy resource that could produce electrical energy.	
		[1]	
(c)	The	e golfer hits a golf ball with his club. The ball flies through the air.	
(-)	(i)	State the form of energy given to the golf ball when the ball is hit.	
	(-)		
	<i>(</i>)		
	(ii)	State the form of energy gained by the golf ball as it rises into the air after being hit.	
		[1]	

(d) The mass of a golf ball is 45 g. The volume of a golf ball is 36 cm^3 .

Calculate the density of the golf ball.

State the formula that you use and show your working.

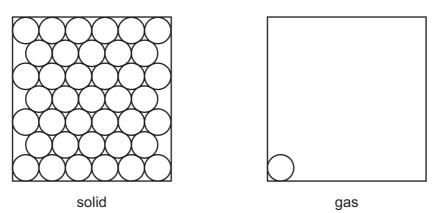
formula

working

_____ g/cm³ [2]

(e) (i) The head of the golf club is made of solid metal. The air that the golf ball is travelling through is a gas.

Complete Fig. 9.3 below to show the arrangement of particles in a gas. The diagram for a solid has been done for you.





[2]

For Examiner's Use

(ii) During the cart's journey, the temperature of the air in the tyres increases by 15 °C.

The volume of the air in the tyre remains the same.

Explain in terms of particles why the **pressure** of the air in the tyre increases when this happens.

[1]

(iii)	Sometimes the golfer's hands begin to sweat.	For Examiner's
	Explain in terms of particles how sweating cools his hands.	Use
	[3]	

(iv) Suggest how this will affect the rate of diffusion of carbon dioxide from the blood to the alveoli. Examiner's

Explain your answer.	
effect on rate of diffusion	
explanation	
[2]	

For

Use

 a) Name one solid fossil fuel. b) Gasoline and diesel are mixtures of liquid hydrocarbons obtained from petroleum (i) Name the process used to separate gasoline and diesel from petroleum. (ii) State the main use of gasoline and explain, in terms of its chemical propert it is suitable for this use. use	[1]
 (i) Name the process used to separate gasoline and diesel from petroleum. (ii) State the main use of gasoline and explain, in terms of its chemical propert it is suitable for this use. use 	[1]
 (ii) State the main use of gasoline and explain, in terms of its chemical propert it is suitable for this use. use 	
 (ii) State the main use of gasoline and explain, in terms of its chemical propert it is suitable for this use. use 	
it is suitable for this use.	ties, why
ovaluation	
explanation	
	[2]
—c	[2]
(ii) Complete the word chemical equation for the complete combustion of etha	ine.
ethane + + +	
	[2]
 Ethene, C₂H₄, is an unsaturated hydrocarbon. Ethene is manufactured by heating large hydrocarbon molecules in the presencatalyst. During this process no air must be allowed into the reaction vessel. 	nce of a
(i) Name the process used to manufacture ethene.	[1]

(ii) Suggest one reason why air must be kept out of the reaction vessel.

[2]

12 (a) Fig. 12.1 shows a light ray entering an optical fibre.

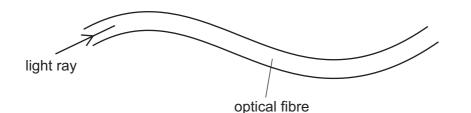


Fig. 12.1

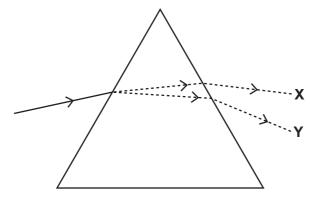
The light ray travels all the way through the optical fibre.

Explain why the light ray is able to stay inside the optical fibre.

You may draw on the diagram if it helps your answer.

[2]

(b) White light is passed through a prism as shown in Fig. 12.2.





- (i) State the colours seen at positions X and Y.
 - X ______ Y _____[2]
- (ii) A rainbow is formed in a similar way. Suggest what is acting as a prism when forming a rainbow.



For

Examiner's Use

(c) Fig. 12.3 shows a person looking into a mirror and seeing an image.




Fig. 12.3

(i) Write the letter X on Fig. 12.3 to show the position of the image of the person's nose. [2]
 (ii) Select three words or phrases from the list that describe the image correctly.
 Iarger than object real same size as object
 smaller than object upright upside down virtual

[3]

		0	4 7	Helium	20		10	40		Argon 18	84	Кr	Krypton 36	131	Xe	Xenon 54			Radon 86			175	Lutetium	_	Ļ	103 Lawrencium	
		⋝			19	ш	Fluorine 9	35.5	CI	Chlorine 17	80	Ŗ	Bromine 35	127	н	lodine 53		At	Astatine 85			173	Yb Ytterbium	2	٥N	Nobelium 102	
		⋝			16	0	Oxygen 8	32	S	Sulfur 16	62	Se	Selenium 34	128	Te	Tellurium 52		Ро	Polonium 84			169	Thulium AG	3	Md	Mendelevium 101	
		>			14	z	Nitrogen 7	31	٩.	Phosphorus 15	75	As	Arsenic 33	122	Sb	Antimony 51	209	Bi	Bismuth 83			167	Erbium 68	8	Fm	Fermium 100	
		≥			12	ပ	Carbon 6	28	Si	Silicon 14	73	Ge	Germanium 32	119	Sn	50 Tin	207	Pb	Lead 82			165	Holmium 67	5	Es	Einsteinium 99	(r.t.p.).
		≡			1	۵	Boron 5	27	٩١	Auminium 13	70	Ga	Gallium 31	115	In	Indium 49	204	Τl	Thallium 81			162	Dysprosium 66	8	ç	Californium 98	The volume of one mole of any gas is 24 dm 3 at room temperature and pressure (r.t.p.).
ents											65	Zn	Zinc 30	112	Cd	Cadmium 48	201	Hg	Mercury 80			159	Tb Terbium	3	Bķ	Berkelium 97	ature and
DATA SHEET The Periodic Table of the Elements											64	Cu	Copper 29	108	Ag	Silver 47	197	Au	Gold 79			157	Gd Gadolinium 64	5	Cm	Curium 96	n tempera
DATA SHEET ic Table of th	Group										59	ïZ	Nickel 28	106	Pd	Palladium 46	195	Ł	Platinum 78			152	Europium 63	3	Am	Americium 95	n³ at roor
DAT/ iodic Ta	Ğ				-						59	ပိ	Cobalt 27	103	Rh	Rhodium 45	192	Ľ	Iridium 77			150	Samarium 62	70		Plutonium 94	as is 24 dr
The Per			- I	Hydrogen 1							56	Fe	lron 26	101	Ru	Ruthenium 44	190	0s	Osmium 76				Promethium 61	5	dN	Neptunium 93	of any ga
											55	Mn	Manganese 25		Ľ	Technetium 43	186	Re	Rhenium 75			144	Neodymium 60		D	Uranium 92	one mole
											52	ບັ	Chromium 24	96	Мо	Molybdenum 42	184	×	Tungsten 74			141	Pr Praseodymium גם	8	Ра	Protactinium 91	olume of o
											51	>	Vanadium 23	93	٩N	Niobium 41	181	Та	Tantalum 73			140	Cerium Cerium	232	ЧT	Thorium 90	The vo
											48	F	Titanium 22	91	Zr	Zirconium 40	178	Ħ	Hafnium 72					nic mass	pol	iic) number	
											45	Sc	Scandium 21	68	≻	Yttrium 39	139	La	Lanthanum 57 *	227	Actinium 89 †	series	eries	a = relative atomic mass	X = atomic symbol	b = proton (atomic) number	
		=			6	Be	Beryllium 4	24	Mg	Magnesium 12	40	Ca	Calcium 20	88	Sr	Strontium 38	137	Ba	Barium 56	226	Radium 88	*58-71 Lanthanoid series	†90-103 Actinoid series	a a	×	" q	
		_			7	:	Lithium 3	23		Sodium 11	39	¥	Potassium 19	85	Rb	Rubidium 37	133	Cs	Caesium 55		Fr Francium 87	*58-71 Le	190-103/		Key	q	

Permission to reproduce items where third-party owned material protected by copyright is included has been sought and cleared where possible. Every reasonable effort has been made by the publisher (UCLES) to trace copyright holders, but if any items requiring clearance have unwittingly been included, the publisher will be pleased to make amends at the earliest possible opportunity.

University of Cambridge International Examinations is part of the Cambridge Assessment Group. Cambridge Assessment is the brand name of University of Cambridge Local Examinations Syndicate (UCLES), which is itself a department of the University of Cambridge.

28