

CANDIDATE

UNIVERSITY OF CAMBRIDGE INTERNATIONAL EXAMINATIONS General Certificate of Education Ordinary Level

| * | |
|----------|--|
| N | |
| μ | |
| Ø | |
| 4 | |
| UΙ | |
| Ŋ | |
| 0 | |
| ω | |
| ∞ | |
| IJ | |
| | |

| CENTRE NUMBER | CANDIDATE NUMBER | |
|------------------|---------------------|--|
| CENTRE | CANDIDATE | |

Paper 2 Theory

October/November 2008

1 hour 45 minutes

Candidates answer Section A on the Question Paper. Additional Materials: Answer Booklet/Paper

READ THESE INSTRUCTIONS FIRST

Write your Centre number, candidate number and name on all the work you hand in.

Write in dark blue or black pen.

You may use a pencil for any diagrams, graphs or rough working.

Do not use staples, paper clips, highlighters, glue or correction fluid.

DO NOT WRITE IN ANY BARCODES.

Section A

Answer all questions.

Write your answers in the spaces provided on the Question Paper.

Answer all the questions including questions 6, 7 and 8 Either or 8 Or.

Write your answers on the separate Answer Paper provided.

Write an E (for Either) or an O (for Or) next to the number 8 in the Examiner's grid below to indicate which question you have answered.

You are advised to spend no longer than one hour on Section A and no longer _ than 45 minutes on Section B.

At the end of the examination, fasten all your work securely together.

The number of marks is given in brackets [] at the end of each question or part question.

| For Examiner's Use | | |
|--------------------|-------|--|
| Section A | | |
| Secti | ion B | |
| 6 | | |
| - | 7 | |
| 8 | | |
| То | tal | |

This document consists of 12 printed pages.



Section A

Answer all the questions in this section.

Write your answers in the spaces provided.

www.PapaCambridge.com 1 Fig. 1.1 shows a seed before germination and Fig. 1.2 shows the same seed after it has become a seedling.

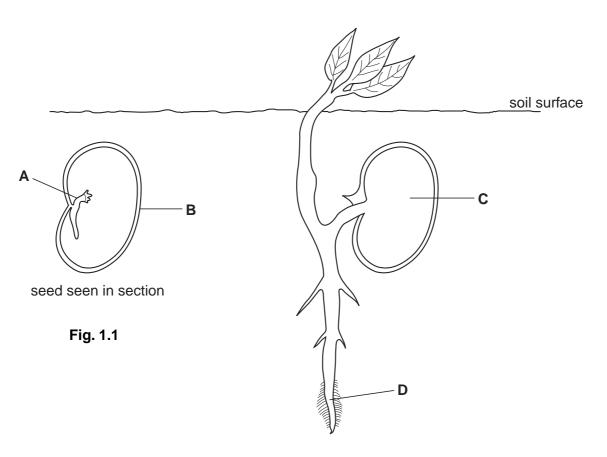


Fig. 1.2

| (a) | Identify structures A and B . |
|-----|---|
| | A |

B

[2]

| | | 44 | |
|-----|-------|---|-------------|
| | | 3 | Dana Cambi |
| (b) | (i) | Suggest a food likely to be stored at C. | VaCal. |
| | | | 19 |
| | Exp | plain how this food | |
| | (ii) | is made available for the process of germination, | |
| | | | , |
| | | | |
| | | | |
| | (iii) | travels to D in Fig. 1.2, | |
| | | | |
| | | | |
| | (iv) | is used at D . | |
| | | | |
| | | | |
| | | | [5] |
| (c) | | Fig. 1.2, use labelled arrows to show where a named gas enters and leadling during daylight hours. | ves the [2] |
| | | Гто | otal: 10] |

Fig. 2.1 shows the liver receiving chemicals from and sending chemicals to some 2 organs.

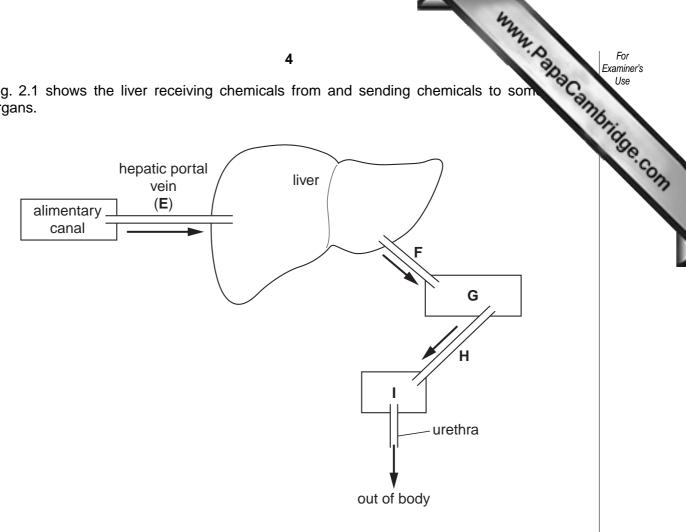


Fig. 2.1

| (a) | Identify organs G and I . | |
|-----|--|-----|
| | G | |
| | I | [2] |
| (b) | Name the carbohydrate travelling in the hepatic portal vein (E), and explain how, arrival in the liver, it is converted into a storage compound. | on |
| | named carbohydrate | |
| | explanation | |
| | | [4] |
| (c) | Describe how the composition of the contents of F and H differ in a healthy person. | |
| | | |
| | | |
| | | |
| | | [4] |
| | [Total: | 10] |

3 Fig. 3.1 shows a section through a leaf.

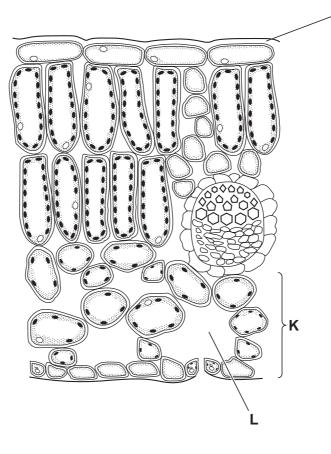


Fig. 3.1

| (a) | Identify structures J and K . | |
|-----|---|-----|
| | J | |
| | κ | [2] |

- (b) (i) On Fig. 3.1, use arrows to show the pathway taken by water from its arrival in this part of the leaf until it is lost into the atmosphere. [3]
 - (ii) Place a large X so that its arms cross as closely as possible to the point at which evaporation of water is occurring. [1]

www.PapaCambridge.com Fig. 3.2a shows the rates of transpiration for a particular species of plant at diffe. temperatures.

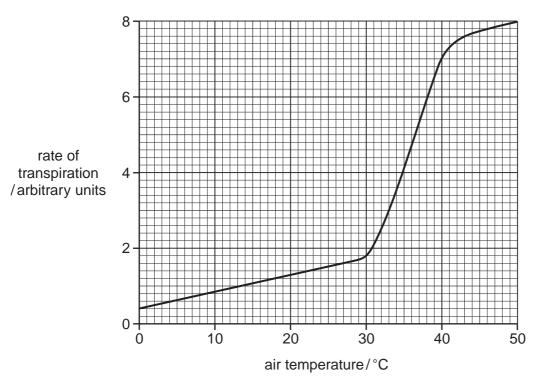


Fig. 3.2a

Fig. 3.2b shows the air temperatures and the temperatures inside the leaf at point L in Fig. 3.1 for the same plant during 24 hours.

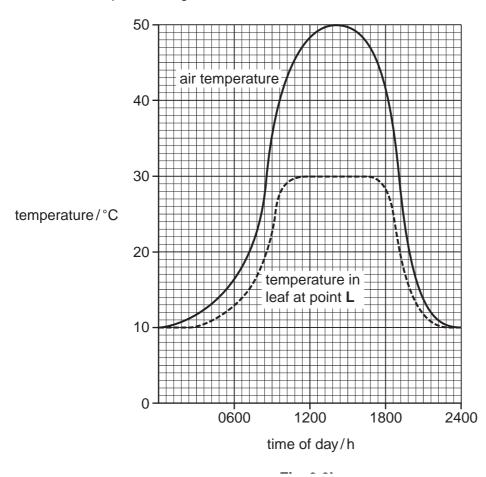
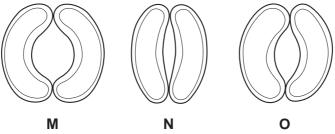


Fig. 3.2c shows stomata as they appear in this leaf at three different times during the



| | Fig. 3.2c |
|-----|--|
| (c) | Using information provided in Fig. 3.2a and Fig. 3.2b, state which of the stomatal pores, M , N and O , in Fig. 3.2c, shows their appearance at the following times of day. |
| | (i) 03:00 |
| | (ii) 19:30[2] |
| (d) | Suggest why the temperature inside the leaf never rises above 30 °C, even though the air temperature rises much higher than this. |
| | |
| | |
| | [2] |
| | [Total: 10] |

Fig. 4.1 shows human blood containing pathogenic (disease-causing) organisms.

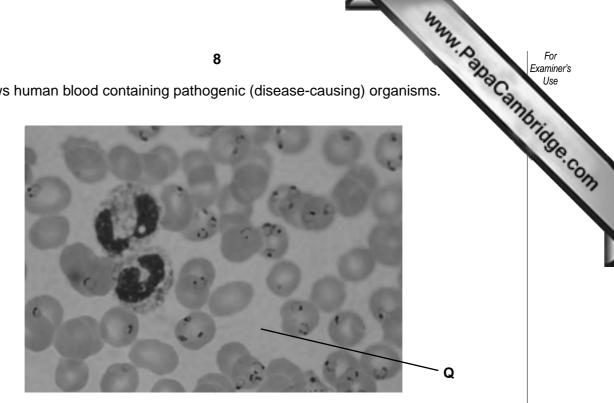


Fig. 4.1

| (a) | (i) | Name the liquid labelled Q in Fig. 4.1 [1] |
|-----|------|--|
| | (ii) | Name two mineral ions which may be found in liquid ${\bf Q}$ and, for each ion, state its function in the body. |
| | | ion 1 function |
| | | ion 2 function |
| (b) | On | Fig. 4.1, label |
| | (i) | a white blood cell, |
| | (ii) | a red blood cell infected with the pathogenic organism. [2] |
| (c) | | pathogenic organisms were introduced into the blood by a mosquito while feeding. Igest why the mosquito feeds from a capillary and not from an artery. |
| | | |
| | | |
| | | |
| | | [3] |
| | | [Total: 9] |

Fig. 5.1 shows changes in the uterus during the menstrual cycle.



Fig. 5.1

| (a) | lder | ntify R [1 |] | | | | | |
|-----|--|---|-----------|--|--|--|--|--|
| (b) | b) State the days when each of the following processes are most likely to occur do cycle. | | | | | | | |
| | (i) | fertilisation | | | | | | |
| | (ii) | implantation[2 | <u>']</u> | | | | | |
| (c) | _ | gest and explain why blood must not pass directly from the mother to the fetu- ing pregnancy, even though it contains substances necessary for fetal development | | | | | | |
| | | | | | | | | |
| | | | | | | | | |
| | | | | | | | | |
| | | [3 | :1 | | | | | |

Table 5.1

| Table 5.1 shows that reptile hatch into a ma | | | | 10 nes wh | nether t | he egg | s of a | particu | hnn. | DanaCal | For Examiner's Use |
|--|-----|-----|----|--------------|----------|---------|--------|---------|------|---------|--------------------------|
| | | | | te | empera | ature/° | С | | | | O'M |
| | 29 | 30 | 31 | 32 | 33 | 34 | 35 | 36 | 37 | 38 | |
| % of females hatching | 100 | 100 | 99 | 50 | 1 | 0 | 50 | 99 | 100 | 100 | |
| % males hatching | 0 | 0 | 1 | 50 | 99 | 100 | 50 | 1 | 0 | 0 | • |

| (d) (i) | State the ranges of temperatures at which females are more likely than males to hatch from the eggs. |
|---------|--|
| | and |
| (ii) | State three ways in which the production of a male human child differs from the production of the male form of this reptile. |
| | 1 |
| | 2 |
| | 3[3] |
| | [Total: 441 |

[Total: 11]

Section B

Answer all the questions including questions 6, 7 and 8 Either or 8 Or.

Write your answers on the separate answer paper provided.

6 (a) Fig. 6.1 shows the flow of energy through a part of the carbon cycle.

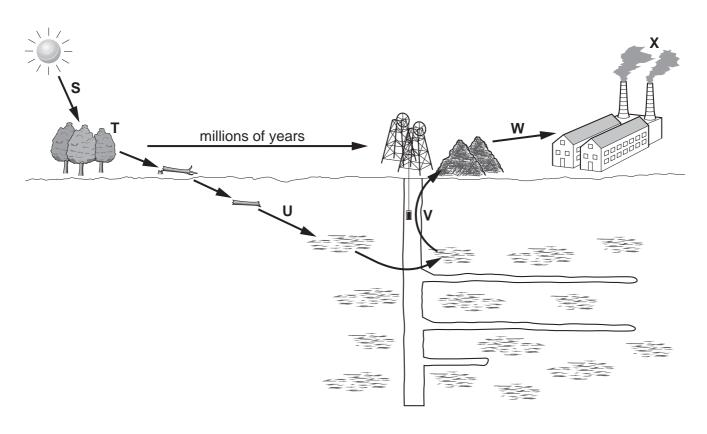


Fig. 6.1

Describe how energy flows through this part of the cycle by referring to what happens at each of the points $\bf S$ to $\bf X$.

(b) Describe the harm to the environment caused by human involvement in the cycle at V, W and X.

[Total: 10]

| 7 | (a) | Wha | What is meant by the terms | | | |
|---|--|------|----------------------------|---|-------------|--|
| | | (i) | disc | continuous variation, | Cambrio | |
| | | (ii) | con | tinuous variation? | | |
| | Describe one example of each type. | | | e one example of each type. | [7] | |
| (b) State the cause | | | | e causes of | | |
| | (i) sickle cell anaemia,(ii) Down's syndrome. | | | de cell anaemia, | | |
| | | | | vn's syndrome. | [3] | |
| | | | | | [Total: 10] | |
| Question 8 is in the form of an Either/Or question. Answer only question 8 Either or question 8 Or . | | | | | | |
| 8 | Eith | ner | (a) | Define respiration. | [3] | |
| | | | (b) | State how aerobic and anaerobic respiration differ. | [2] | |
| | | | (c) | Describe a commercial use of anaerobic respiration. | [5] | |
| | | | | | [Total: 10] | |
| 8 | Or | | Des | scribe the functions in a plant of | | |
| | | | (a) | cell walls, | [5] | |
| | | | (b) | cell membranes. | [5] | |
| | | | | | | |

Copyright Acknowledgements:

Question 4 Fig. 4.1 © David W. Manser.

Permission to reproduce items where third-party owned material protected by copyright is included has been sought and cleared where possible. Every reasonable effort has been made by the publisher (UCLES) to trace copyright holders, but if any items requiring clearance have unwittingly been included, the publisher will be pleased to make amends at the earliest possible opportunity.

[Total: 10]