

Candidates answer on the Question Paper.

No Additional Materials are required.

READ THESE INSTRUCTIONS FIRST

Write your Centre number, candidate number and name on all the work you hand in.Write in dark blue or black pen.You may use a soft pencil for any diagrams, graphs or rough working.Do not use staples, paper clips, highlighters, glue or correction fluid.

DO NOT WRITE IN ANY BARCODES.

Answer all questions.

No marks will be awarded for using brand names of software packages or hardware.

At the end of the examination, fasten all your work securely together.

The number of marks is given in brackets [] at the end of each question or part question.

For Examiner's Use	

This document consists of **20** printed pages.



	2	
1 (a)	2 Give two benefits of networking a set of computers.	am
	2	
	[2	<u>.</u> 2]
(b)) A college decides to use network computers with wireless capability.	
	Give one advantage and one disadvantage of using wireless systems. Advantage:	
	Disadvantage:	/1
	Disadvantage: [2	<u>?]</u>

		3 which require specialist output devices. e output device and give a reason for you Reason for choice of device	m
For each application, choice.	suggest one possible	e output device and give a reason for you	1
Application	Output device	Reason for choice of device	
A visually impaired person using a word			
processor			
Using CAD to design a new engine			
Monitoring a house for burglars	·····		

[6]

		422
		4
		4 vishes to use a word processing application. They can either use a <i>comma</i> e (CLI) or a <i>graphical user interface</i> (GUI) to open this application. cribe how both methods could be used to select the application including any input dware needed.
(a)		cribe how both methods could be used to select the application including any input dware needed.
	(i)	CLI
	(ii)	GUI
		[4]
(b)	(i)	What is meant by automatic data capture?
	(ii)	Name a device used in automatic data capture and describe an application that uses it.
		Device:
		Application:
		[3]

Five definitions and descriptions are shown below on the left hand side. 4

Five computer terms are shown on the right.

www.papaCambridge.com Match the definitions/descriptions on the left to the correct term on the right by drawing connecting arrows.

check if students' ages are in the range 11 to 18

computer generated operation of a chemical process

software that looks for information based on certain key words

system where all the data are collected first before being processed in one go

typing in a password twice to ensure it is correct

verification

validation

simulation

search engine

batch processing

[5]

- When new software is produced it is usually accompanied by user documentation 5 technical documentation.
 - (a) Explain these two terms:

6 en new software is produced it is usually accompanied by <i>user documentation</i> . Explain these two terms: user documentation:	
en new software is produced it is usually accompanied by user documentation.	For iner's
Explain these two terms:	1990
user documentation:	Com
technical documentation:	
[2]	
[2]	

(b) The following list contains items that can be found in either or both types of documentation.

Item	User documentation only	Technical documentation only	Both user <u>and</u> technical documentation
how to save a file			
program listing/coding			
hardware and software requirements			
file structures			
list of variables			
how to load the software			
meaning of errors/error messages			

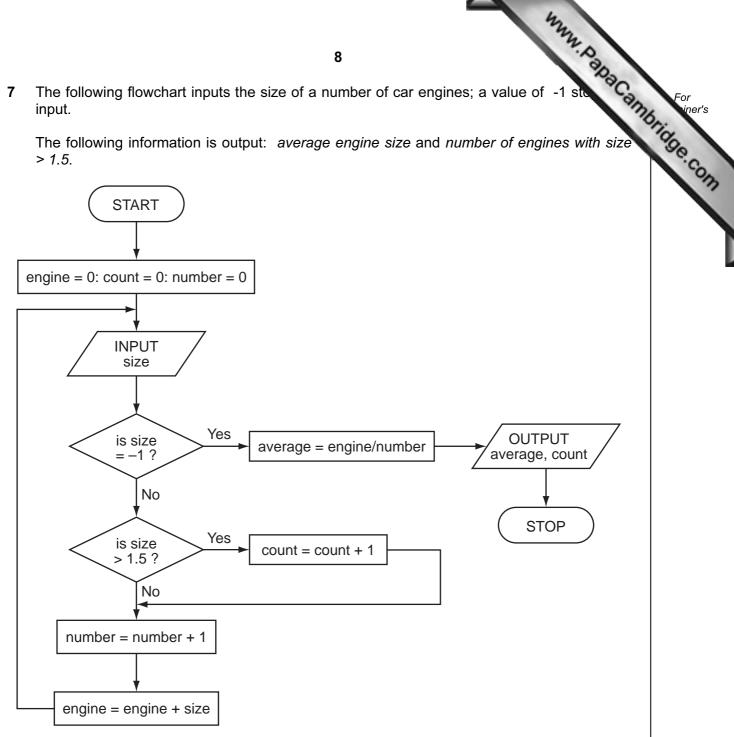
Tick (\checkmark) the box which indicates where you would find each item.

[3]

	ICT has set up a website as shown below:	This For
	ROCK - ICT Home Sales Basket Checkout Payment	
(i)	Choose your payment method: O debit card	
	click here to go to CD website	
C	(iii)	
Give	he names of the three parts that have been labelled:	
(i)		
(ii)		•
(iii)	[3]	1
()		
	does the website recognise the user's buying preferences as soon as they visit	:
	[1]	
	L'.	J

7 The following flowchart inputs the size of a number of car engines; a value of -1 sto input.

The following information is output: average engine size and number of engines with size > 1.5.



Complete the trace table for the following input data:

 $1.8, \ 2.0, \ 1.0, \ 1.3, \ 1.0, \ 2.5, \ 2.0, \ 1.3, \ 1.8, \ 1.3, \ -1$

					OUTPUT
		ç			
		2.0, 1.3,		1	
	1.0, 2.3,			-1	
engine	count	number	size	average	OUTPUT

[6]

		4733A	
		10	1
	Robo	ots are being introduced into a factory which makes engines.	Ca
	(a)	Describe three ways this could affect the workers.	
		10 ots are being introduced into a factory which makes engines. Describe three ways this could affect the workers. 1	
		2	
		3	
I		One of the many advantages to management is the reduction in overall costs. Give two reasons why using robots could reduce costs. 1	
		2	[2]
		Give two other advantages to the management of introducing robots.	
		1	
	-	2	[2]

9 A spreadsheet was set up to compare passenger costs for five airlines.

adsh	eet was set	up to compa	11 are passenger c	osts for five airline	es. E Cost per passenger (\$) 250 250
	Α	В	С	D	E
		Distance	Number of	Total revenue	Cost per
1	Flight id	(km)	passengers	(\$)	passenger (\$)
2	AA 151	3 000	240	60 000	250
3	AT 304	2 000	320	80 000	250
4	BR 106	1 500	150	45 000	300
5	CD 221	8 000	400	360 000	900
6	EX 115	6 000	280	140 000	500
7				Average cost:	

(a) What formula must be in E2 to calculate the cost per passenger.

[1]

(b) Cell E7 is to contain the average passenger cost.

What formula would need to be placed in this cell?

[1]

- (c) It was decided to add two new columns (F and G) to find out if the airline made a profit or loss on each flight. The costs per flight are calculated by multiplying Distance (km) by 1/10th of the Number of passengers.
 - (i) What formulas must be in column F?

	F
1	Flight costs (\$)
2	
3	
4	
5	
6	

[2]

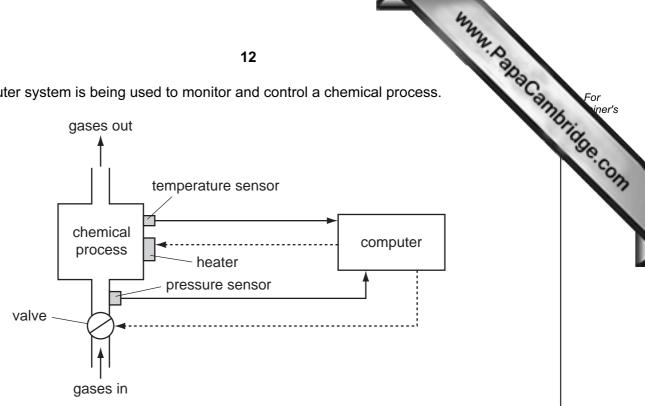
(ii) The formula = IF (F2 > D2, "Loss", "Profit") was added to cell G2. What would be output?

[1]

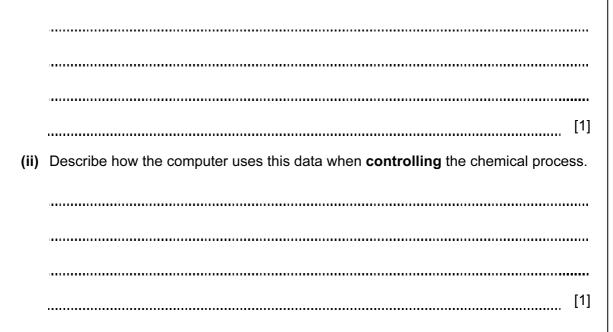
(iii) What formula would be in G5 after replication down from G2?

[1]

10 A computer system is being used to monitor and control a chemical process.



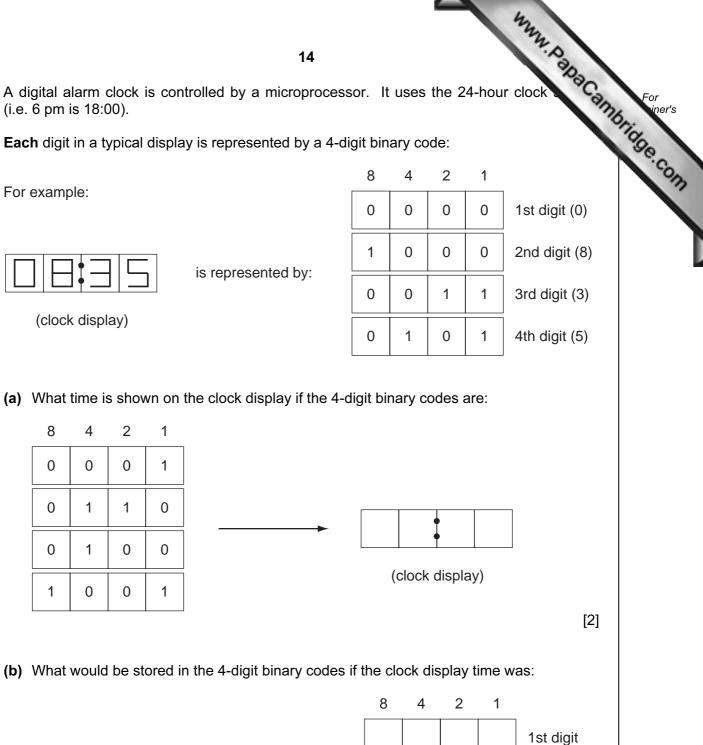
- (a) Data are collected from sensors at regular intervals and compared with stored values.
 - (i) Describe how the computer uses this data when monitoring the chemical process.

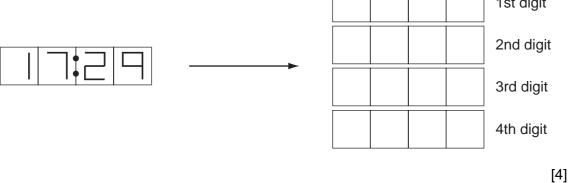


	4	
	13 WW. D	
(b)	13 What steps are necessary for the computer to control the temperature of the charge	For iner's
		idge.c
	[3]	
(c)	Name two other sensors and give a different application where they are used.	
	sensor 1:	
	application:	
	sensor 2:	
	application:	
	[4]	

11 A digital alarm clock is controlled by a microprocessor. It uses the 24-hour clock (i.e. 6 pm is 18:00).

Each digit in a typical display is represented by a 4-digit binary code:





	433	
	15	
(c)	The clock alarm has been set at 08:00.	For
	Describe the actions of the microprocessor which enable the alarm to sound at 08:00.	higge
		Com
	[2]	
	[2]	

A database below.	has been set up	to show deta	16 ails about co	untries. Part o	of the databa	se is Range Annie
Country code	Country	Continent	Area (millions sq km)	Population (millions)	Coastline	Currency
СН	China	Asia	9.6	1320	Yes	yuan
IN	India	Asia	3.8	1150	Yes	rupee
PO	Poland	Europe	0.3	39	Yes	zloty
BO	Bolivia	America	1.1	9	No	boliviano
TI	Tibet	Asia	1.2	2	No	yuan
BR	Brazil	America	8.5	192	Yes	real
RO	Romania	Europe	0.2	22	No	leu
SA	Saudi Arabia	Asia	2.2	28	Yes	riyal
ZA	Zambia	Africa	0.7	12	No	kwacha

- (a) How many fields are in each record?
 - [1]
- (b) Using Country code only, what would be output if the following search condition was used?

(Population (millions) > 1000) OR (Continent = "Asia")

[2]

(c) Write down a search condition to find which countries have a land area less than 3 million square km and also have a coastline.

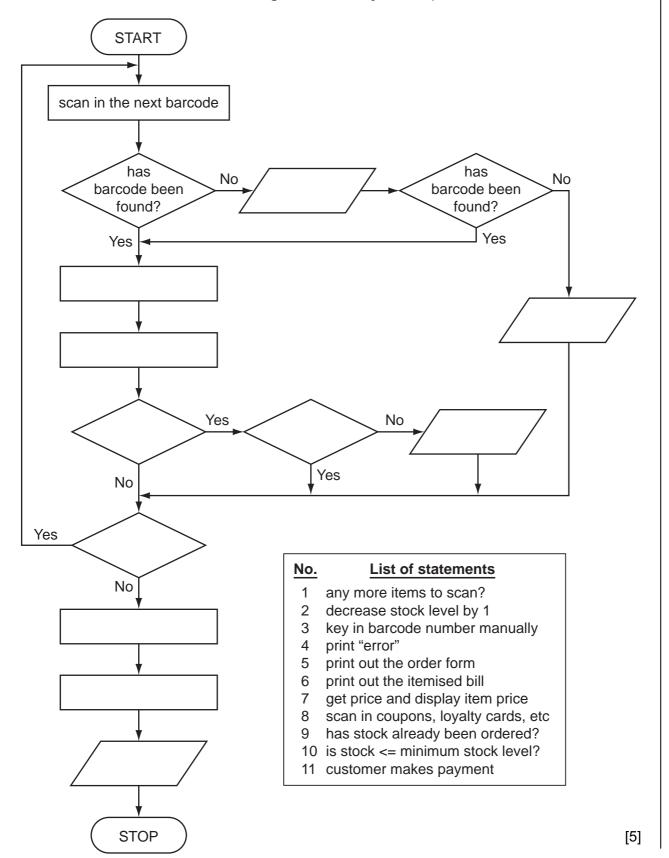
..... [2]

(d) If the database was sorted in *descending order* of population size, using Country code only, what would be the order of countries in the database?

_____ [2]

www.papaCambridge.com 13 The following flowchart shows how barcodes are used when a customer buys item the supermarket. Barcodes are used to find the prices and to carry out stock con Several stages are missing from the flowchart. These stages are shown in the item h below.

Insert the correct statements, using numbers only, to complete the flowchart.



14 An alarm, Y, sends a signal (Y = 1) when certain fault conditions in a chemical proce detected. The inputs are:

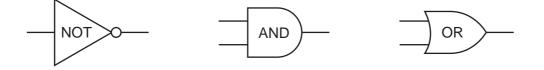
arm, Y, sends a sted. The inputs		18 certain fault conditions in a chemical	proce cambridge
Input	Binary value	Condition	.8
Λ	1	acidity > 5	- e
Α	0	acidity <= 5	
	v		
т	1	temperature >= 120°C	
т	1 0	temperature >= 120°C	
T S	0 1 0 1	temperature >= 120°C temperature < 120°C stirrer bar ON	

The alarm, Y, returns a value of 1 if:

(i) temperature >= 120°C AND stirrer bar is OFF either

(ii) acidity > 5 AND temperature < 120°C or

(a) Draw the logic circuit for the above system using these logic gates.



[5]

he truth tab	le for this alarm	19 system.	
Α	т	S	Y
0	0	0	
0	0	1	
0	1	0	
0	1	1	
1	0	0	
1	0	1	
1	1	0	
1	1	1	

[4]

15 A student gave the following three computer definitions.

(b) Complete the truth table for this alarm system.

Give the name of the term being described in each case.

(i) "a signal from a device sent to a computer causing the CPU to stop its current operation temporarily"

(ii) "an exchange of signals between two devices when communicating to ensure synchronisation"

..... (iii) "a temporary memory to store data waiting to be sent to a device"

[3]

	122
	20
16	20 The weather conditions in a town are being monitored over a year (365 days). The recorded <i>per day</i> are weather type and temperature (e.g. CLOUDY, 25). Write an algorithm, using pseudocode or flowchart only, which: • inputs the weather type and temperature for each day • outputs the number of days that were CLOUDY, RAINING, SUNNY or FOGGY
	Write an algorithm, using pseudocode or flowchart only, which:
	 inputs the weather type and temperature for each day outputs the number of days that were CLOUDY, RAINING, SUNNY or FOGGY outputs the highest recorded temperature for the year outputs the lowest recorded temperature for the year
	[6]
	[6]

Permission to reproduce items where third-party owned material protected by copyright is included has been sought and cleared where possible. Every reasonable effort has been made by the publisher (UCLES) to trace copyright holders, but if any items requiring clearance have unwittingly been included, the publisher will be pleased to make amends at the earliest possible opportunity.

University of Cambridge International Examinations is part of the Cambridge Assessment Group. Cambridge Assessment is the brand name of University of