



7010 COMPUTER STUDIES

www.papacambridge.com

7010/11

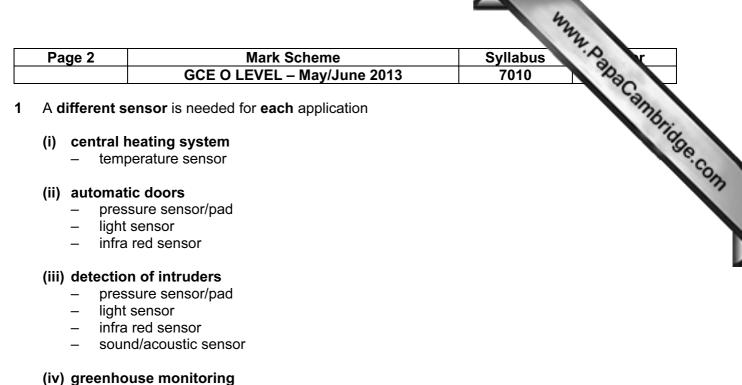
Paper 1, maximum raw mark 100

This mark scheme is published as an aid to teachers and candidates, to indicate the requirements of the examination. It shows the basis on which Examiners were instructed to award marks. It does not indicate the details of the discussions that took place at an Examiners' meeting before marking began, which would have considered the acceptability of alternative answers.

Mark schemes should be read in conjunction with the question paper and the Principal Examiner Report for Teachers.

Cambridge will not enter into discussions about these mark schemes.

Cambridge is publishing the mark schemes for the May/June 2013 series for most IGCSE, GCE Advanced Level and Advanced Subsidiary Level components and some Ordinary Level components.



- - temperature sensor moisture/humidity sensor
 - _
 - light sensor
 - pH sensor _
 - CO_2/O_2 (levels) sensor _

[4]

2 1 mark for name of loop structure + 1 mark for correct loop structure including initialisation + 1 mark for correct input inside loop:

for (... to ... next) loop

example: **for** x = 1 **to 10** input number next x

repeat (... until) loop

example: c = 0repeat input number c = c + 1

until c > 9 (or equivalent)

while (... endwhile/wend) loop

example: c = 0while c <> 10 do input number c = c + 1endwhile

Page 3	Mark Scheme		Syllabus 7. S r	
	GCE O LE	VEL – May/Ju	une 2013	7010
(a) 2 marks	s minus 1 for each en activity	ror. Yes	No	ambridge
chat ro	ooms		~	
Unative				

(3) (a) 2 marks minus 1 for each error.

activity	Yes	No
		✓
chat rooms		
		✓
cookies		
	~	
pharming		
	~	
virus		
		✓
VoIP		

[2]

(b) 1 mark per description

chat rooms

- place for online conversations
- use instant messaging _
- to allow communications in real time _
- _ users register and choose user name and password
- log onto enter chat room using user name and password
- list of people currently in room will be alerted as soon as new person enters room _

cookies

- small files sent to user's computer when visiting a website
- stores information about user which is accessed every time user visits that website _
- lets website know who you are/past visitor _

pharming

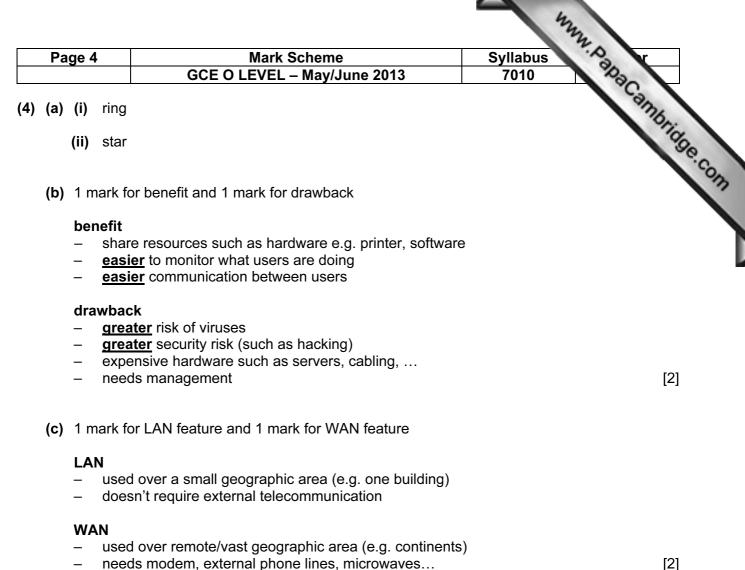
- malicious code installed on a user's computer/web server
- misdirecting the user(s) to a bogus/fake fraudulent website _
- can use domain name poisoning _

virus

- programs that replicate themselves _
- designed to disrupt computer system _
- delete/alter/corrupt files _

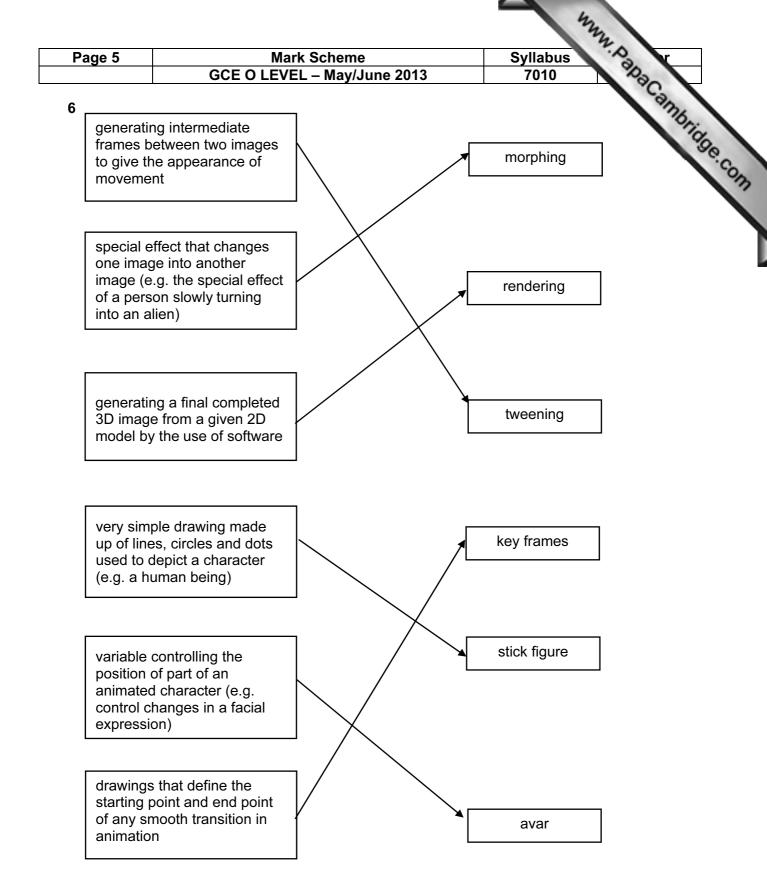
VolP

- Voice over Internet Protocol
- system that allows user to talk to another user using the Internet
- can use USB phone or head set (microphone and headphones) _
- requires fast broadband connection to work _
- can also combine with webcam and instant messaging

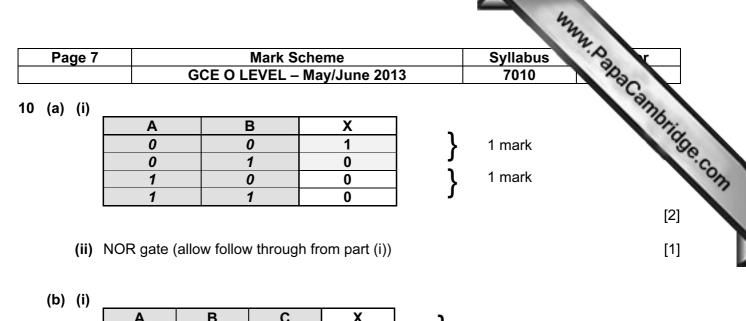


- needs modem, external phone lines, microwaves... _
- 5 1 mark for each correct device

application	hardware device
automatic stock control system in a supermarket	barcode <u>reader/scanner/</u> EFTPOS terminal
keeping track of the live stock on a large farm	barcode/RFID/microchip <u>reader</u>
input data into a computer using speech recognition	microphone



Pa	age 6	Mark Scheme	Syllabus r
	•	GCE O LEVEL – May/June 2013	7010 2020
1 n	nark for ea	ach correct term.	Syllabus 7010 Reference [1]
(i)	verificati	on	1990
(ii)	interrupt		[1]
(iii)) handsha	aking	[1]
(iv)) (printer)	buffer, RAM	[1]
(v)	checksu	m	[1]
) (a)	 road sup abili arro deta abili deta abili mini loca 	ee features from: d map and satellite views erimpose road map and satellite images ity to zoom in and zoom out bw keys to move N, S, E and W ailed directions to get from customer's home to the h ity to use street name, post code, zip code (etc.) in s s" to show exact location of house on the map/hotsp al amenities e.g. post office, school etc. le/conversion of miles to kilometres	searches
(b)) (i) virtu	ual reality	[1]
	(ii) Any 	three from: zoom in and out buttons to navigate between rooms/enter the tour arrow keys to rotate through 360° print out of rooms save houses visited as "favourites" choice of area within house to view	[3]
) (a)	– infe – rule – (exp	ee from: wledge base rence engine (s) base pert system) shell lanation system	[3]
(b)	– mul	from: /no type of questions tiple choice questions lanations/examples	[2]



A	D	J	^
0	0	0	0
0	0	1	1
0	1	0	0
0	1	1	1
1	0	0	0
1	0	1	1
1	1	0	0
1	1	1	1

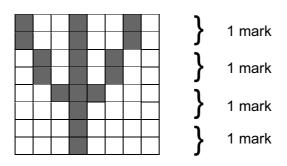
1 mark
1 mark
1 mark
1 mark
1 mark

(ii) input C only

11 (a)

row	value	
1	255	1 mark
2	192	
3	96	1 mark
4	48	
5	96	1 mark
6	192	J · maint
7	255	} 1 mark
8	0	J

(b) 128 64 32 16 8 4 2 1



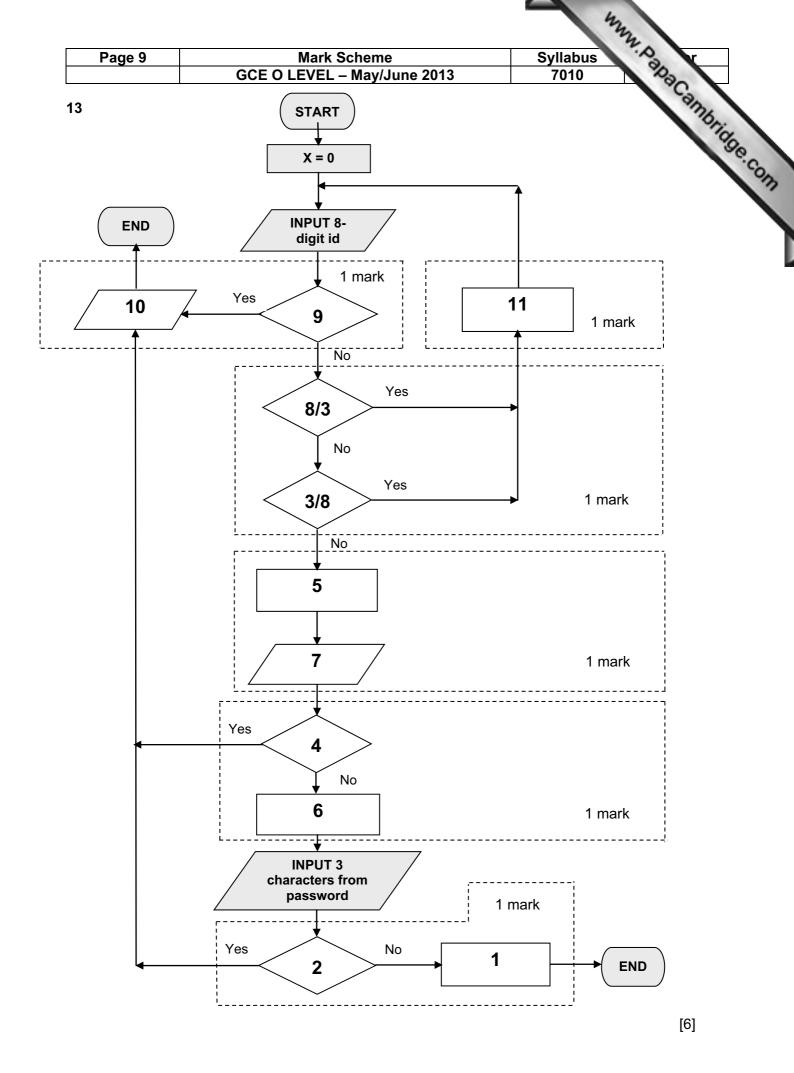
[4]

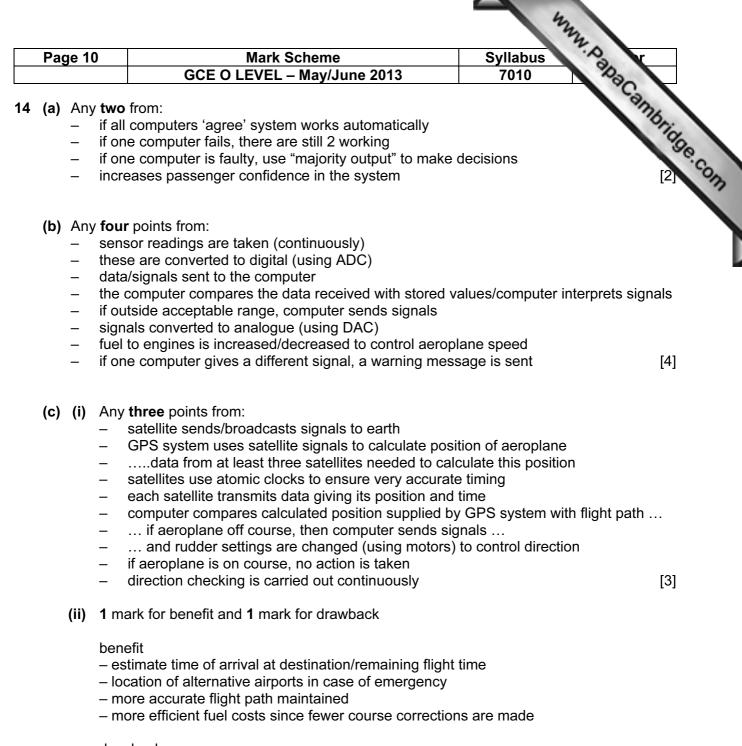
[4]

[4]

[1]

Page 8	Mark Scheme	Syllabus r
	GCE O LEVEL – May/June 2013	7010 230
2 (a) 7		2111
		Stide
(b) KO, OS,	SN	Syllabus 7010 Syllabus 7010 Syllabus Sy
(–1 mark	for each error)	[2]
,		
(c) (Share p	rice (\$) < 50.00) OR (Profits (billion \$) > 8.0)	
<	(1 mark) > < (1 mark) >	
(Profits ((billion \$) > 8.0) OR (Share price (\$) < 50.00))
<	(1 mark) > < (1 mark)	> [2]



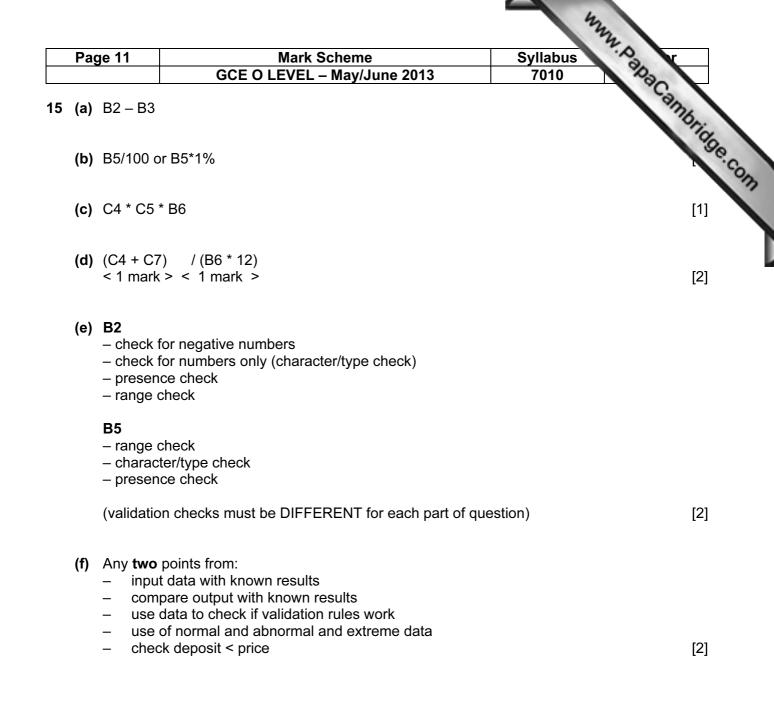


drawback

- if weather is bad, GPS and computer won't automatically "steer around the problem"

[2]

loss of satellite signal could lead to wrong direction/decision making



Page 12	Mark Scheme	Syllabus	
	GCE O LEVEL – May/June 2013	7010	Day 1
marking poi	nts:		ana Cambrida
 set total 	of barcodes entered correctly to zero (initialisation,	e.g. match = 0 below)	Oni
) numbers (correct loop structure)		1 3
	igits of the barcode (a, b, c, d and e) INSIDE a loop value using barcode formula given		1 ma 1 mark
	for finding remainder		2 marks
(e.g. sub	tract 10 from total (1 mark) using a loop (1 mark) ur	ntil total < 10)	
	ut how many correct barcodes were input		1 mark
 correct o 	utput (OUTSIDE loop – must have a loop to get ma	irk)	1 mark
example of s	suitable coding:		
match = 0			
1 mark			
for number =	1 to 100		1 mark
input a,	b, c, d, e		1 mark
total = (a	* 3) + (c * 3) + (b * 2) + (d * 2)		1 mark
repeat			
total	= total – 10		2 marks
until tota	al < 10		
if total =	e then match = match + 1		1 mark
next number			
print match			1 mark
			[5]