

UNIVERSITY OF CAMBRIDGE INTERNATIONAL EXAMINATIONS General Certificate of Education Ordinary Level

Origin Com

GEOGRAPHY 2217/22

Paper 2 May/June 2011

INSERT

2 hours 15 minutes

READ THESE INSTRUCTIONS FIRST

This Insert contains Figs 10 and 11, Photograph A and Table 2 for Question 7, and Fig. 13 and Table 3 for Question 8.

The Insert is **not** required by the Examiner.

The three investigation areas

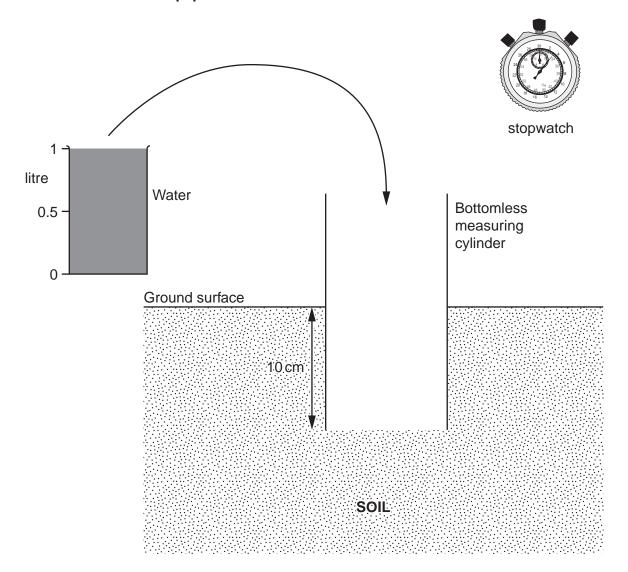
Area A was near a stream and had a road and a footpath leading to it so it was visited by more people than areas B and C. The area contained picnic tables, a car park and public toilets.

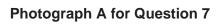
Area B had been deforested for a coffee plantation, but trees were later replanted in some of the area. The rest had been left without trees. A dirt road went through the area.

Area C was an area of natural rainforest which was more inaccessible than areas A and B because there was no path or road leading to it.

Fig. 11 for Question 7

Equipment used to measure infiltration time








Table 2 for Question 7

Results of investigation

Area A	Site 1	Site 2	Site 3	Site 4	Site 5	Average
Infiltration time (seconds)	36	40	58	50	44	45.6
Number of vegetation types	2	1	2	3	3	
Percentage of vegetation cover	36	20	8	38	19	24.2
Percentage of bare ground	64	80	92	62	81	75.8
Area B	Site 1	Site 2	Site 3	Site 4	Site 5	
Infiltration time (seconds)	25	35	21	48	52	
Number of vegetation types	4	2	3	1	1	
Percentage of vegetation cover	65	48	70	28	12	44.6
Percentage of bare ground	35	52	30	72	88	55.4
Area C	Site 1	Site 2	Site 3	Site 4	Site 5	
Infiltration time (seconds)	20	30	25	20	28	24.6
Number of vegetation types	4	3	5	3	3	
Percentage of vegetation cover	72	68	80	57	65	68.4
Percentage of hare ground	28	32	20	43	35	31.6

3

www. Daba Cambridge. com

Fig. 13 for Question 8

Sphere of Influence questionnaire

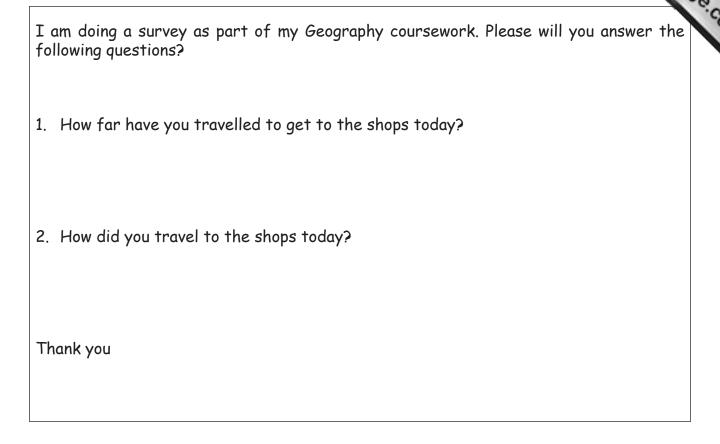


Table 3 for Question 8

Results of Question 1 in Questionnaire How far have you travelled to get to the shops today?

ЗВD

11 12 13 14 15 16 17 18 19 20 21 22 23 24 25 26 27 28 29 30 distance (km)	363/30 = 12.1		
30	7		
29	~		
28	0		
27	_		
26	0		
25	0		
24	0 2 0 0 0 0		
23	0		
22	0		
21	7		
20	0		
19			
18	0		
17	~		
16	~		
15	2		
4	_		
13	0		
12	~		
1	_		
10	0		
6	_		
80	4		
7	_		
9	8		
5 6	_		
4	7		
က	~		
7	_		
	7		
0.5	0		
9.7	် စ်		
Distance travelled 0.5 (km)	Number of shoppers		

econdary Shopping Centre

Average 29 30 distance (km)	82/30 = 2.7	
30	0	
29	0	
25 26 27 28	0	
27	0	
26	0	
25	0	
24	0	
23	0	
22	0	
21	0	
10 11 12 13 14 15 16 17 18 19 20 21 22 23 24	0 0 0 0 0 0 0 0 0 0 0 0 0 0 0 0 0 0 0 0	
19	0	
8	0	
17	0	
16	0	
15	0	
4	0	
13	0	
12	0	
7	0	
10	_	
6	0	
- ∞	0	
~	~	
9	~	
2	~	
4	7	
ю 8		
7	10	
~	8 10 6	
0.5	0	
	_ ့	
Distance travelled (km)	Number of shoppers	

leighbourhood (Suburban) Shopping Centre

10 11 12 13 14 15 16 17 18 19 20 21 22 23 24 25 26 27 28 29 30 distance (km)	
30	0
29	0
28	0
27	0
26	0
25	0
24	0
23	0
22	0
21	0
20	0 0 0 0 0 0 0 0 0 0 0 0 0 0 0 0 0 0 0 0
19	0
18	0
17	0
16	0
15	0
41	0
13	0
12	0
	0
10	0
o	0
00	0
	0
9	0
2	_
4	2
က	7
7	4
_	4 17 4 2
0.5	
Distance travelled (km)	Number of shoppers

	abacam	1
Average distance (km)	apa Cann	ride
30	0	
29	0	
28	0	
27	0 0 0 0	
26	0	
25	0	
24	0	
23	0	
22	0	
21	0	
20	0	
19		
8	0	
15 16 17 18	0	
16	0	
15	0	

BLANK PAGE

www.PapaCambridge.com

7 BLANK PAGE www.PapaCambridge.com

8

BLANK PAGE

www.PapaCambridge.com

Permission to reproduce items where third-party owned material protected by copyright is included has been sought and cleared where possible. Every reasonable effort has been made by the publisher (UCLES) to trace copyright holders, but if any items requiring clearance have unwittingly been included, the publisher will be pleased to make amends at the earliest possible opportunity.