

# UNIVERSITY OF CAMBRIDGE INTERNATIONAL EXAMINATIONS General Certificate of Education Ordinary Level

Origin Com

#### **HUMAN AND SOCIAL BIOLOGY**

5096/02

Paper 2

May/June 2007

2 hours

Additional Materials:

Answer Booklet/Paper.

#### READ THESE INSTRUCTIONS FIRST

If you have been given an Answer Booklet, follow the instructions on the front cover of the Booklet.

Write your Centre number, candidate number and name on all the work you hand in.

Write in dark blue or black pen on both sides of the paper.

Do not use staples, paper clips, highlighters, glue or correction fluid.

#### Section A

Answer all questions.

Write your answers in the spaces provided on the question paper.

You are advised to spend no longer than 1 hour on Section A.

#### **Section B**

Answer all the questions, including questions 8, 9 and 10 Either or 10 Or.

Write your answers to questions 8, 9 and 10 on the separate answer paper provided.

Write an E (for Either) or an O (for Or) next to the number 10 in the grid below to indicate which question you have answered.

At the end of the examination fasten all your work securely together.

The number of marks is given in brackets [ ] at the end of each question or part question.

For Examiner's Use			
	1		
2	2		
	3		
4	1		
į	5		
(	6		
7	7		
Section A sub-total			
8			
9			
10			
То	tal		

This document consists of 14 printed pages and 2 blank pages.



## **Section A**

Answer **all** the questions.

Write your answers in the spaces provided.

1 Fig. 1.1 shows the thorax from the side during expiration and inspiration.

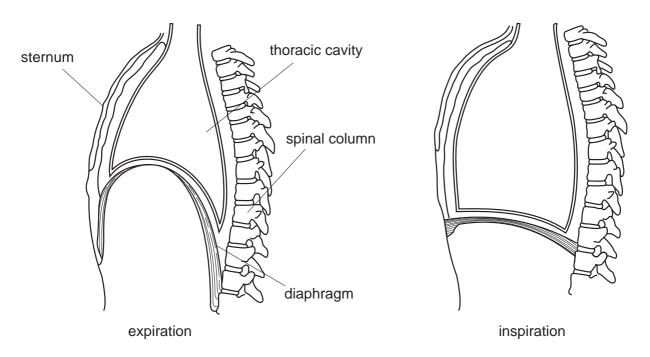


Fig. 1.1

(a)	Using Fig. 1.1, state the changes that occur to the sternum and the diaphragm during inspiration.
	sternum
	diaphragm[2]
(b)	State the effect of the changes you described in <b>(a)</b> on the volume and pressure of the thoracic cavity.
	volume
	pressure[2]

Using Fig. 1.2, state two ways in which the lining of the bronchus of the smoker differs

1. .....

2. ......[2]

from that of the non-smoker.

For Examiner's Use

(e) Fig. 1.3 shows a simple apparatus to collect the products of cigarette smoke.

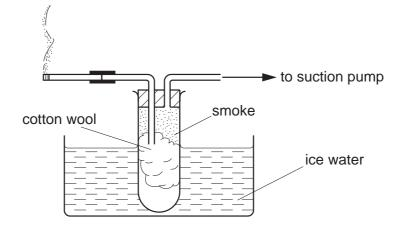


Fig. 1.3

(g) Breathing can be regulated to some extent. For example, people regulate their by during activities such as diving, playing a wind instrument, singing and blowing balloon.

www.PapaCambridge.com If one takes a deep breath, it is possible to hold that breath for about 45 seconds. However, if one breathes in and out deeply several times and then inhales fully, it is possible to hold that breath for much longer.

Explain why this is so.	
	[3]

[Total: 20]

2 Fig. 2.1 shows the mechanisms by which the body controls the water content of the blood concentration → rise detected → gland Y secretes → more water absorbed more hormone at X from urine rises normal blood normal blood concentration concentration blood concentration → fall detected → gland Y secretes → less water absorbed less hormone falls at X from urine Fig. 2.1 (a) Name X and Y and the hormone released from Y. X = ..... Y = ..... hormone = ......[3] **(b)** Predict the probable effects on the **volume** of urine produced if a person sweats heavily, ..... **(I)** drinks a litre of water, .....

has excessive diarrhoea. .....[3]

(iii)

[Total: 6]

www.PapaCambridge.com Before birth, the baby's temperature is maintained by the amniotic fluid. If babies a 3 prematurely, they are small, have thin skin with prominent blood vessels, little fat under skin and a poorly developed shivering response. In cold climates, it is necessary to keep to premature baby warm in an incubator.

(a)	•	ibator.
	(i)	smaller size
		[2]
	(ii)	thin skin
		[2]
	(iii)	little fat under the skin
		[1]
	(iv)	poorly developed shivering response
		[1]
(b)		addition, the baby may be wrapped in aluminium foil and the air-flow through the abator may be moistened. Suggest how each of these will help to keep the baby m.
	(i)	aluminium foil
	(ii)	moistening the air-flow
		[2]
		[Total: 8]

Four bottles of a clear broth were boiled, cooled and then treated as shown in Fig. 4

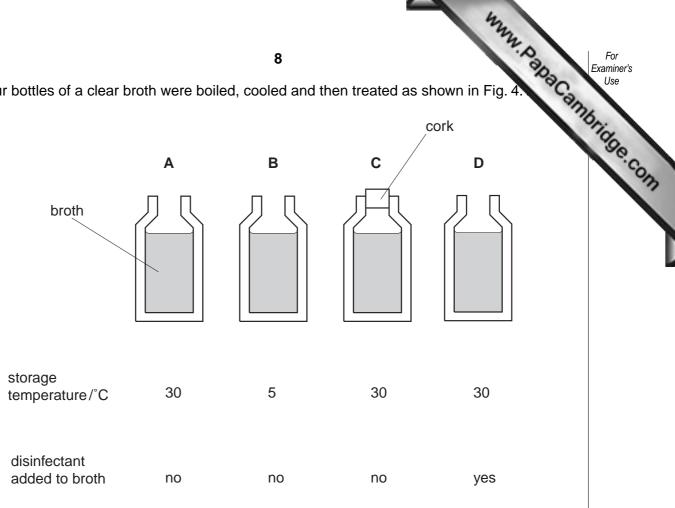


Fig. 4.1

After 24 hours the results were as shown in Table 4.1 below.

Table 4.1

bottle	appearance		
Α	cloudy		
<b>B</b> a little cloudy			
С	clear		
D	clear		

Using the results in Table 4.1, explain the differences between the following bottles.

(i)	A and C	
		[2]
(ii)	A and D	
		[2]
		[Total: 4]

[Total: 8]

**5** Fig. 5.1 shows the life cycle of the mosquito.

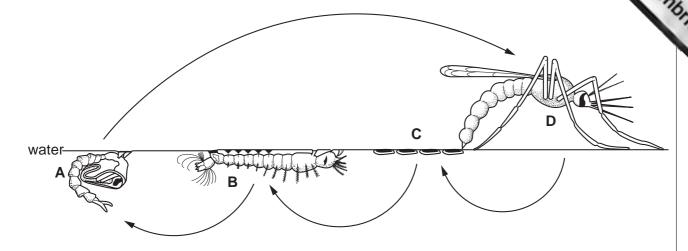


Fig. 5.1

(a)	Nar	me A and B in Fig. 5.1.	
	<b>A</b> =		
	B =		[2]
(b)	Stat	te two chemical methods of controlling <b>both A</b> and <b>B</b> .	
	1		
	2		[2]
(c)	(i)	Name a biological method to control <b>both A</b> and <b>B</b> .	
	(ii)	Name a different biological method that controls <b>B only</b> .	
			[2]
(d)	Stat	te two advantages of biological methods over chemical methods of control.	
	1		
	2		[2]

**6** Fig. 6.1 shows a horizontal section through the eye.

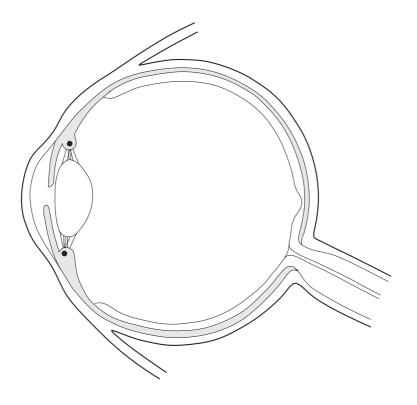


Fig. 6.1

Using label-lines and the letters  ${\bf J},\,{\bf K},\,{\bf L},\,{\bf M}$  and  ${\bf N}$  on Fig. 6.1, show the position of each of the following

**J** a part of the retina containing only cones,

**K** a part of the retina which best responds to low light intensities,

L a part of the retina with no light-sensitive cells,

**M** a muscular region which contracts to focus on near objects,

N a muscular region which contracts in bright light.

[5]

[Total: 5]

Use the key below to identify organisms P, Q, R and S. 7 Select your answers from the list provided:

				24	
		11		A. Day	For Examiner's
		key below to identify organisms <b>P</b> , <b>Q</b> , <b>R</b> and <b>S</b> . our answers from the list provided:		18	For Examiner's Use
Bad	teria	, Fungi, insects, Protozoa, viruses.			Tale
1	(a) (b)	non-cellular, reproducing only in living cells cellular	go to 2	= P	COM
2	(a) (b)	composed of hyphae not composed of hyphae	go to 3	= Q	
3	(a) (b)	cells with no nucleus cells with a nucleus	go to 4	= R	_
4	(a) (b)	single-celled, reproducing by fission multi-cellular, reproducing sexually		= S = insects	
		P =			
		Q =			
		R =			
		<b>S</b> =			[4]

[Total: 4]

#### **Section B**

Answer all the questions, including questions 8, 9 and 10 Either or 10 Or.

Write your answers on the separate answer paper provided.

- www.PapaCambridge.com (a) Distinguish between the terms signs and symptoms of a disease, giving an example of each 8 for cholera.
  - **(b)** What is the causative organism of cholera?

[1]

- (c) Explain why after a natural disaster, such as an earthquake or flood, an outbreak of cholera may occur.
- (d) Vaccines are available for many diseases.

Explain

- (i) what is meant by the term vaccine,
- (ii) how vaccines provide protection against infectious diseases.

[6]

9 (a) Define the term *enzyme* and describe the main features that all enzymes have in common.

[7]

(b) Given a solution of starch and a solution of saliva, describe how you would show that it is an **enzyme** in the saliva that converts the starch to sugar. [8] Question 10 is in the form of an Either/Or question. Only answer question 10 Either or q

### 10 Either

Fig. 10.1 shows the structures involved in the knee-jerk reflex.

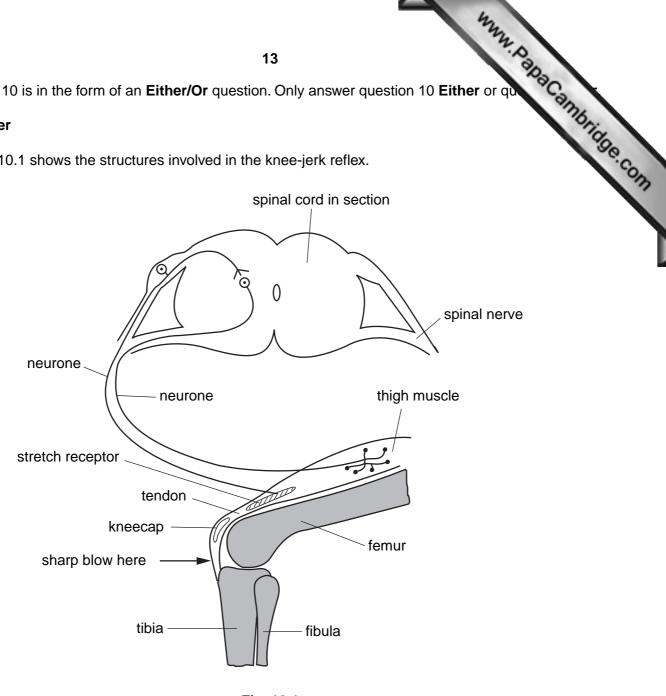


Fig. 10.1

- (a) Using Fig. 10.1 to help you, describe the steps by which a blow on the tendon is converted to a movement of the lower leg. [8]
- (b) Both bone and muscle are tissues. State how the structure of bone differs from the structure of muscle. [5]
- (c) Write an equation for the process that supplies the muscle cells with energy. [2]

### 10 Or

Fig. 10.2 shows a river flowing from A to B past agricultural land, a power station and a to

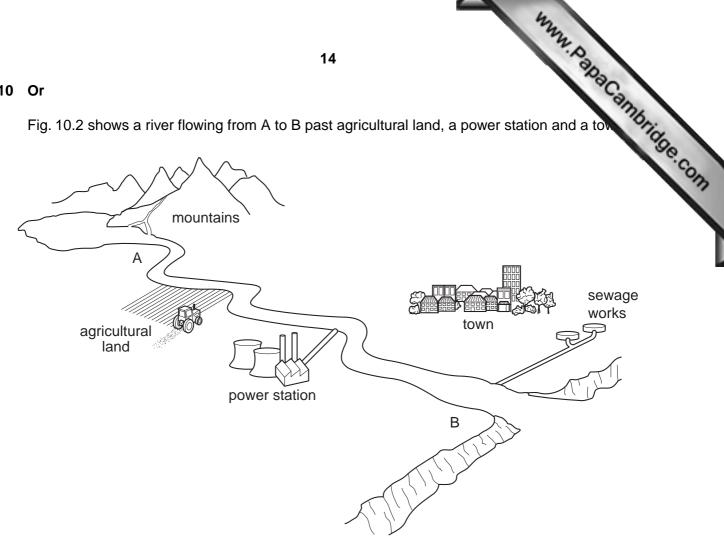


Fig. 10.2

- (a) State four pollutants that may enter the river as it flows from A to B, and for each pollutant you name describe its effect on the river. [8]
- (b) River water contains bacteria. Explain how filtration and chlorination make river water safe to drink.
- (c) Write an equation for the biological process that increases oxygen concentration in a river. [2]

15

**BLANK PAGE** 

www.PapaCambridge.com

16

### **BLANK PAGE**

www.PapaCambridge.com

Permission to reproduce items where third-party owned material protected by copyright is included has been sought and cleared where possible. Every reasonable effort has been made by the publisher (UCLES) to trace copyright holders, but if any items requiring clearance have unwittingly been included, the publisher will be pleased to make amends at the earliest possible opportunity.