Centre Number	Candidate Number	Name	1. D 200	
		E INTERNATIONAL E		mbrid
PHYSICS			5054/04	30
Paper 4 Alter	native to Practical			
			May/June 2005	
	wer on the Question Pap aterials are required.	er.	1 hour	
rite in dark blue or blac ou may use a soft pend	er, candidate number an	d name on all the work you vided on the Question Pap		
nswer <b>all</b> questions. the end of the examin	er clips, highlighters, glue ation, fasten all your wor given in brackets [ ] at th	e or correction fluid.	part question.	
nswer <b>all</b> questions. t the end of the examin he number of marks is you have been given a	label, look at the	e or correction fluid. rk securely together.	For Examiner's U	Se
nswer <b>all</b> questions. t the end of the examin	label, look at the incorrect or ur correct details	e or correction fluid. rk securely together.	For Examiner's U	Se

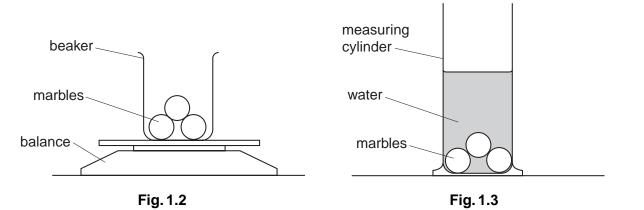
www.papaCambridge.com A student finds a bag of glass marbles and decides to find out the type of glass from 1 they are made. The densities of four different types of glass are shown in Fig. 1.1.

type of glass	density/(g/cm <sup>3</sup> )
zinc crown	2.49
light barium crown	2.87
medium barium crown	3.12
dense barium crown	3.56

2

## Fig. 1.1

The student chooses six marbles from the bag. The marbles are added one at a time to a beaker on a balance, as shown in Fig. 1.2. The readings are recorded each time in a table.




One at a time and in the same order, the marbles are added to a  $100\,\mathrm{cm^3}$  measuring cylinder containing 40 cm<sup>3</sup> of water, as shown in Fig. 1.3. The new volume is recorded each time.

The readings are shown in Fig. 1.4.

number of marbles in the beaker	reading of balance / g	reading of measuring cylinder/cm <sup>3</sup>	total mass of marbles in the beaker/g	total volume of marbles in the measuring cylinder/cm <sup>3</sup>
0	17.60	40.0	0	0
1	23.27	42.0		
2	29.31	45.0		
3	34.50	47.0		
4	39.54	49.0		
5	45.12	51.0		
6	51.13	53.5		

- (a) Complete Fig. 1.4 to show the values for the total mass of the marbles in the and the total volume of the marbles in the measuring cylinder.
- (b) On the grid below, plot a graph of the total mass of the marbles on the y-axis against the total volume of the marbles on the x-axis.



(c) Given that

density =  $\frac{\text{mass}}{\text{volume}}$ ,

use the graph to determine the density of the glass. Show clearly how you obtain your answer.

(d) Use Fig. 1.1 to identify the type of glass used to make the marbles.

......[1]

**Question 1 continues on page 4** 

3

- 4
   For Examiner's Use

   (e) The student had planned the experiment carefully.
   (i) Suggest a reason for measuring the mass of the marbles before measuring volume of the marbles.
   [1]

   (ii) Suggest a reason for choosing a 100 cm<sup>3</sup> measuring cylinder.
   [1]

   (iii) Suggest a reason for choosing a 100 cm<sup>3</sup> measuring cylinder.
   [1]
- (f) The masses are measured more precisely than the volumes.

The volume V of a sphere is given by

## $V = \frac{4}{3}\pi r^3,$

where *r* is the radius of the sphere.

Suggest an accurate method of obtaining the volume of a marble using this equation. Name the measuring instrument used, the physical quantity measured and how the volume is obtained from the measurement.

measuring instrument used
physical quantity measured
how the volume is obtained
[3]

www.papaCambridge.com 2 A student sets up a circuit to investigate how the resistance of a lamp varies w current in it. The circuit is set up as shown in Fig. 2.1. The ammeter and voltmeter are positioned correctly.

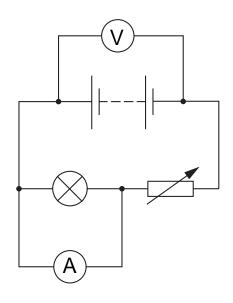


Fig. 2.1

- (a) In the space above, redraw Fig. 2.1 with the ammeter and voltmeter positioned correctly. [2]
- (b) In the table below, write the column headings for the readings and for the calculated values of resistance. [2]

(c) The student draws a graph of resistance against current. State and explain whether you would expect the line of this graph to pass through the origin.

......[1]

In an experiment to calculate the specific heat capacity of lead, a long cardboard 3 used with about 100 g of small pieces of lead. The lead is placed inside the tube and ends are closed with bungs. The tube is turned upside down many times, allowing the lear to fall to the bottom each time, as shown in Fig. 3.1.

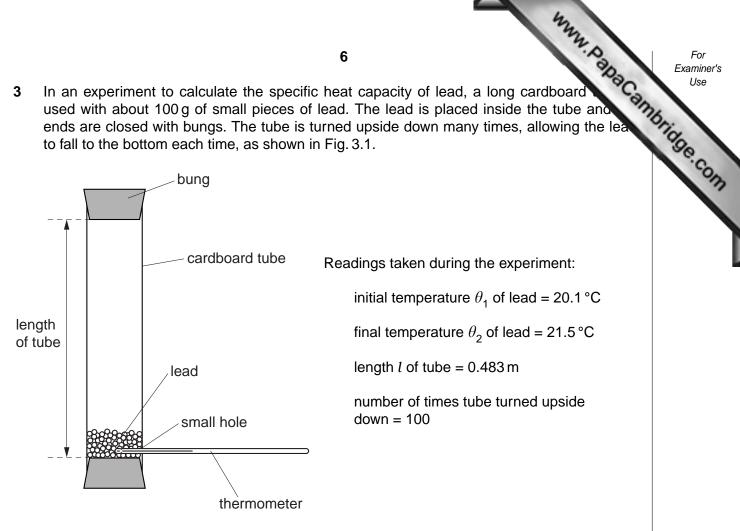


Fig. 3.1

Theory suggests that the potential energy lost by the lead when it falls is equal to the thermal energy gained by the lead when it stops at the bottom of the tube.

(a) Give a reason for turning the tube upside down a large number of times.

	[1]
(b)	Explain why the thermometer is removed before the tube is turned upside down.
	[1]
(c)	It is suggested that the experiment can be improved by using a longer tube.
	Give one advantage and one disadvantage of using a longer tube.
	advantage
	disadvantage

- 7
- (d) Theory suggests that the specific heat capacity c in J/(kg °C) is given by

 $c = \frac{1000 \, l}{\theta_2 - \theta_1} \; .$ 

www.papacambridge.com (i) Use the results of the experiment to calculate the specific heat capacity of lead.

..... ......[1] (ii) The value obtained in this experiment for the specific heat capacity of lead is higher than the correct value. Suggest one reason for this.

..... 

Copyright Acknowledgements:

Question 1 (Fig. 1.1) George William C Kaye, T H Laby; Tables of Physical and Chemical Constants; Longman; 1973 © Chance-Pilkington Optical Glass Catalogue.

Permission to reproduce items where third-party owned material protected by copyright is included has been sought and cleared where possible. Every reasonable effort has been made by the publisher (UCLES) to trace copyright holders, but if any items requiring clearance have unwittingly been included, the publisher will be pleased to make amends at the earliest possible opportunity.

University of Cambridge International Examinations is part of the University of Cambridge Local Examinations Syndicate (UCLES), which is itself a department of the University of Cambridge.

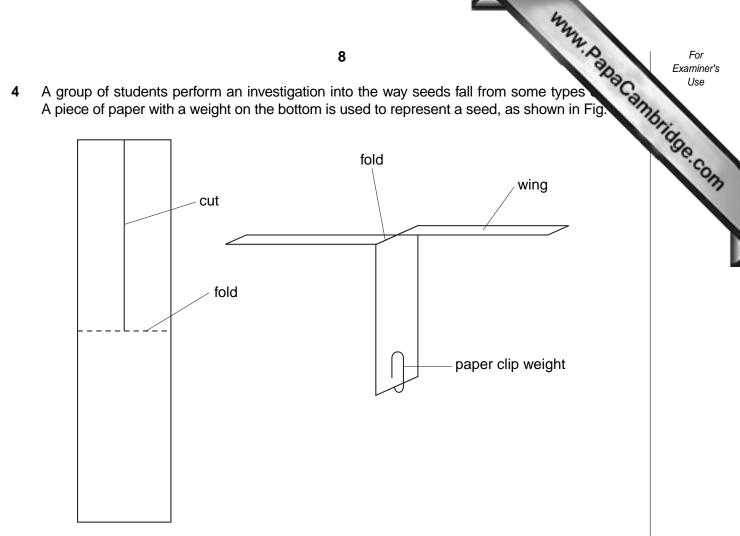


Fig. 4.1

When released from a height, the paper spins and falls slowly to the ground.

A student suggests varying the length of the wings to see the effect this has on the time taken to fall to the ground.

(a) Suggest two other variables that could affect the time of the fall.

	1
	2
(b)	Suggest how changing the length of the wings affects the time taken for the paper to fall to the ground.
	[1]
(c)	Suggest one way in which the measurement of the time taken can be made as accurate as possible.
	[1]