# UNIVERSITY OF CAMBRIDGE INTERNATIONAL EXAMINATIONS General Certificate of Education Ordinary Level

www.PapaCambridge.com 5054/03 **PHYSICS** 

Paper 3 Practical Test

May/June 2006

2 hours

Additional Materials: As listed in the Confidential Instructions

### **READ THESE INSTRUCTIONS FIRST**

If you have been given an Answer Booklet, follow the instructions on the front cover of the Booklet. Write your Centre number, candidate number and name on all the work you hand in. Write in dark blue or black pen.

Do not use staples, paper clips, highlighters, glue or correction fluid.

### Answer all questions.

For each of the questions in Section A, you will be allowed to work with the apparatus for a maximum of 20 minutes. For the question in Section B, you will be allowed to work with the apparatus for a maximum

You are expected to record all your observations as soon as these observations are made.

An account of the method of carrying out the experiments is **not** required.

At the end of the examination, hand in only the Answer Booklet.

The number of marks is given in brackets [ ] at the end of each question or part question.

**BLANK PAGE** 

www.PapaCambridge.com

### Section A

Answer all questions in this section.

www.PapaCambridge.com 1 In this experiment you will measure the ratio of the volume of 20 spheres to the total volume the spheres take up when placed in a beaker.

You have been provided with a 100 cm<sup>3</sup> glass beaker labelled A containing 20 glass spheres, a beaker labelled B containing water, a measuring cylinder, two metre rules and two set squares.

- (i) Place the two metre rules on the bench so that the rules are parallel with a small space (a) between them. Place the 20 glass spheres in this space so that the spheres are touching. The arrangement is shown in Fig. 1.1.
  - (ii) Measure and record, on page 3 of your Answer Booklet, the total length L of the line of spheres.
  - (iii) Use your answer to (ii) to determine the average diameter D of a sphere.

[1]

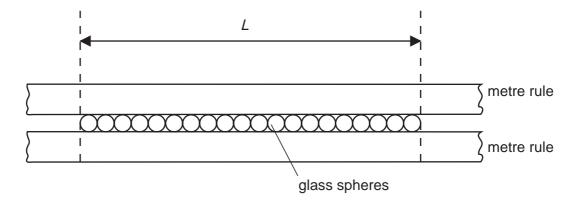


Fig. 1.1

- **(b)** Explain how you made sure that L was determined as precisely as possible. [1]
- (c) (i) Carefully place the 20 spheres back into beaker A. Pour water from beaker B onto the spheres until the water just covers all of the spheres.
  - (ii) Use the measuring cylinder to determine the volume *V* of water in beaker A.

[1]

(d) Calculate the total volume  $V_{\rm s}$  of the 20 spheres using the expression

$$V_{\rm S} = \frac{10 \,\pi \, D^3}{3} \quad . \tag{1}$$

(e) Calculate the ratio 
$$\frac{V_{\rm S}}{V_{\rm S}+V}$$
 . [1]

2 In this experiment you will calculate a ratio involving the time for one complete of mass-spring system and the extension of the spring.

www.papaCambridge.com You have been provided with a spring, a mass, a metre rule, a set square, a stopwatch a stand with two clamps and two bosses.

(a) (i) Set up the apparatus as shown in Fig. 2.1.

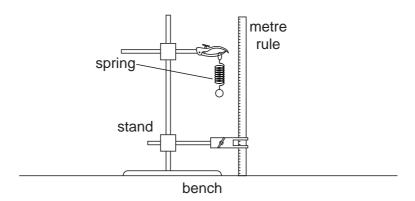


Fig. 2.1

- (ii) Determine the extension x of the spring when the mass is suspended from the spring. Show carefully, on page 4 of your Answer Booklet, all the measurements that you took to determine the extension. [1]
- (b) Explain, with the aid of a diagram, how you made sure that the metre rule was vertical when the extension was determined. [1]
- (c) Remove the metre rule. Carefully pull the mass down a small distance and release it.
  - (i) Measure the time for 20 complete oscillations of the mass. One complete oscillation is shown in Fig. 2.2.

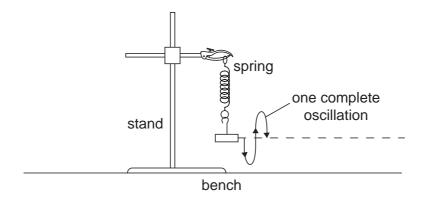


Fig. 2.2

- (ii) State one precaution that you took to make your answer to (i) as precise as possible.
- (iii) Calculate the time *T* for one complete oscillation.

[2]

(d) Calculate 
$$\frac{T^2}{x}$$

[1]

3 In this experiment you will investigate a parallel circuit.

You have been provided with a d.c. power supply, an ammeter, a switch and two resiston Supervisor has made some connections and has labelled some of the leads.

- www.PapaCambridge.com (a) On page 5 of your Answer Booklet, draw a circuit diagram of the arrangement that has been set up by the Supervisor.
- (b) Connect lead A to the negative terminal of the power supply. Close the switch. Measure the current  $I_1$  in the resistor  $R_1$ . Open the switch. [1]
- (c) Disconnect lead A from the power supply and connect lead B to the negative terminal of the power supply. Close the switch. Measure the current  $I_2$  in the resistor  $R_2$ . Open the switch. [1]
- (d) Connect both lead A and lead B to the negative terminal of the power supply. Close the switch. Measure the total current  $I_T$  in the circuit. Open the switch. [1]
- [1] (e) The resistance of  $R_1$  is  $10 \Omega$ . Estimate the resistance of  $R_2$ .

www.papaCambridge.com In this experiment you will investigate the heating of some water in a beaker by means

You have been provided with a beaker, a thermometer, a quantity of water at room temperature, a candle, a means of lighting the candle, a plastic stirrer, a stopwatch and a stand with two bosses and one clamp. You have access to a top-pan balance. The thermometer is held in a second clamp and should stay in the clamp throughout the experiment.

- (i) Measure and record, on page 6 of your Answer Booklet, the mass  $m_{\rm B}$  in grams of the (a) empty beaker.
  - (ii) Hold the thermometer vertically in the beaker without touching the sides or base of the beaker. Pour sufficient water into the beaker to just cover the bulb of the thermometer.
  - (iii) Determine the mass  $m_{\text{tot}}$  in grams of the water in the beaker.

[2]

(b) (i) Light the candle.

4

candle flame.

(ii) Set up the apparatus as shown in Fig. 4.1 with the candle away from the beaker.

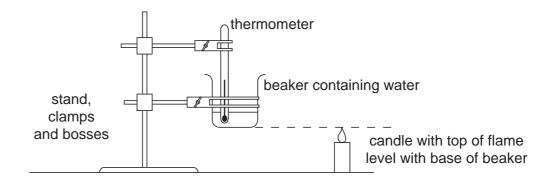


Fig. 4.1

(iii) Record the temperature  $\theta_R$  of the water in the beaker.

[1]

- (c) Carefully place the lit candle under the base of the beaker and start the stopwatch. Record, in the table on page 6 of your Answer Booklet, the time t and the temperature  $\theta$  of the water at regular intervals for a period of 300 seconds. [4]
- (d) Using the grid on page 7 of your Answer Booklet, plot a graph of  $\theta$ /°C on the y-axis against t/s on the x-axis. [4]
- (e) Using your graph, determine the rate of rise of temperature with time at  $t = 150 \, \text{s}$ . Give the unit of your answer. [2]

power =  $(m_W c_W + m_B c_B) \times (\text{rate of rise of temperature})$ 

where  $c_{\rm W}$  = 4.2 J/(g °C) and  $c_{\rm B}$  = 0.67 J/(g °C).

Calculate the power of the candle flame. Give the unit of your answer.

www.PapaCambridge.com

8

## **BLANK PAGE**

www.PapaCambridge.com

Permission to reproduce items where third-party owned material protected by copyright is included has been sought and cleared where possible. Every reasonable effort has been made by the publisher (UCLES) to trace copyright holders, but if any items requiring clearance have unwittingly been included, the publisher will be pleased to make amends at the earliest possible opportunity.